

credit card transaction report

Week_Start_Date

All

Revenue

55M

count

656K

Total Intrest

8M

Amount

45M

F

5.88K

M

4.23K

Q4

Q3

Q2

Q1

Silver

Blue

Gold

Platinum

med

low

high

Sum of Revenue Card_Category Sum of Total_Trans_Amt Sum of Interest_Earned

46139398 Blue 36957875 6495888

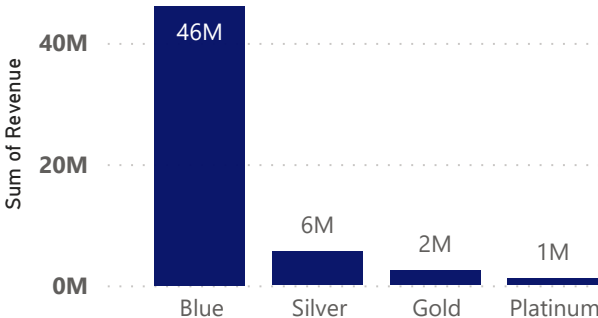
5586332 Silver 4586746 812081

2454072 Gold 2024078 373784

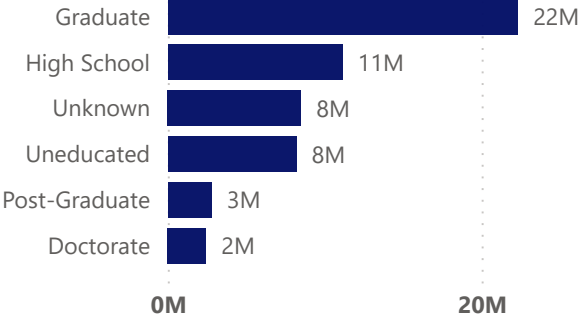
1135608 Platinum 953314 161629

55315410 44522013 7843382

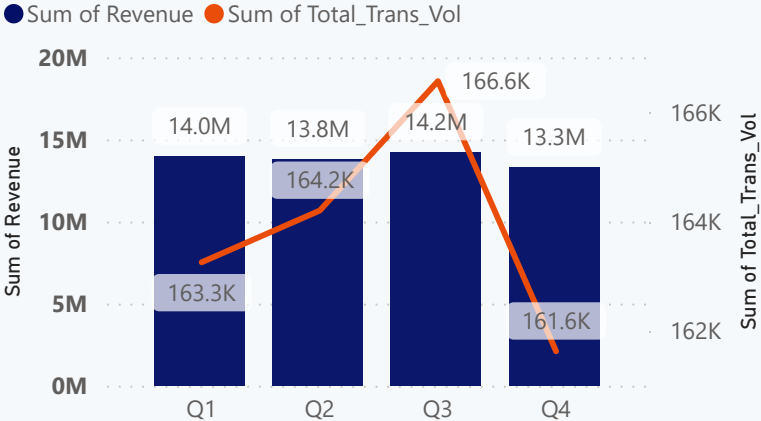
Sum of Revenue by Card_Category



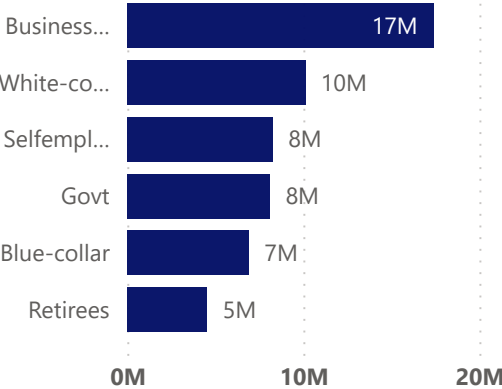
Sum of Revenue by Education_Level



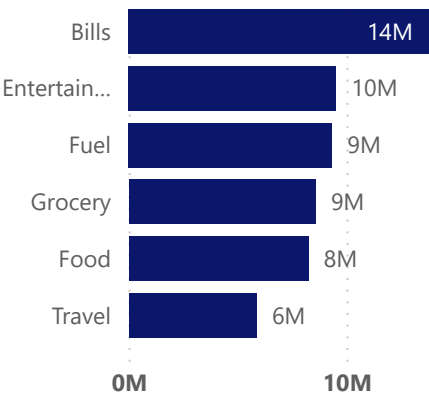
Sum of Revenue and Sum of Total_Trans_Vol by Qtr



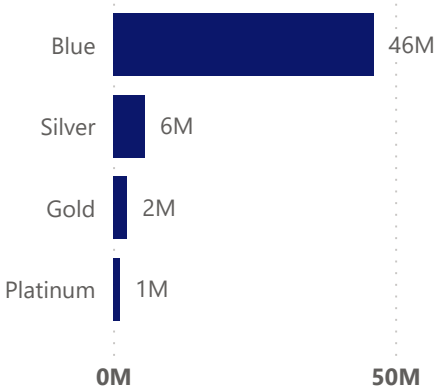
Sum of Revenue by Customer_Job



Revenue by Exp Type



Revenue by Exp Type



Quick measure

credit card Customer report

Week_Start_Date

All

Revenue

55M

CSS

32K

Total Intrest

8M

Income

576M



Silver

Blue

Gold

Platinum

Q4

Q3

Q2

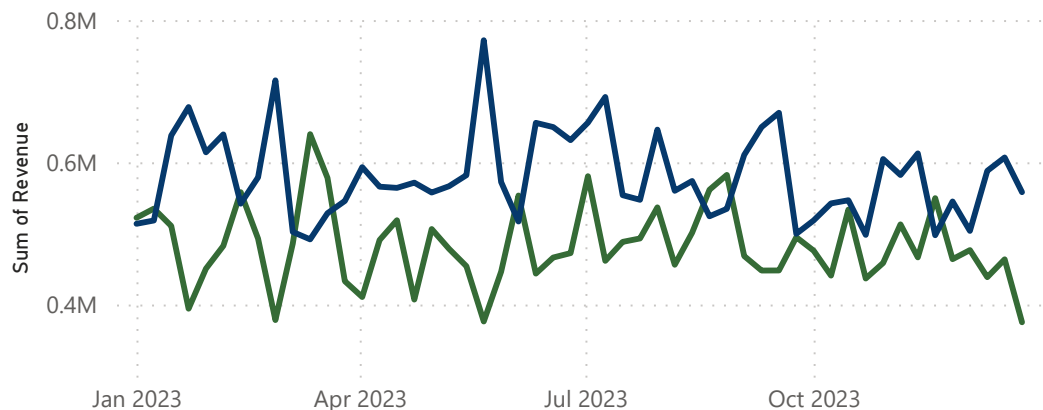
Q1

Swipe

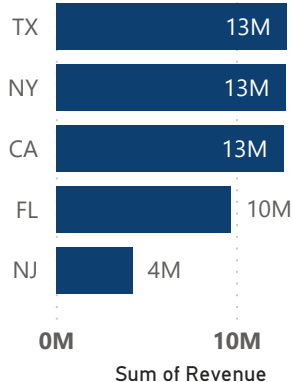
Online

Chip

Revenue by week



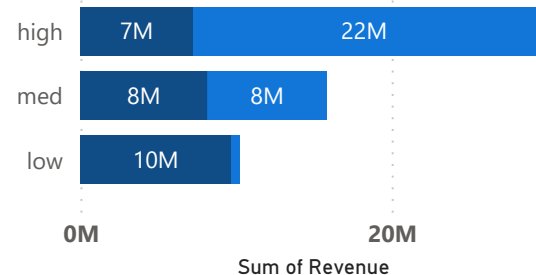
Top 5 State



Customer_Job	Sum of Revenue	Sum of Interest_Earned	Sum of Income
Retirees	4535184	630359	48675030
Blue-collar	6904279	952801	72262158
Selfemployeed	8261758	1119742	75313288
Govt	8111701	1160016	88773989
White-collar	10114656	1441074	103930055
Total	55315410	7843382	575914439

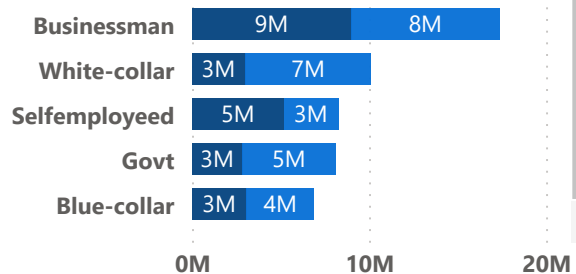
Revenue by income Group

Gender ● F ● M

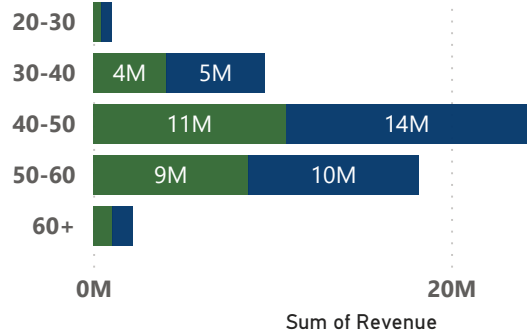


Revenue by Job type

Gender ● F ● M



Revenue by AgeGroup



Revenue by Education

Gender ● F ● M

