

<RADISSON HOSPITALY ANALYSIS>

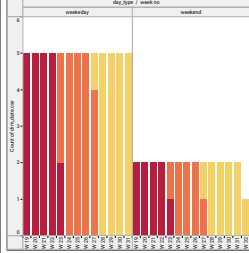
Total Revenue for the Hotels

\$1,708.77M

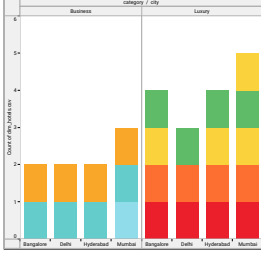
Total Successful Bookings

134.59K

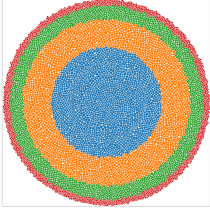
Revenue split by city



Occupancy split by city



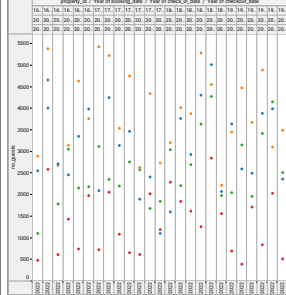
Revenue by room class



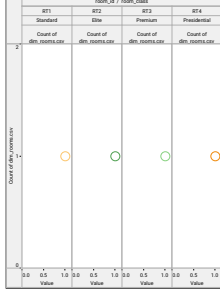
Occupancy in %

Month	Weekday	Weekend
Jul 22	80%	85%
Jun 22	80%	85%
May 22	80%	85%

Booking % by platform



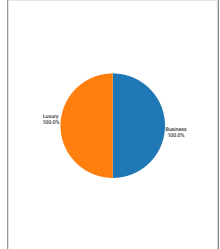
Occupancy by day type



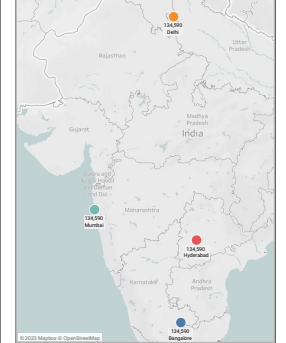
Property by key metrics

Property Name	Property ID	Revenue	Occupancy	Room Class
Radiisson Bay	15502	1,708,770	80%	Standard
Radiisson Blu	15501	1,708,770	80%	Standard
Radiisson City	15503	1,708,770	80%	Standard
Radiisson Executive	15504	1,708,770	80%	Standard
Radiisson Grand	15505	1,708,770	80%	Standard
Radiisson Palace	15506	1,708,770	80%	Standard
Radiisson Signature	15507	1,708,770	80%	Standard

Revenue Contribution % by category



Successful bookings by city



Successful booking by date wise

