



# Credit Card Transaction

Total Revenue

55.3M

Transaction Count

655.7K

Total Interest

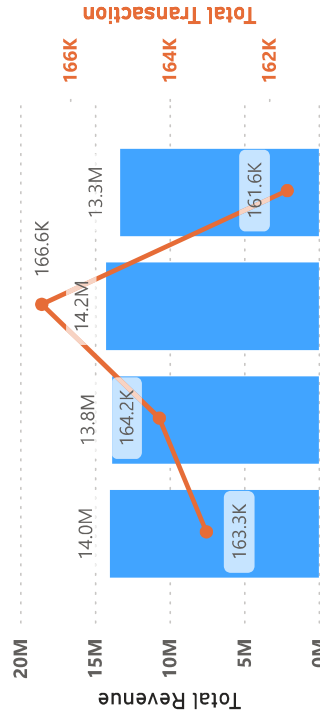
7.8M

Transaction Amount

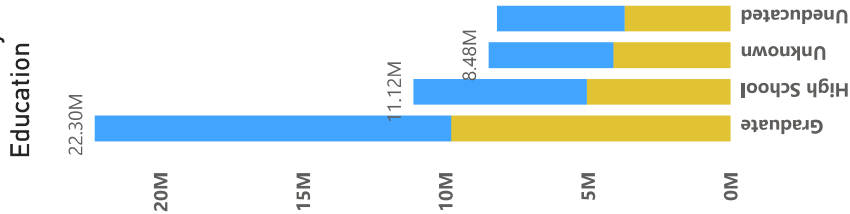
44.5M

QTR Revenue and Total Transaction Count

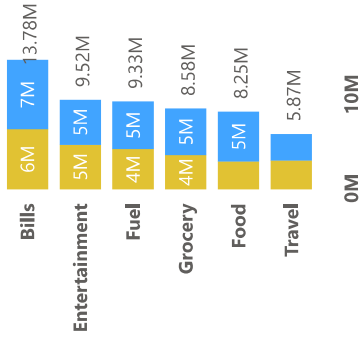
● Sum of Revenue ● Sum of Total\_Trans\_Vol



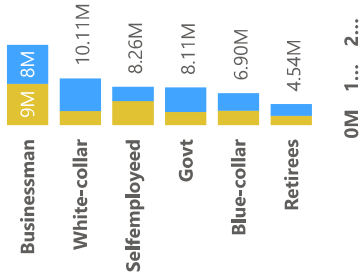
Revenue by Education



Revenue by Expenditure Type



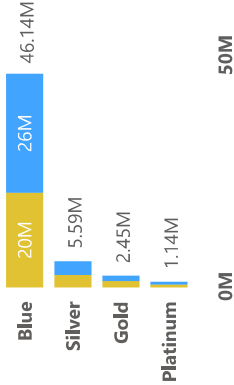
Revenue by Job



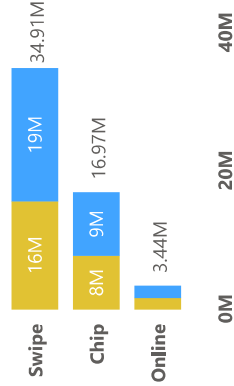
Card\_Category Sum of Revenue Sum of Total\_Trans\_Amt Sum of Interest\_Earned

Silver	55,86,332.28	4586746	8,12,081.28
Platinum	11,35,608.05	953314	1,61,629.05
Gold	24,54,072.16	2024078	3,73,784.16
Blue	4,61,39,397.74	36957875	64,95,887.74
Total	5,53,15,410.23	44522013	78,43,382.23

Revenue by Card Category



Revenue by Transaction Method



Week Start Date

All



Blue Gold Platinum

Q1 Q2 Q3 Q4

High Low Med