

# Overview

\$17.1K

Total Donations

\$27.20K

Total Expenses

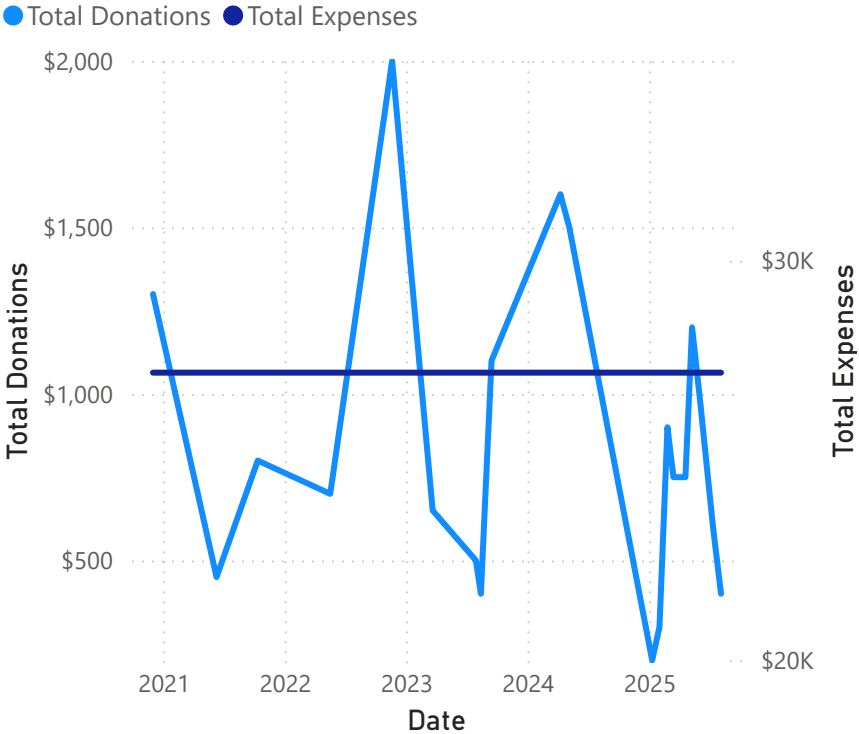
-\$10.1K

Net Revenue

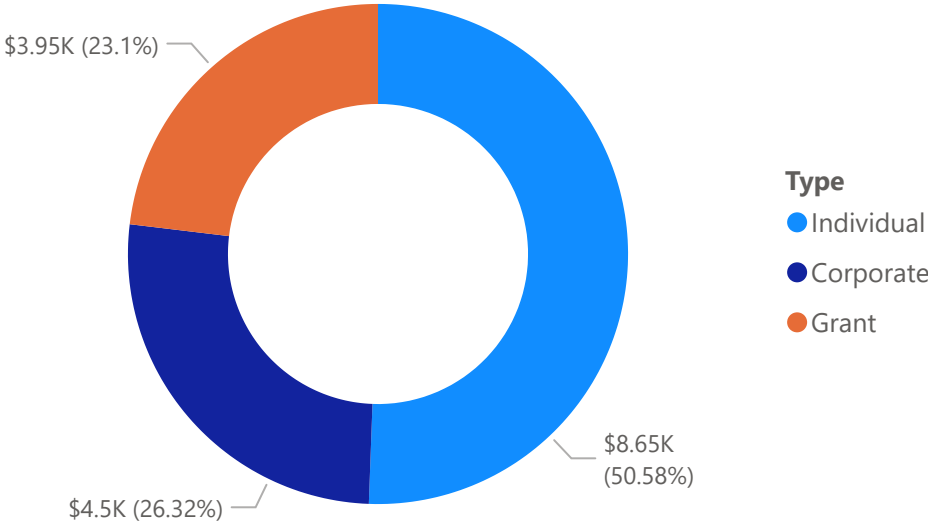
159%

Burn Rate

Total Donations and Total Expenses by Date



Total Donations by Type



Sort By

- Country, Date
- ✓ ☐ Brazil
  - ✓ ☐ Canada
  - ✓ ☐ China
  - ✓ ☐ Germany
  - ✓ ☐ Iceland
  - ✓ ☐ Ireland
  - ✓ ☐ Japan
  - ✓ ☐ Peru
  - ✓ ☐ South Africa
  - ✓ ☐ South Korea
  - ✓ ☐ U.A.E.
  - ✓ ☐ U.K.

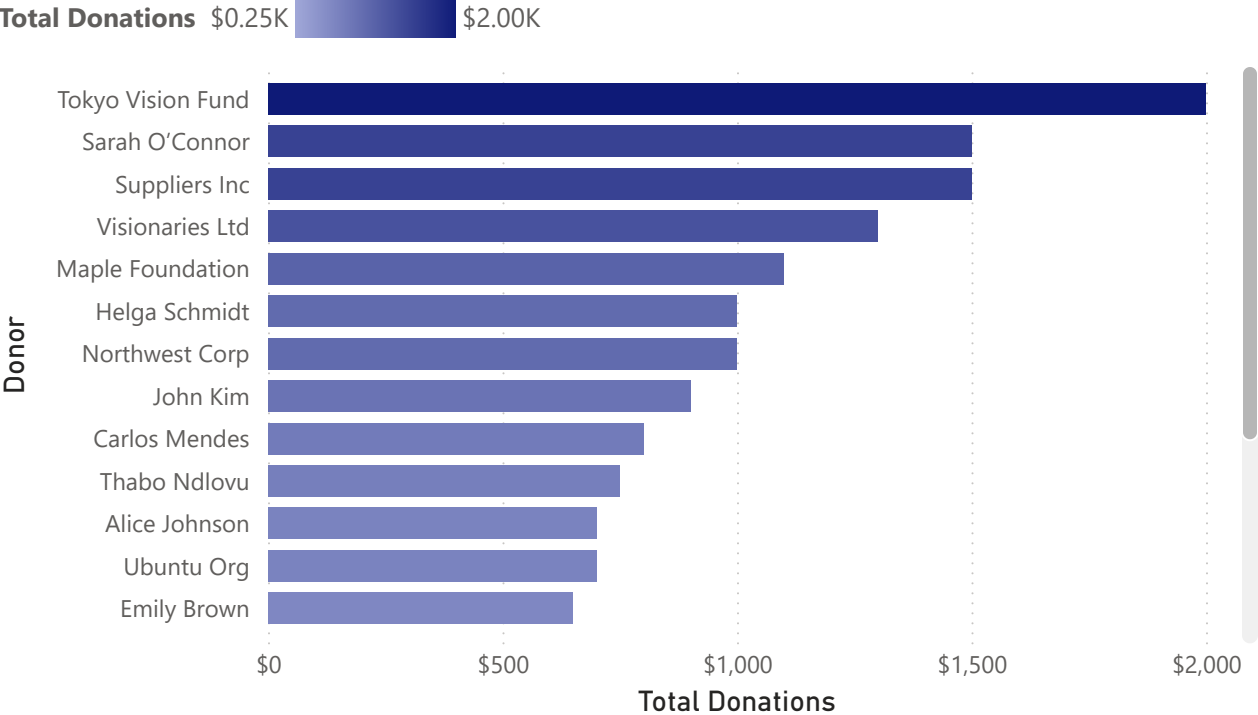
# Donors

Donor	Total Donations	Number of Donations	Last Donation Date
Alice Johnson	\$700	2	3/15/2025 12:00:00 AM
Bjorn Sigurdsson	\$600	1	7/12/2025 12:00:00 AM
Bob Smith	\$250	1	3/15/2025 12:00:00 AM
Carlos Mendes	\$800	1	10/12/2021 12:00:00 AM
Chen Wei	\$500	1	7/30/2023 12:00:00 AM
Emily Brown	\$650	1	3/22/2023 12:00:00 AM
Fatima Noor	\$400	1	8/14/2023 12:00:00 AM
GreenSight Trust	\$600	1	4/9/2024 12:00:00 AM
Helga Schmidt	\$1,000	1	4/9/2024 12:00:00 AM
James Wright	\$450	1	6/10/2021 12:00:00 AM
John Kim	\$900	1	2/25/2025 12:00:00 AM
Maple Foundation	\$1,100	1	9/15/2023 12:00:00 AM
María Perez	\$400	1	8/5/2025 12:00:00 AM
Northwest Corp	\$1,000	1	6/1/2025 12:00:00 AM
Sarah O'Connor	\$1,500	2	5/10/2025 12:00:00 AM
Suppliers Inc	\$1,500	1	5/6/2024 12:00:00 AM
Thabo Ndlovu	\$750	1	4/20/2025 12:00:00 AM
Total	\$17,100	22	8/5/2025 12:00:00 AM

Average of Amount by Date

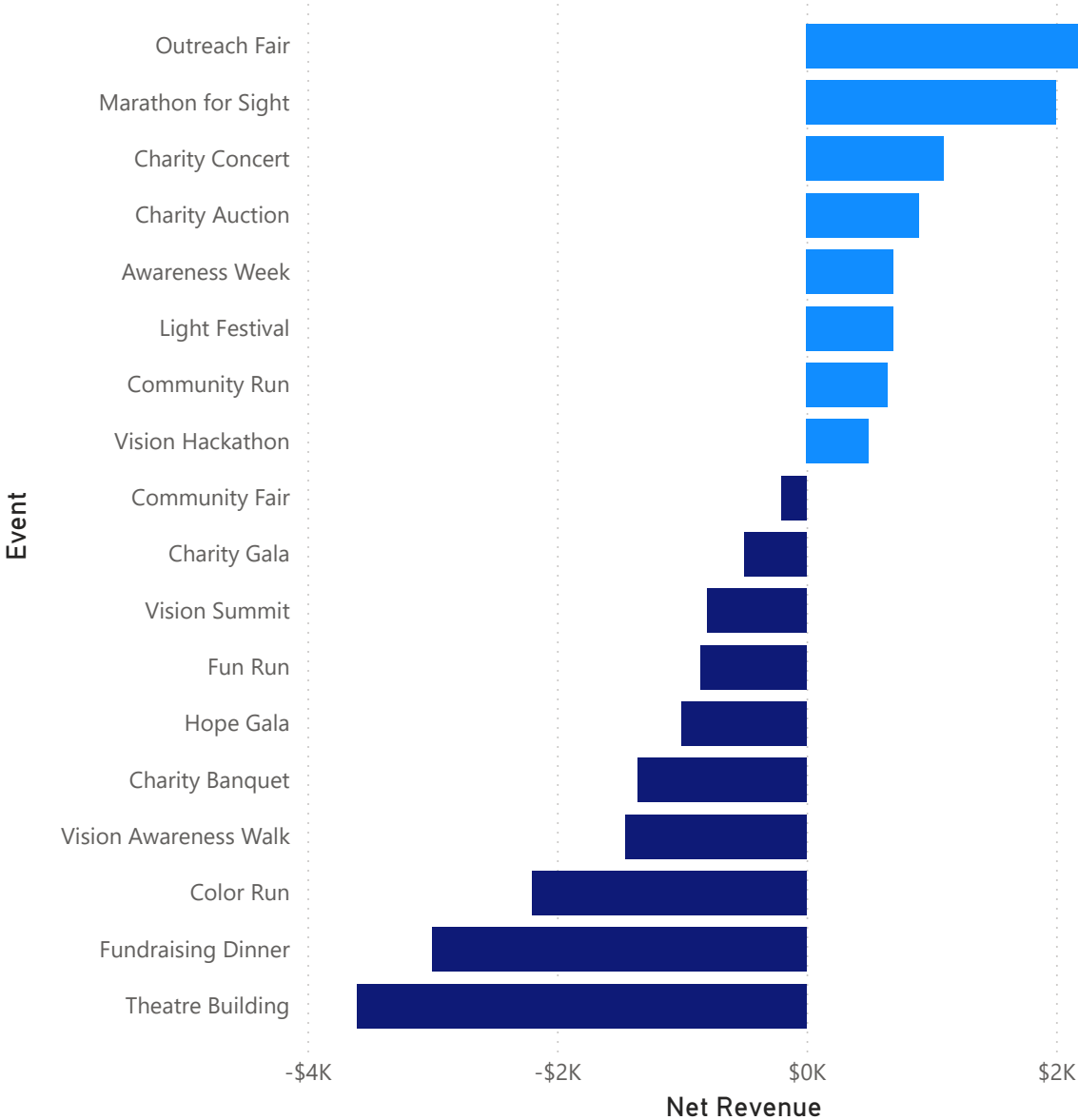


## Top Donors



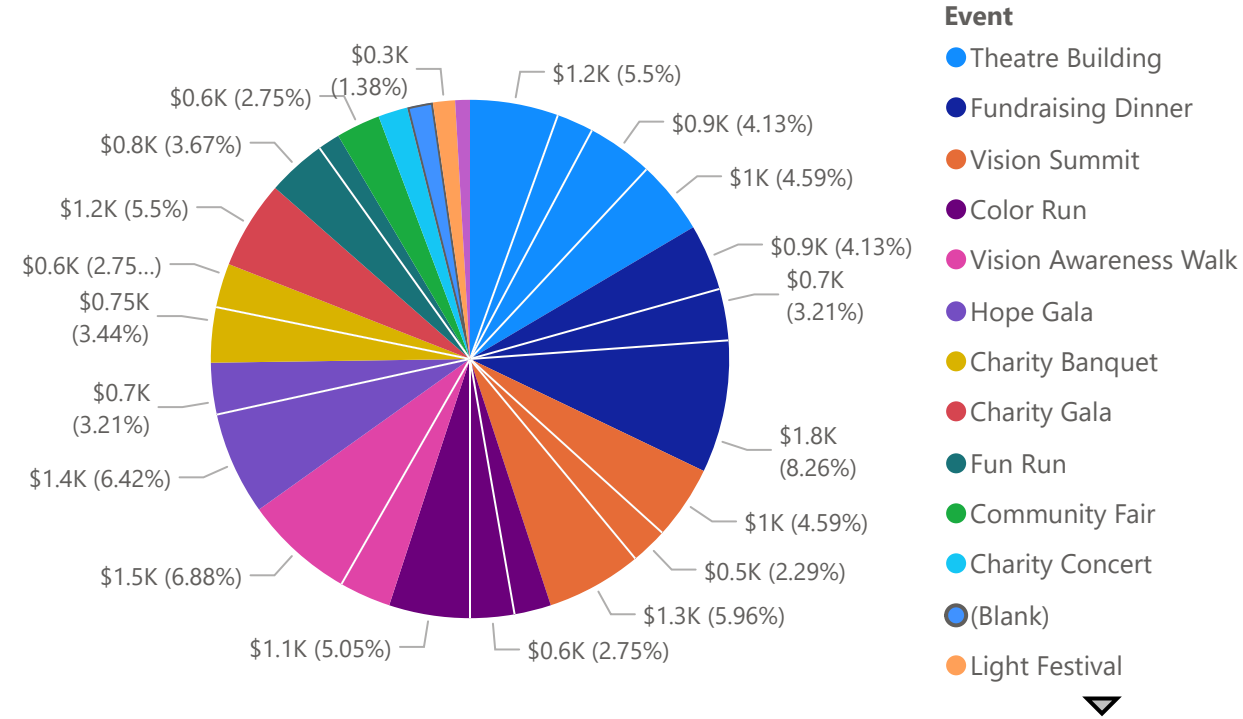
# Events

Net Revenue by Event



Event	Total Donations	Total Expenses	Net Revenue
Awareness Week	\$700		\$700
Charity Auction	\$900		\$900
Charity Banquet		\$1,350.00	-\$1,350
Charity Concert	\$1,500	\$400.00	\$1,100
Charity Gala	\$700	\$1,200.00	-\$500
Color Run		\$2,200.00	-\$2,200
Community Fair	\$400	\$600.00	-\$200
Community Run	\$650		\$650
Fun Run	\$250	\$1,100.00	-\$850
Total	\$13,050	\$21,450.00	-\$8,400

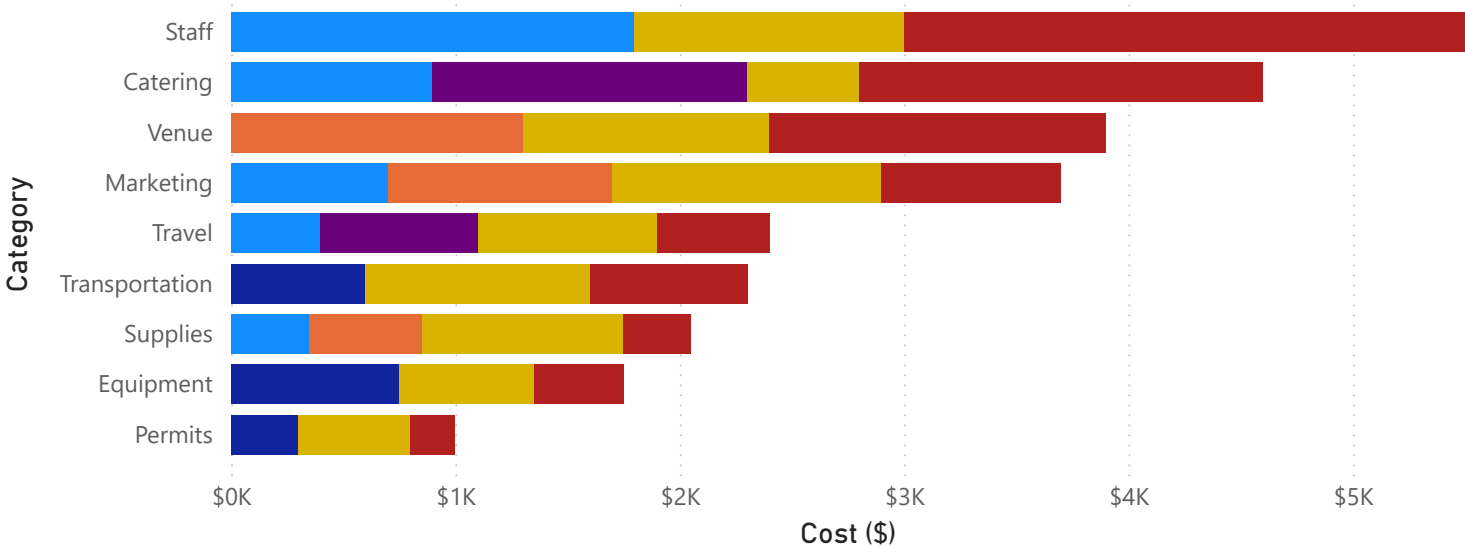
Expenses Per Event



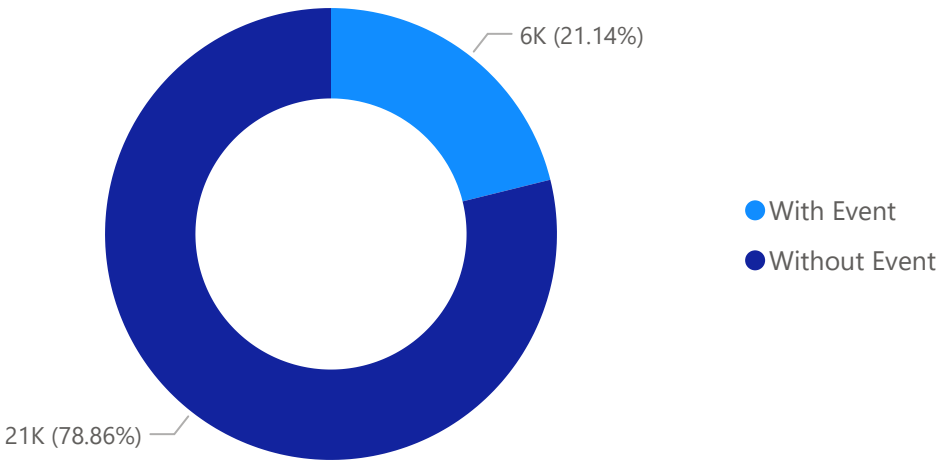
# Expenses

Expenses (\$) by Category

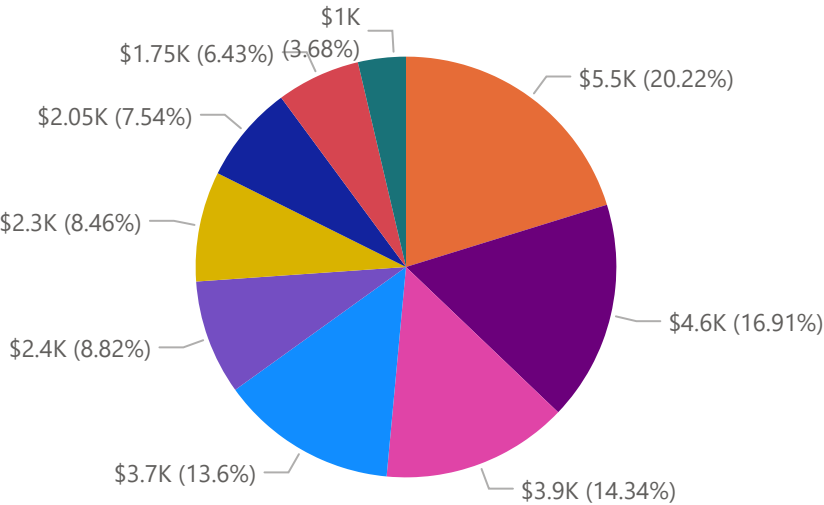
Year 2020 2021 2022 2023 2024 2025



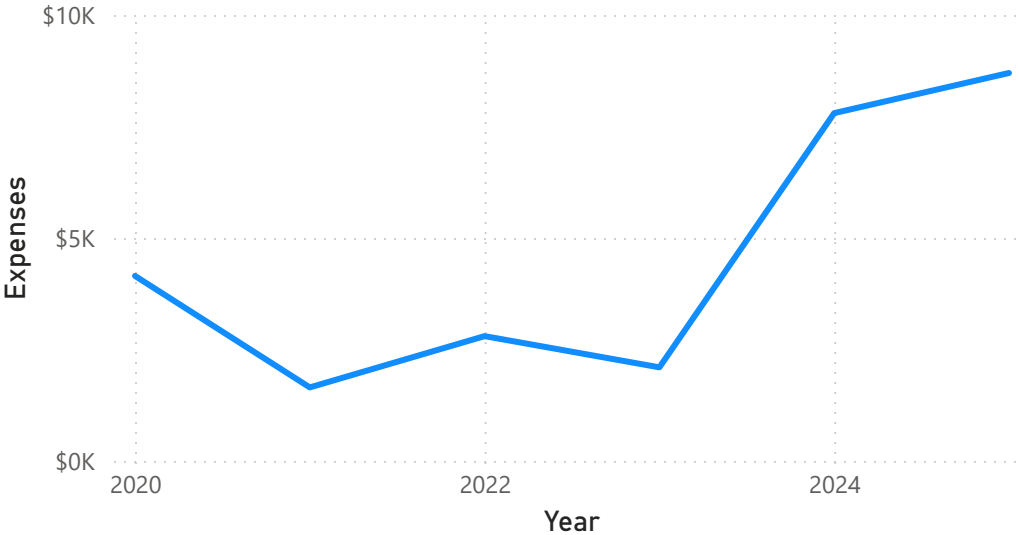
Total Expenses



Total Expenses by Category



Expenses by Year



# Geography

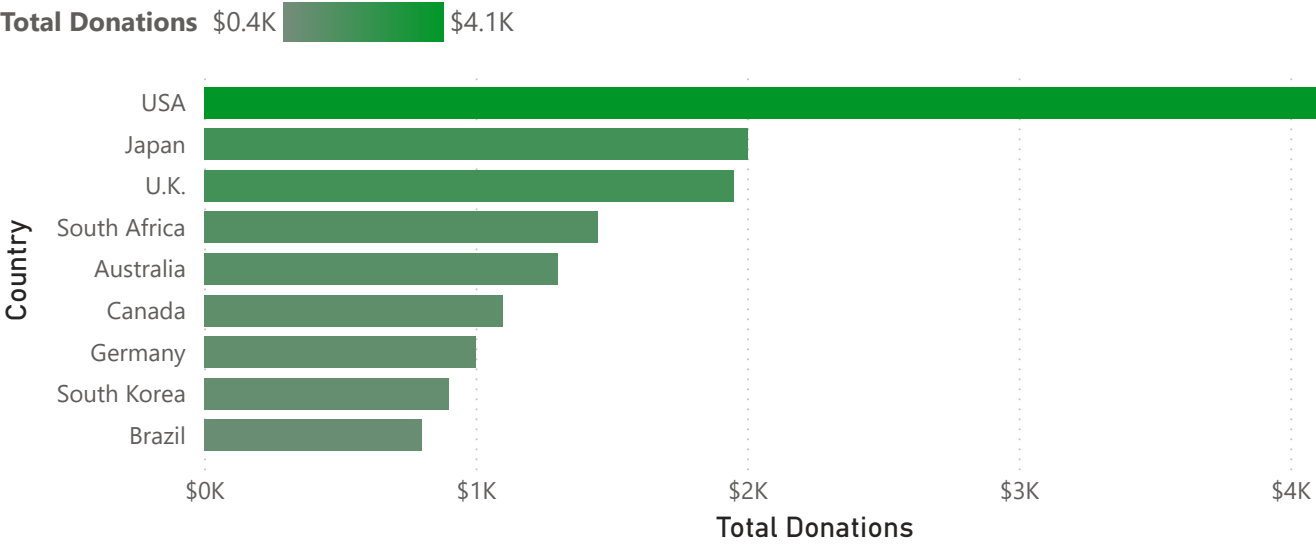
## Location of Events

**Country** ● Australia ● Brazil ● Canada ● China ● Germany ● Iceland ● Ireland ● Japan ● Peru ● South Africa ● South Korea ● U.A.E. ● U.K. ● USA



Country	Number of Donations	Total Donations	Total Events
Australia	1	\$1,300	
Brazil	1	\$800	1
Canada	1	\$1,100	1
China	1	\$500	1
Germany	1	\$1,000	1
Iceland	1	\$600	1
Ireland	1	\$600	1
Japan	1	\$2,000	1
Peru	1	\$400	1
South Africa	2	\$1,450	2
South Korea	1	\$900	1
U.A.E.	1	\$400	1
Total	22	\$17,100	18

## Total Donations by Country





# Sarah O'Connor

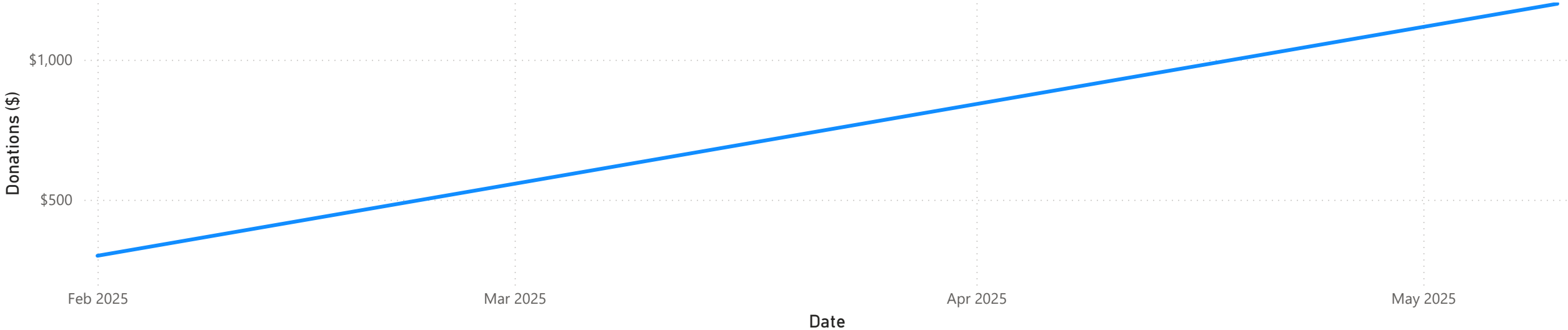
## Donations

Saturday, February 01, 2025 Date	\$300.00 Donation	Charity Concert Event
Saturday, May 10, 2025 Date	\$1,200.00 Donation	Charity Concert Event

\$1.50K

Total Donated

## Donations Over Time



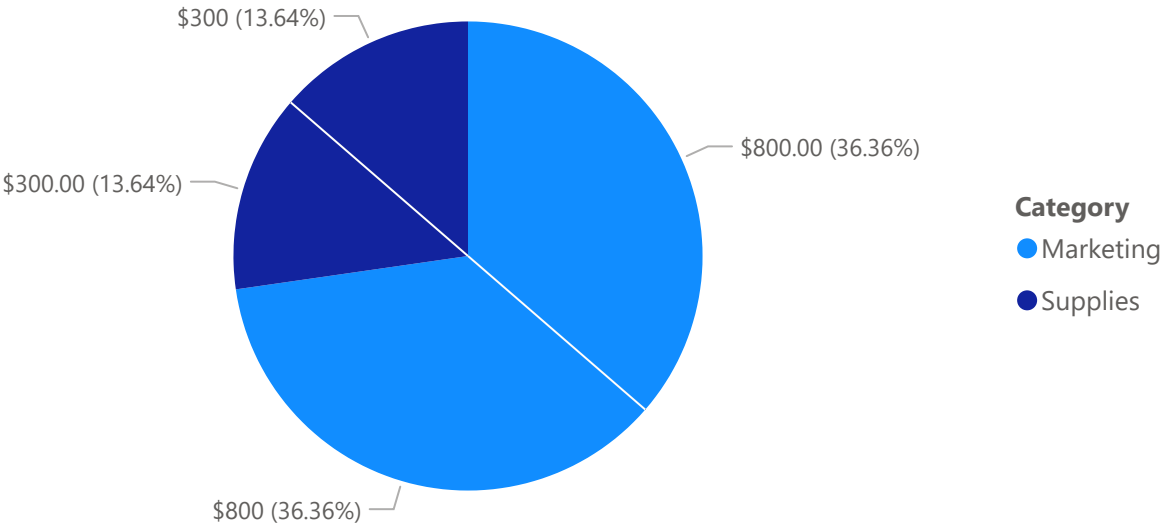


# Fun Run

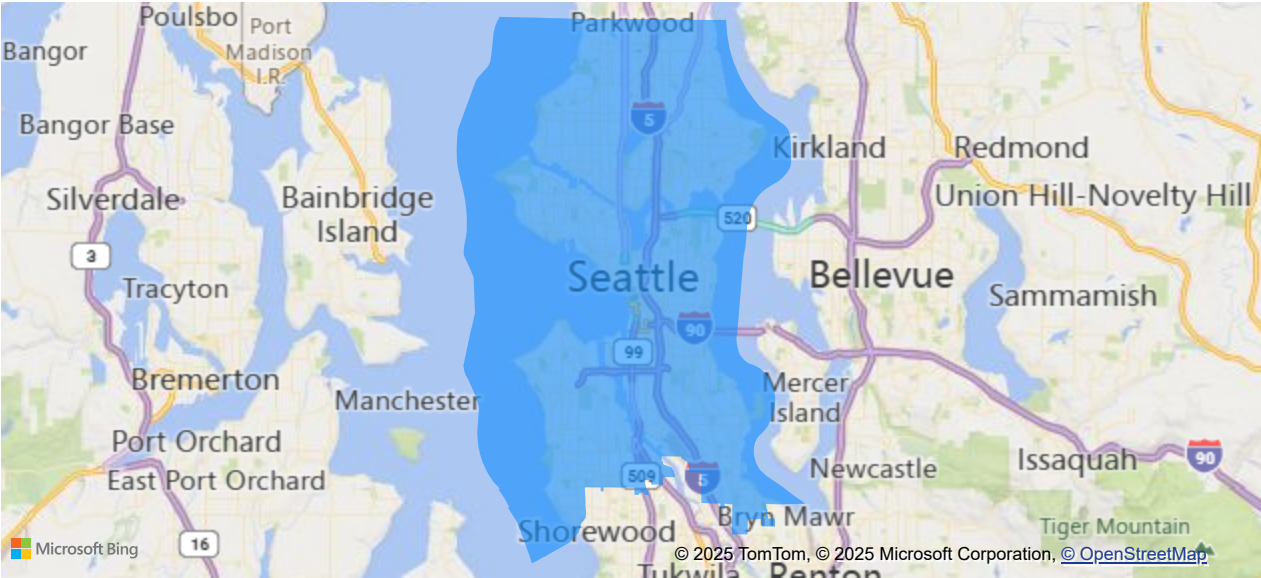
## Donations

Donor	Amount	Total Donations
Bob Smith	\$250.00	\$250
Total		\$250

## Total Cost of Event



## Location



**-\$850**  
Net Revenue