
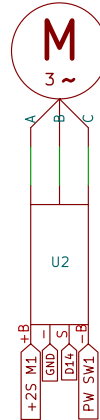


# DOENTE



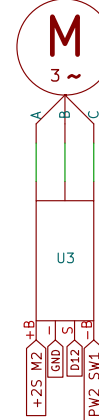
ESP32 DEVKIT v1

MB1  
iFLIGHT XING 2208 2450kv



ESC LITTLEBEE BLHELI 30A

MB2  
iFLIGHT XING 2208 2450kv



ESC LITTLEBEE BLHELI 30A

LOCOMOTION



LiPo Battery 2S 7.4v

POWER SYSTEM MOTOR 1



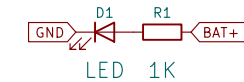
LiPo Battery 2S 7.4v

POWER SYSTEM MOTOR 2



LiPo Battery 1S 3.7V

POWER SYSTEM ESP32




SECURITY LED



POWER SWITCH

POWER SWITCH 2



Drawn by: w0s

Project Neon

Sheet: /

File: Esquemático doente.kicad\_sch

Title: Doente schema

Size: A4 Date: 2023-03-28

KiCad E.D.A. kicad (6.0.5)

Rev: v1

Id: 1/1

