

Power production in Ambattur

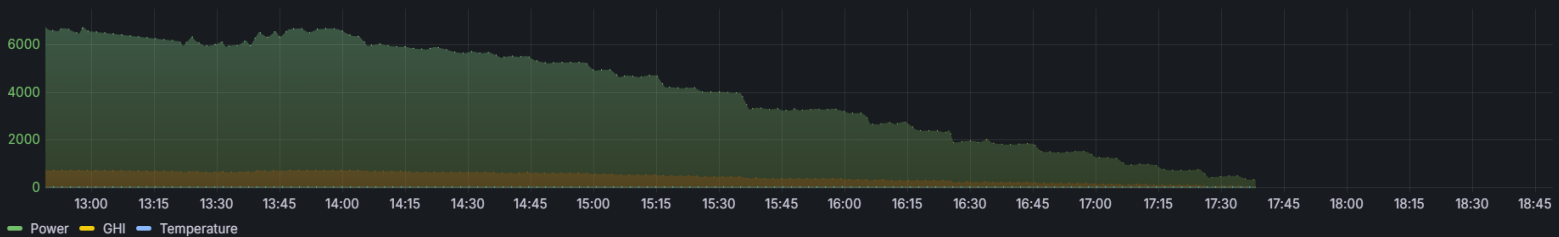
	ID	Temperature	GHI	power	time_updated
	1	31.9 °C	<div><div></div></div> 625	<div><div></div></div> 5.46 MW	2024-06-28 16:5
	2	31.9 °C	<div><div></div></div> 610	<div><div></div></div> 5.35 MW	2024-06-28 17:0'
	3	31.9 °C	<div><div></div></div> 620	<div><div></div></div> 5.44 MW	2024-06-28 17:0'
	4	31.9 °C	<div><div></div></div> 627	<div><div></div></div> 5.49 MW	2024-06-28 17:0'

< 1 2 3 4 5 6 7 ... 52 > 1 - 4 of 206 rows

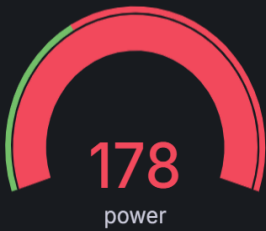
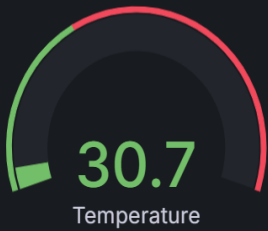
Total no. of entries

191

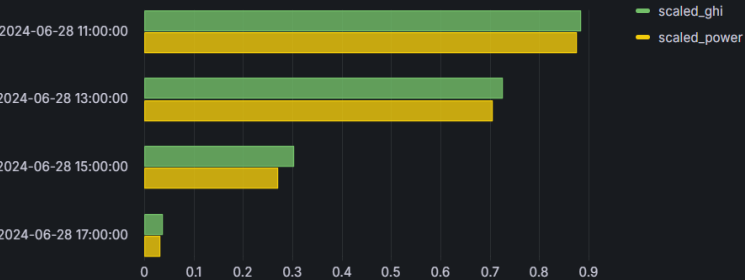
Power-GHI-Temperature



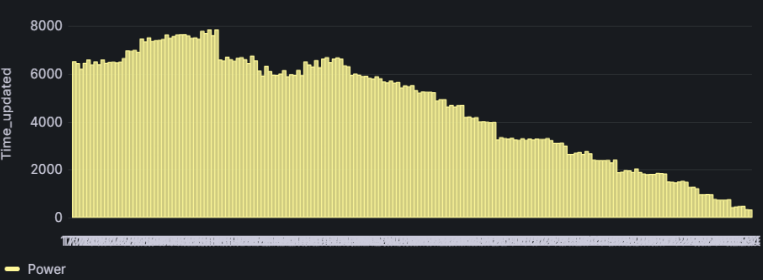
Recent stats



Comparison of GHI vs Power(scaled)



Power production over the day





Statistics of GHI and Power					
avg_ghi	stddev_ghi	variance_ghi	avg_power	stddev_power	variance_power
536	238	56737	4654	2221	4932537

