

# CONTROLINO


I2C Mux/Demux

C	B	A	Saída
0	0	0	SDA0
0	0	1	SDA1
0	1	0	SDA2
0	1	1	SDA3
1	0	0	SDA4
1	0	1	SDA5
1	1	0	SDA6
1	1	1	SDA7

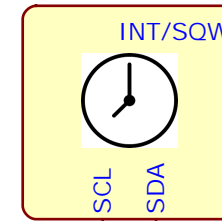
SSD1306



BME280

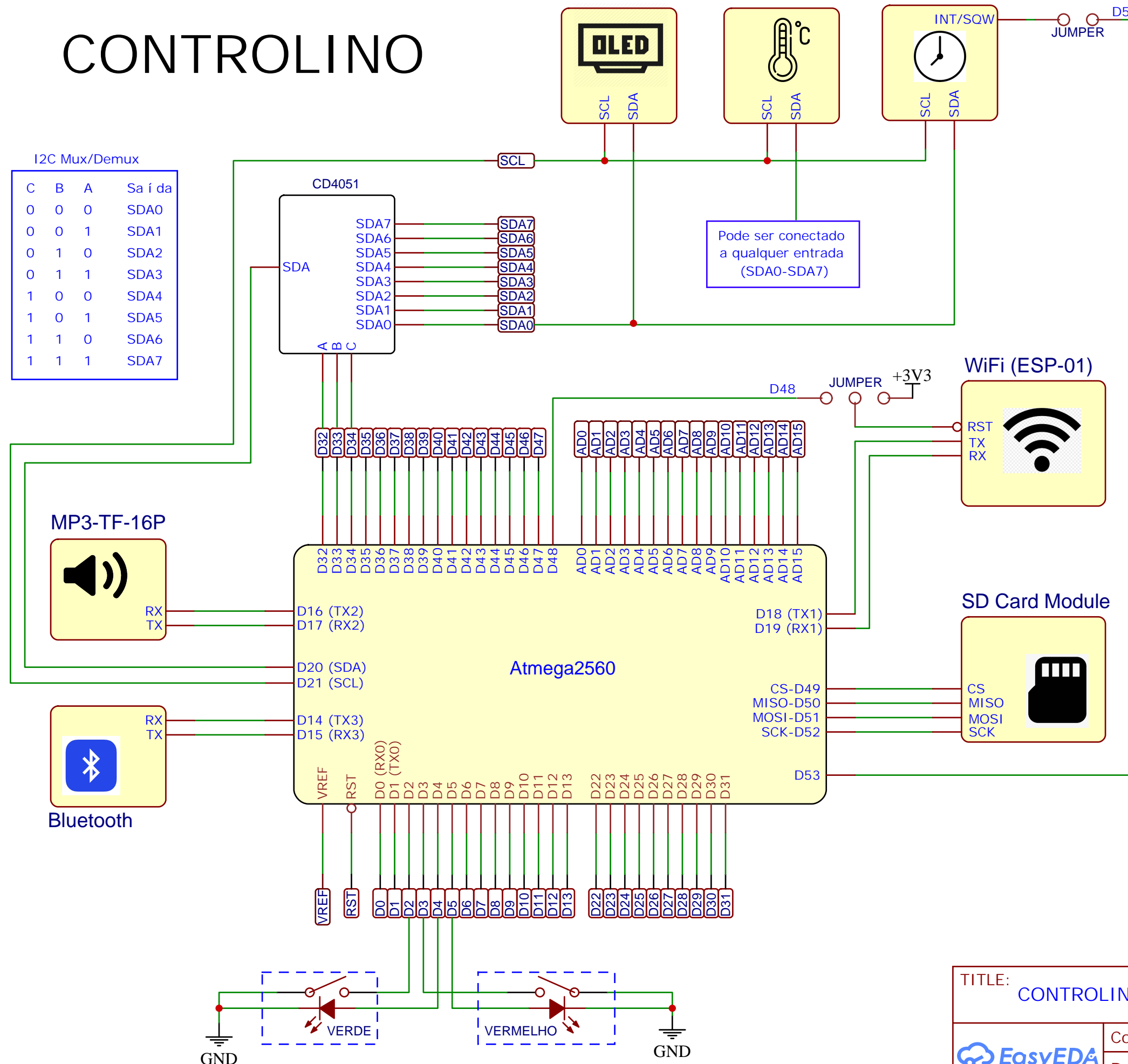


DS3231



## NOTAS

ERRATA p/ placa vers ã o 3.0:  
Na placa, pr ó ximo ao m ó dulo  
WiFi (ESP8266), o pino RST  
que se conecta ao Arduino  
est á grafado como D47, o  
valor correto é D48



TITLE: CONTROLINO - Diagrama L ó gico (conex õ es)		REV: 1.0
EasyEDA	Company: Projetando no Ap ê	Sheet: 1/1
	Date: 14/08/2020	Drawn By: Christian Caldas