



SALES DASHBOARD



City

All



34,492.04K

REVENUE



209.08K

SALES QTY



58.83%

PROFIT MARGIN

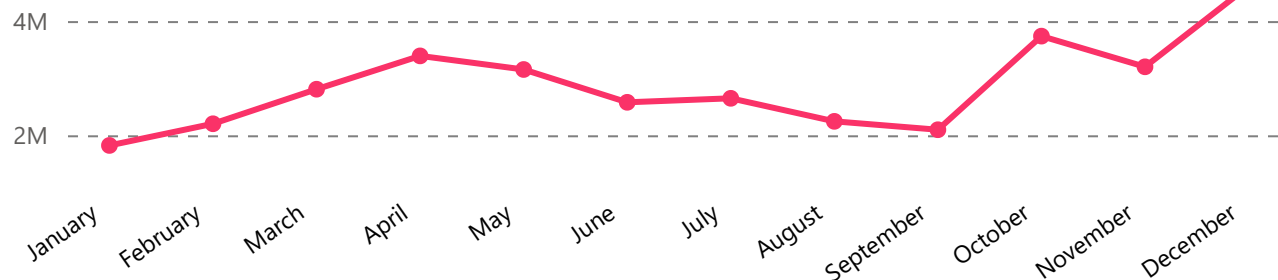
Product

All

MONTH

- ☐ January
- ☐ February
- ☐ March
- ☐ April
- ☐ May
- ☐ June
- ☐ July

SALES BY MONTH



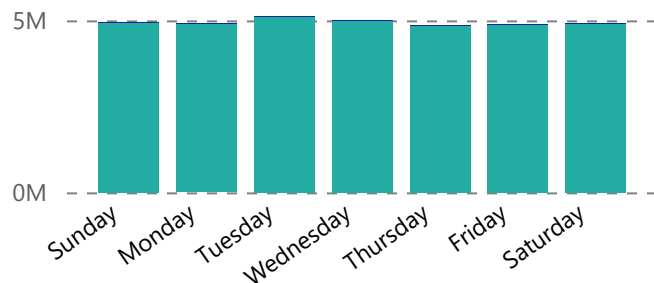
TOP 5 CITIES BY SALES



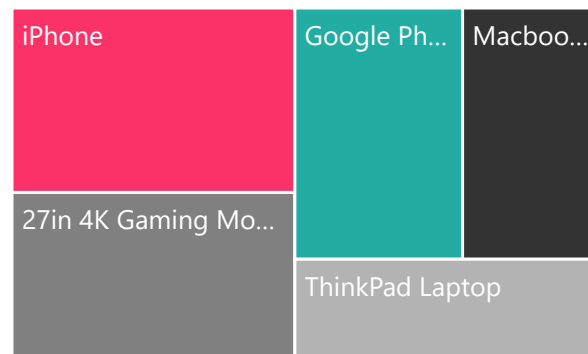
DAY

- ☐ Sunday
- ☐ Monday
- ☐ Tuesday
- ☐ Wednesday
- ☐ Thursday
- ☐ Friday

WEEKLY SALES DISTRIBUTION BY WEEKDAY



TOP 5 PRODUCTS BY SALES COUNT



TOP 5 BESTSELLING PRODUCTS

