

Crop Production Analysis

Total Area

3bn

Total Production

141bn

Total State's

28

Total Union territories

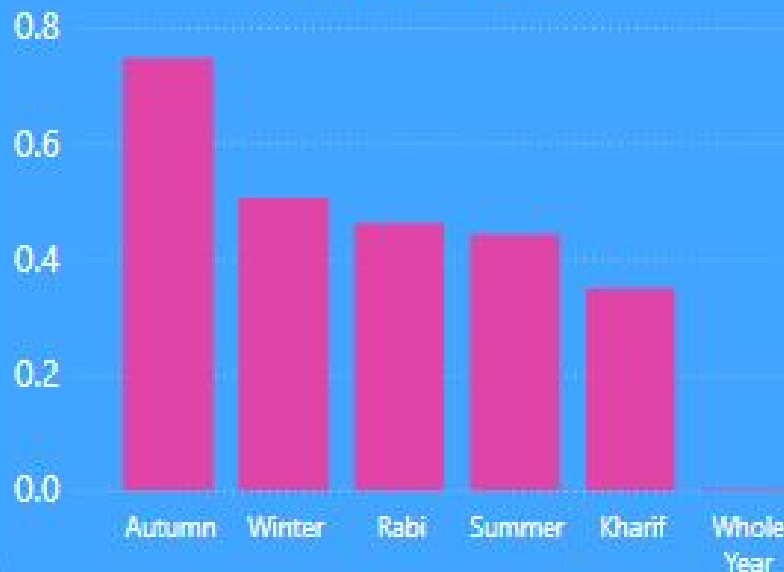
3

Total Year's 19

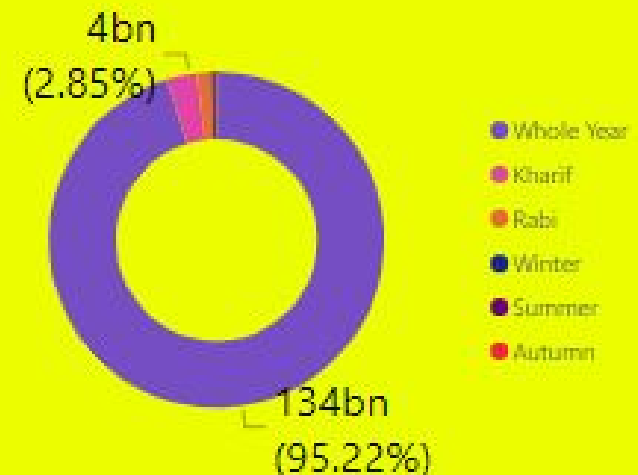
Year's

1997
1998
1999
2000
2001
2002
2003
2004
2005
2006
2007
2008


Area Yield



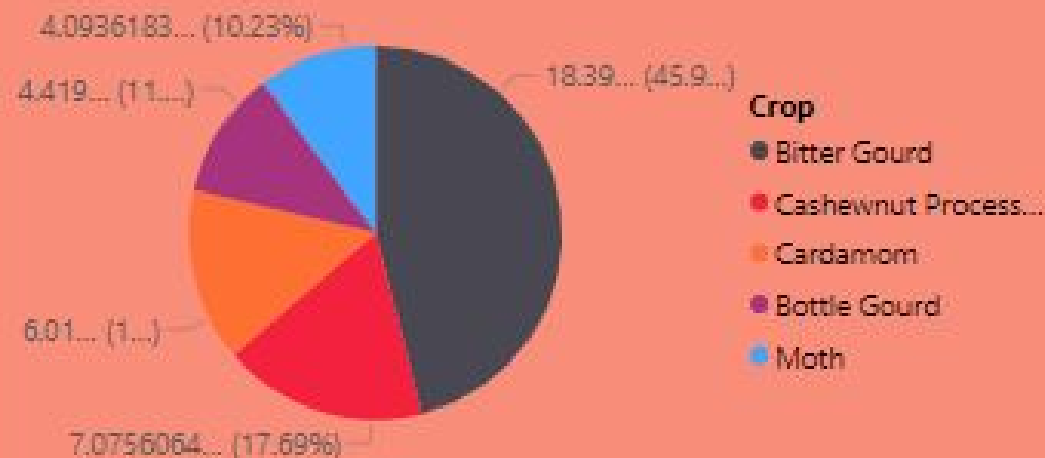
Production In Season



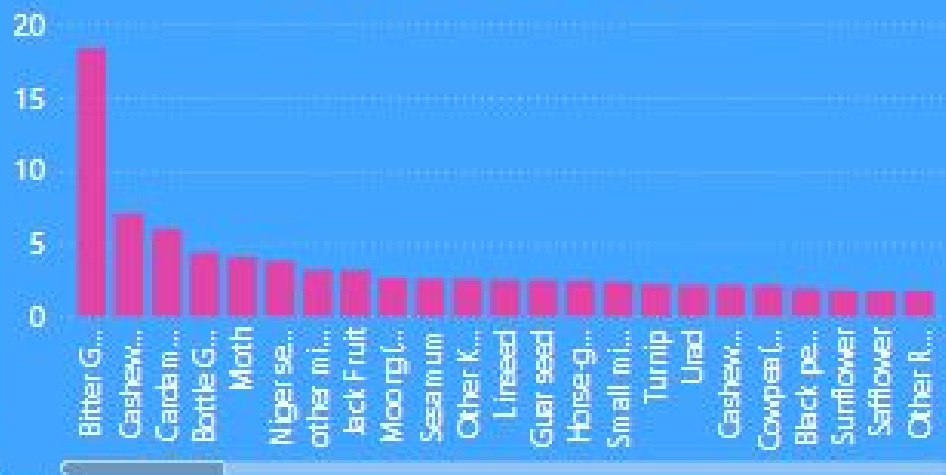
Top 5 crop



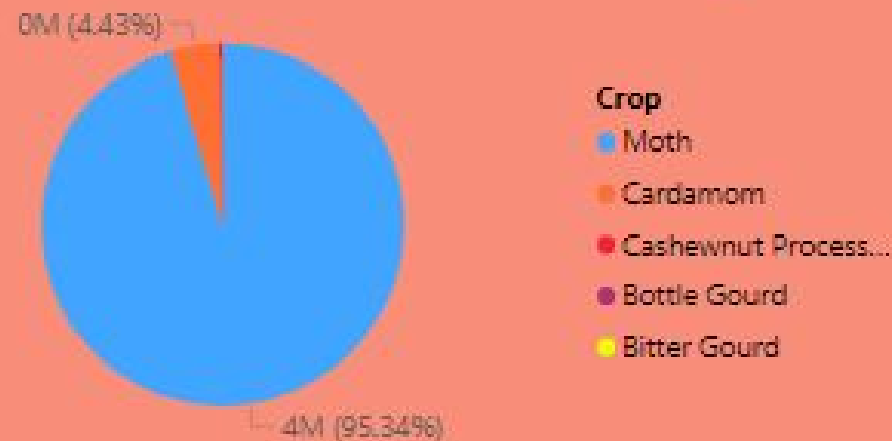
Crop Percentage Yield



Crops Per Yield



Crop Production Percentage



State

- ☐ Andaman and Nicobar Islands
- ☐ Andhra Pradesh
- ☐ Arunachal Pradesh
- ☐ Assam
- ☐ Bihar
- ☐ Chandigarh
- ☐ Chhattisgarh
- ☐ Dadra and Nagar Haveli
- ☐ Goa
- ☐ Gujarat
- ☐ Haryana
- ☐ Himachal Pradesh
- ☐ Jammu and Kashmir
- ☐ Jharkhand
- ☐ Karnataka
- ☐ Kerala
- ☐ Madhya Pradesh
- ☐ Maharashtra
- ☐ Manipur

Season

- ☐ Autumn
- ☐ Kharif
- ☐ Rabi
- ☐ Summer
- ☐ Whole Year
- ☐ Winter

Crop

- ☐ Apple
- ☐ Arcanute (Processed)
- ☐ Arecanut
- ☐ Arhar/Tur
- ☐ Ash Gourd
- ☐ Atcanut (Raw)
- ☐ Bajra

Production per year

