



## Foreign Direct Investment Analysis

FDI Total In Dollars  
**\$331.97K**

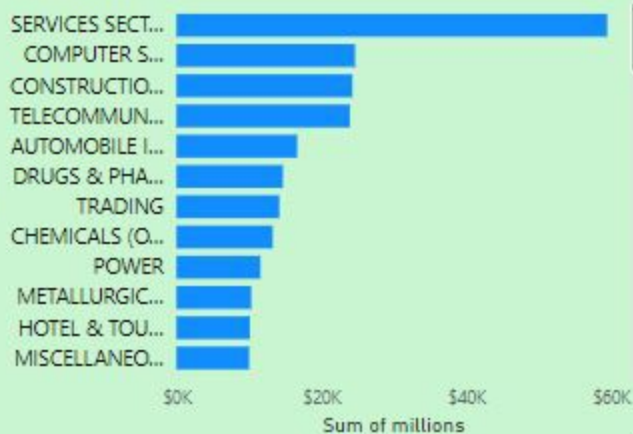
FDI Total In Rupees  
**₹ 27M**

Average FDI  
**₹ 24.80K**



Average FDI  
**\$309.96**

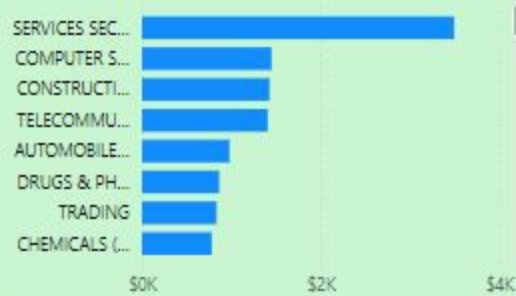
### Sector Wise Share in FDI



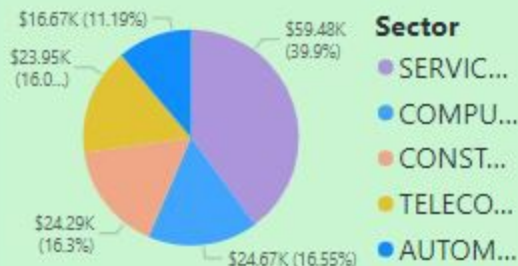
### Year Wise FDI Inflow



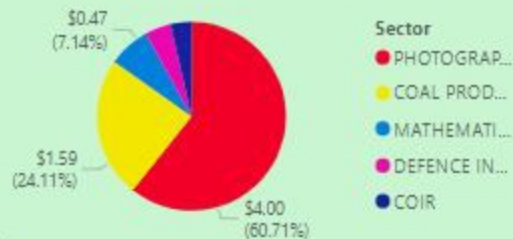
## Average FDI By Sector



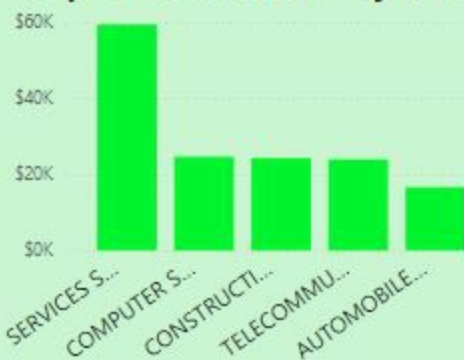
## Top 5 Sectors By FDI %



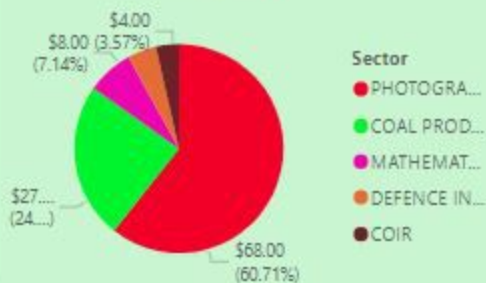
## Average FDI % by Sector



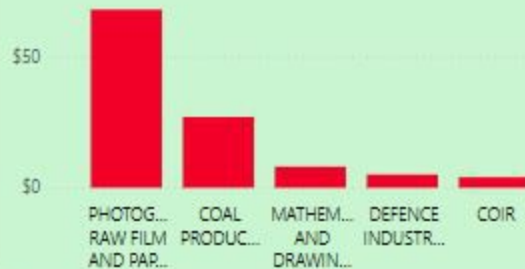
## Top 5 Sectors By FDI



## Bottom 5 Sector By FDI



## Bottom 5 Sectors By FDI%



Sector	FDI_Rupees	FDI_Dollars	Average_FDI
AGRICULTURAL MACHINERY	₹ 35,920	\$449.00	\$26.41
AGRICULTURE SERVICES	₹ 153,680	\$1,921.00	\$113.00
AIR TRANSPORT (INCLUDING AIR FREIGHT)	₹ 81,120	\$1,014.00	\$59.65
AUTOMOBILE INDUSTRY	₹ 1,333,840	\$16,673.00	\$980.76
BOILERS AND STEAM GENERATING PLANTS	₹ 15,680	\$196.00	\$11.53
CEMENT AND GYPSUM PRODUCTS	₹ 419,200	\$5,240.00	\$308.24
CERAMICS	₹ 60,640	\$758.00	\$44.59
CHEMICALS (OTHER THAN FERTILIZERS)	₹ 1,063,440	\$13,293.00	\$781.94
COAL PRODUCTION	₹ 2,160	\$27.00	\$1.59
COIR	₹ 320	\$4.00	\$0.24
COMMERCIAL, OFFICE & HOUSEHOLD EQUIPMENTS	₹ 28,160	\$352.00	\$20.71
COMPUTER SOFTWARE & HARDWARE	₹ 1,973,360	\$24,667.00	\$1,451.00
CONSTRUCTION (INFRASTRUCTURE) ACTIVITIES	₹ 785,440	\$9,818.00	\$577.53
CONSTRUCTION DEVELOPMENT: Townships, housing, built-up infrastructure and construction-development projects	₹ 1,943,440	\$24,293.00	\$1,429.00
CONSULTANCY SERVICES	₹ 289,280	\$3,616.00	\$212.71
DEFENCE INDUSTRIES	₹ 400	\$5.00	\$0.29
DIAMOND, GOLD ORNAMENTS	₹ 71,840	\$898.00	\$52.82
DRUGS & PHARMACEUTICALS	₹ 1,176,320	\$14,704.00	\$864.94
DYE-STUFFS	₹ 7,040	\$88.00	\$5.18
EARTH-MOVING MACHINERY	₹ 31,120	\$389.00	\$22.88
EDUCATION	₹ 113,360	\$1,417.00	\$83.35
ELECTRICAL EQUIPMENTS	₹ 525,440	\$6,568.00	\$386.35
ELECTRONICS	₹ 137,520	\$1,719.00	\$101.12
FERMENTATION INDUSTRIES	₹ 199,120	\$2,489.00	\$146.41
FERTILIZERS	₹ 45,280	\$566.00	\$33.29
Total	₹ 26,557,440	\$331,968.00	\$309.96