
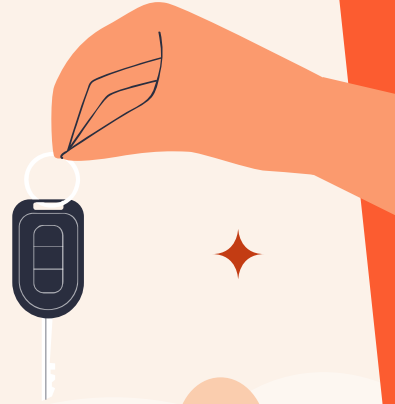


# Car Sales Dashboard Using Tableau



# Objective

- The objective of this project is to design and develop a dynamic and interactive Car Sales Dashboard using Tableau. The dashboard will visualize critical KPIs related to car sales, helping to understand the sales performance over time and make data-driven decisions.

# Problem Statement

- The dashboard should provide real-time insights into key performance indicators (KPIs) related to sales data. This will enable to make informed decisions, monitor the progress, and identify trends and opportunities for growth.

# KPI's Used

## 1. Sales Overview:

- Year-to-Date (YTD) Total Sales
- Year-over-Year (YOY) Growth in Total Sales

## 2. Average Price Analysis:

- YTD Average Price
- YOY Growth in Average Price

## 3. Cars Sold Metrics:

- YTD Cars Sold
- YOY Growth in Cars Sold




# Chart's Used for various KPI's

**YTD Sales Weekly Trend:** Line chart is used for illustrating the weekly trend of YTD sales. The X-axis represents weeks, and the Y-axis shows total sales amount.

**YTD Total Sales by Body Style:** YTD total sales across different car body styles is visualized using a Pie chart.


**YTD Total Sales by Color:** Contribution of various car colors to the YTD total sales is shown using donut chart



# Chart's Used for various KPI's


**YTD Cars Sold by Dealer Region:** YTD sales data based on different dealer regions is shown using a bar chart to visualize the sales distribution geographically.

**Company-Wise Sales Trend in Grid Form:** A Tabular grid is used that displays the sales trend for each company. The grid showcases the company name along with their YTD sales figures.



# INSIGHTS

- YoY Growth for car sales is 23.59%
- In total the cumulative price of all cars has been dropped YoY by 0.79%
- Percentage of Cars sold YoY has increased by 24.57 %
- SUV contributes highest sales followed by Hatchback and Sedan
- Customers mostly like to buy pale white colored cars as it shows highest sales
- Chevrolet has sold maximum cars followed by Dodge and Ford
- Chevrolet , Ford and Dodge are top 3 companies which has done maximum sales



**Thank You !!**

