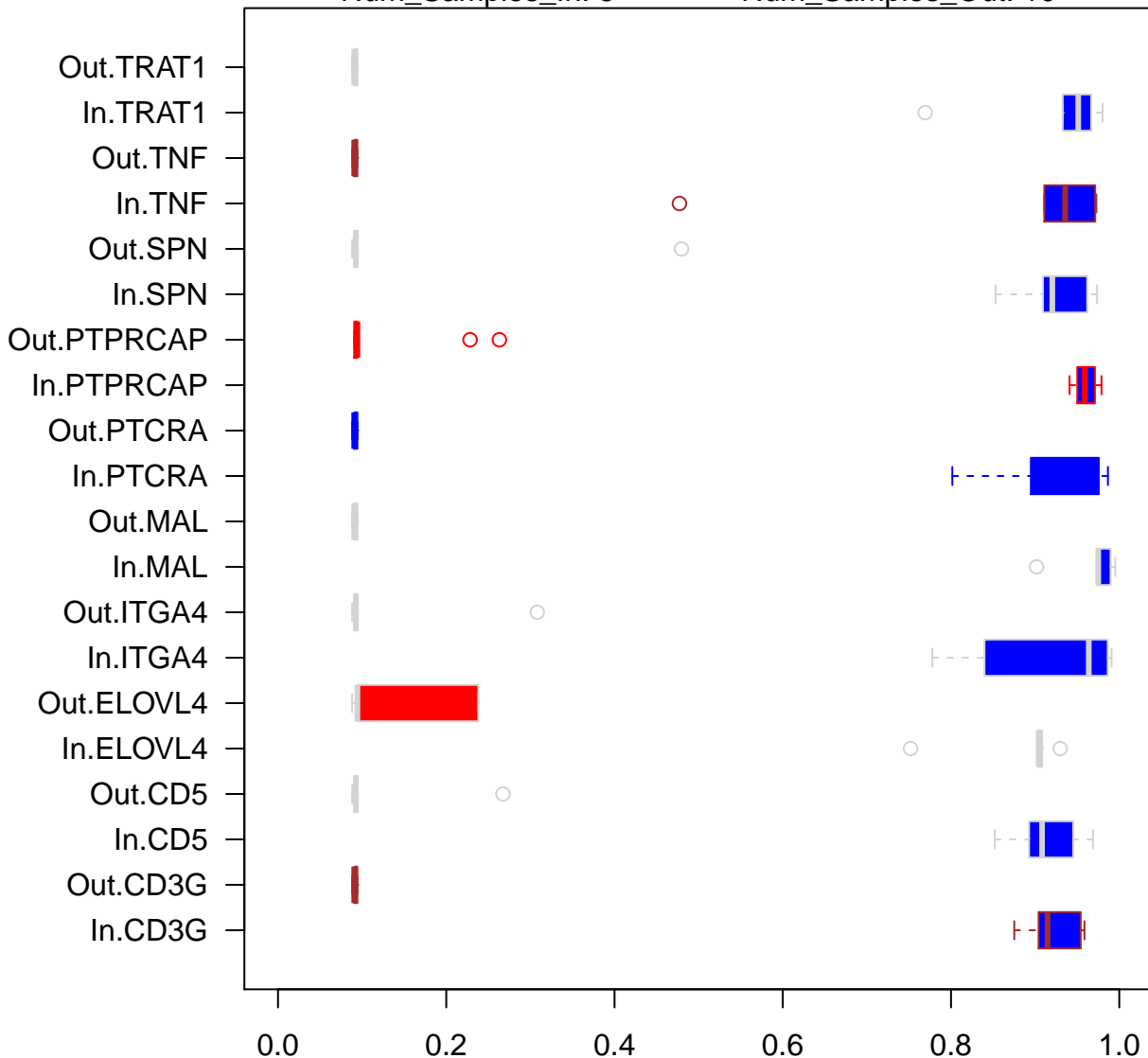


example_newCAR_run








Num_Samples_In: 5

Num_Samples_Out: 10



Transformed Expression Value

Boxplot (Border) Color Key:

-
-  C1: High–Confidence Testis–Specific Coding Genes
 -  C2: High–Confidence Testis–Specific Non–Coding Genes
 -  C3: Moderate–Confidence Testis–Specific Coding Genes
 -  C4: Moderate–Confidence Testis–Specific Non–Coding Genes
 -  C5: Low–Confidence Testis–Specific Genes
 -  C6a: Genes with Testis–Specific Transcripts
 -  C6b: Genes without Testis–Specific Transcripts
-