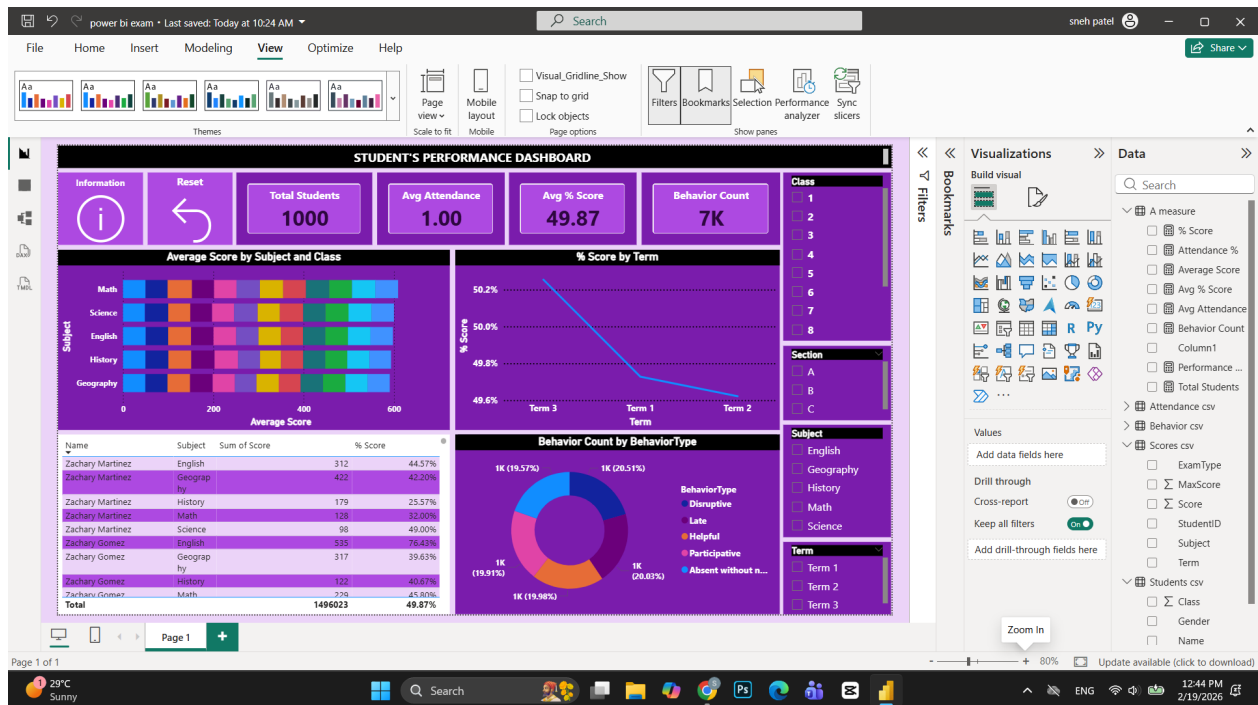


# Student Performance Dashboard - Project PDF











## Data



 Search

### ▼ A measure

- ☐  % Score
- ☐  Attendance % ...
- ☐  Average Score
- ☐  Avg % Score
- ☐  Avg Attendance
- ☐  Behavior Count
- ☐ Column1
- ☐  Performance Ca...
- ☐  Total Students

### > Attendance csv

### > Behavior csv

### > Scores csv ...

### ▼ Students csv

- ☐  $\Sigma$  Class
- ☐ Gender
- ☐ Name
- ☐ Section
- ☐ StudentID

power bi exam • Last saved: Today at 10:24 AM

Search

sneh patel

Share

FileHomeHelp

PasteCutCopy

Get dataExcelOneLakeSQLEnter dataDataverseRecent sourcesTransform dataRefresh dataQueries

Manage relationshipsNew measure columnNew tableNew calculation groupNew parameterParameters

Manage rolesView asSecurityQ&A setupLanguage Linguistic schemaQ&A

SensitivityPublish

Clipboard

1 Avg % Score = [% Score] \* 100

Attendance csv

Behavior csv

Scores csv

Students csv

A measure

1

1

1

1

1

Properties

General

Name

Avg % Score

Home table

A measure

Description

Enter a description

Create with Copilot

Content created by AI may not be accurate or appropriate, so review it carefully. [Read terms](#)

Synonyms

avg % score

Display folder

Enter the display folder

Is hidden

Data

TablesModel

Search

A measure

% Score

Attendance %

Average Score

Avg % Score

Avg Attendance

Behavior Count

Column1

Performance Category

Total Students

Attendance csv

Behavior csv

Scores csv

Students csv

All tables

+

29°C Sunny

Search

ENG

12:45 PM 2/19/2026



## STUDENT'S PERFORMANCE

Information



Reset



Total...

**1000**

Avg...

**1.00**

Avg % Score

**49.87**

Behavior...

**7K**

**Section**

☐ A

☐ B

☐ C

**Term**

☐ Term 1

☐ Term 2

☐ Term 3

**Subject**

☐ English

**Class**


☐ 1



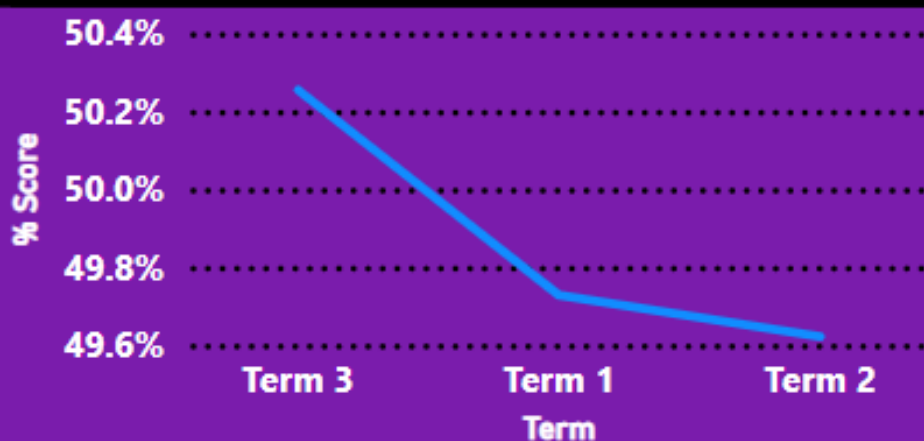
- ☐ Geography
- ☐ History
- ☐ Math
- ☐ Science

- ☐ 2
- ☐ 3
- ☐ 4
- ☐ 5

### Average Score by Subject and Class



### % Score by Term

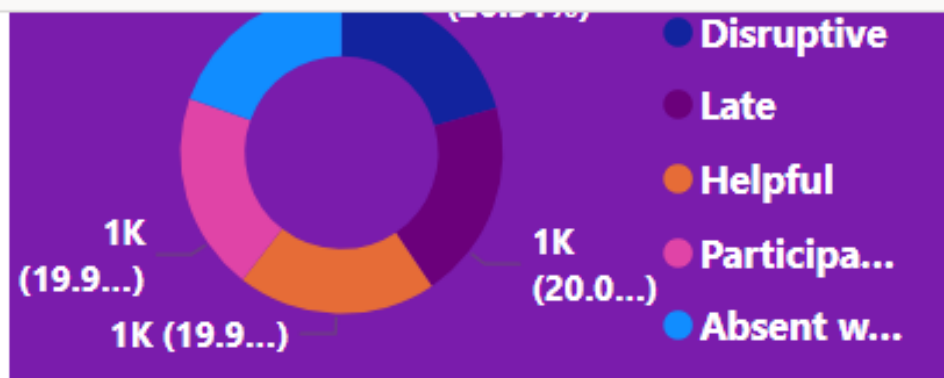


### Behavior Count by BehaviorType

1K (19 )

1K

BehaviorTy...



Name	Subject	Sum of Scores
Zachary Martinez	English	3
Zachary Martinez	Geography	4
Zachary Martinez	History	1
Zachary Martinez	Math	1
Zachary Martinez	Science	
Zachary Gomez	English	5
Zachary Gomez	Geography	3
Zachary Gomez	History	1
Zachary Gomez	Math	2
Zachary Gomez	Science	2
<b>Total</b>		<b>14960</b>