

Cucumber Report

Nov 29, 2022, 12:47:08 AM

Start : Nov 29, 12:46:55.261 AM

End : Nov 29, 12:46:56.266 AM

Duration : 1.005 s

Features

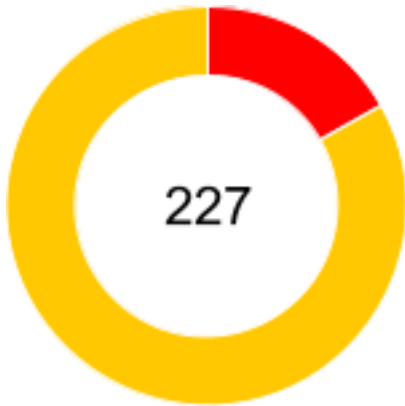
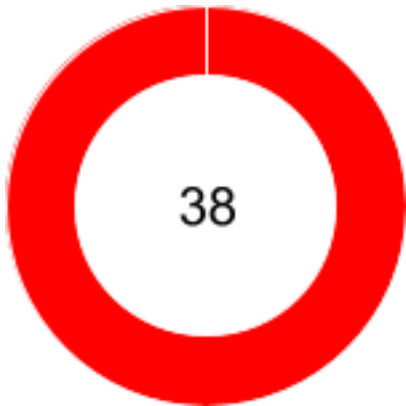
Scenarios

Steps

PASSED - 0
FAILED - 1
SKIPPED - 0

PASSED - 0
FAILED - 38
SKIPPED - 0

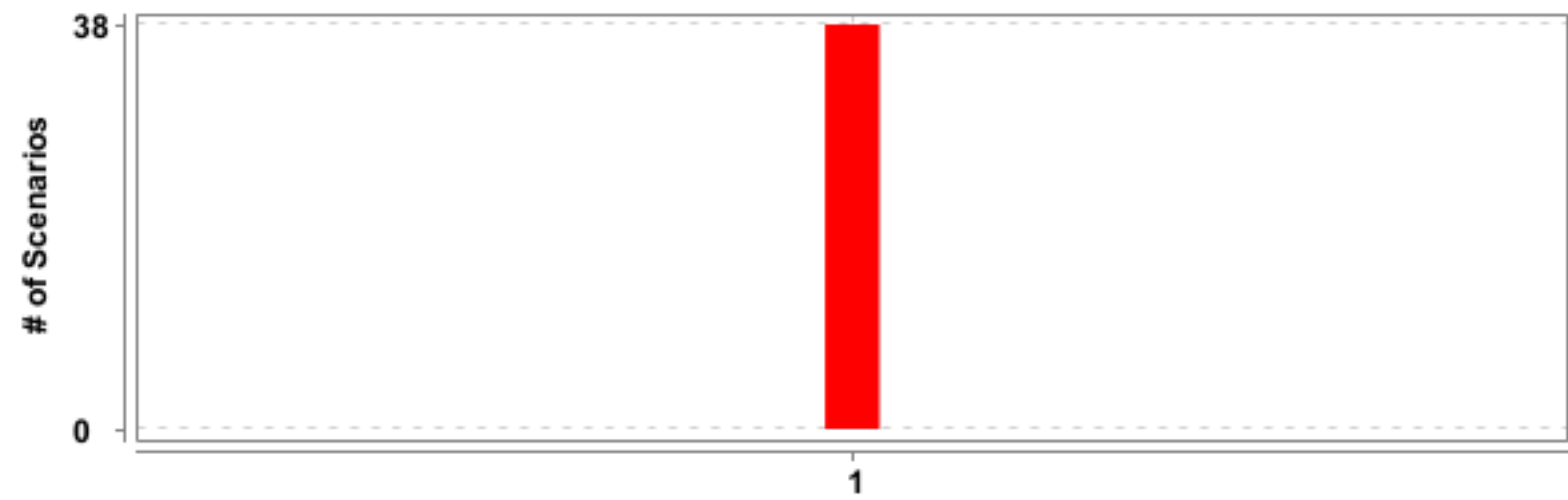
PASSED - 0
FAILED - 38
SKIPPED - 189



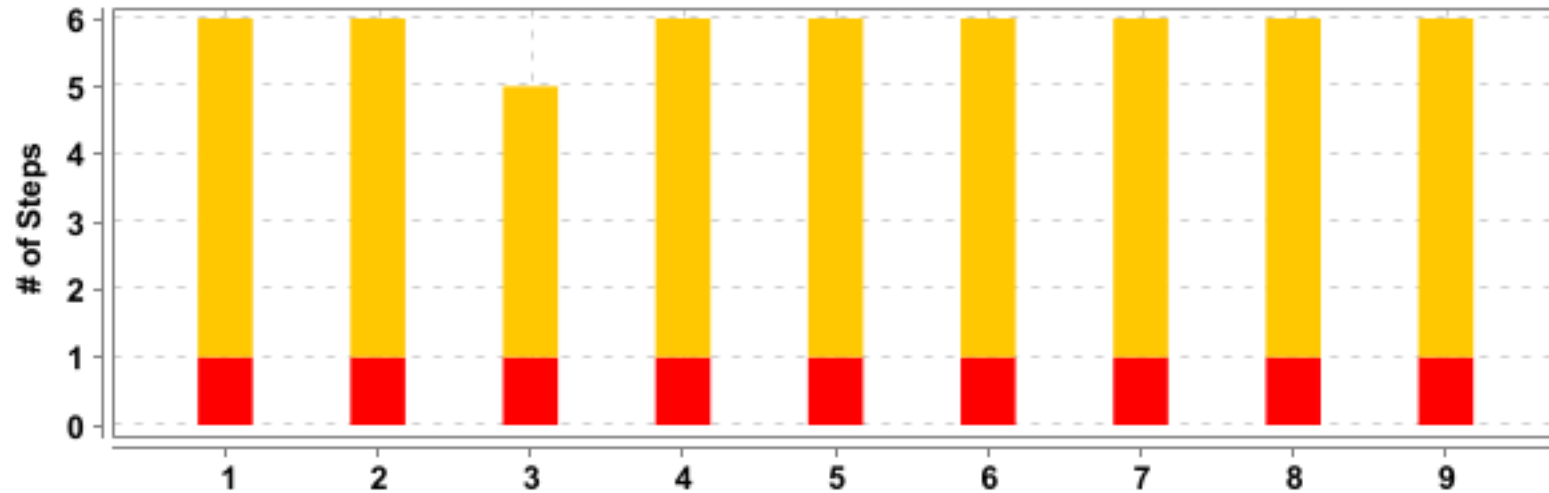
Feature		Scenario				Step			
Name	Duration	T	P	F	S	T	P	F	S
<u>Manage Assignment Page</u>	1.005 s	38	0	38	0	227	0	38	189

Tag	Scenario				Feature			
Name	T	P	F	S	T	P	F	S
@Assignment	38	0	38	0	1	0	1	0
@Headervalidation	1	0	1	0	1	0	1	0
@Footervalidation	1	0	1	0	1	0	1	0
@paginator	1	0	1	0	1	0	1	0
@paginatornext	1	0	1	0	1	0	1	0
@paginatorprevious	1	0	1	0	1	0	1	0
@tag7	1	0	1	0	1	0	1	0
@tag8	1	0	1	0	1	0	1	0
@tag9	1	0	1	0	1	0	1	0
@tag10	1	0	1	0	1	0	1	0
@tag11	1	0	1	0	1	0	1	0
@tag12	1	0	1	0	1	0	1	0
@tag13	1	0	1	0	1	0	1	0
@tag14	1	0	1	0	1	0	1	0
@tag15	3	0	3	0	1	0	1	0
@Admin	3	0	3	0	1	0	1	0
@Nodetails	1	0	1	0	1	0	1	0

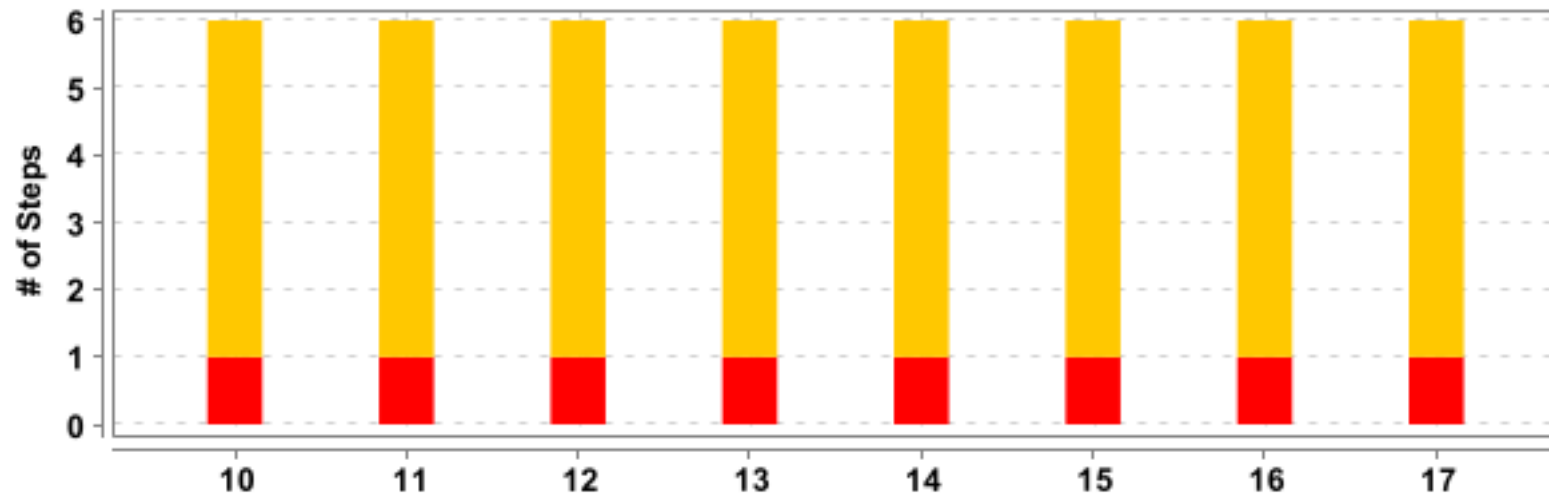
Tag	Scenario				Feature			
Name	T	P	F	S	T	P	F	S
@Alldetailsentered	1	0	1	0	1	0	1	0
@clickcancel	1	0	1	0	1	0	1	0
@Newassignmnet	1	0	1	0	1	0	1	0
@managebutton	1	0	1	0	1	0	1	0
@EditbtnValidation	1	0	1	0	1	0	1	0
@Editfunctionality	1	0	1	0	1	0	1	0
@Googleform	1	0	1	0	1	0	1	0
@tag	2	0	2	0	1	0	1	0
@staffdelete	1	0	1	0	1	0	1	0
@Staffdeleteyes	1	0	1	0	1	0	1	0
@staffdeleteno	1	0	1	0	1	0	1	0
@DeleteMultipleAssignment	1	0	1	0	1	0	1	0
@yesdelete	1	0	1	0	1	0	1	0
@nodelete	1	0	1	0	1	0	1	0
@chkbox	1	0	1	0	1	0	1	0
@leftsidechkbox	1	0	1	0	1	0	1	0



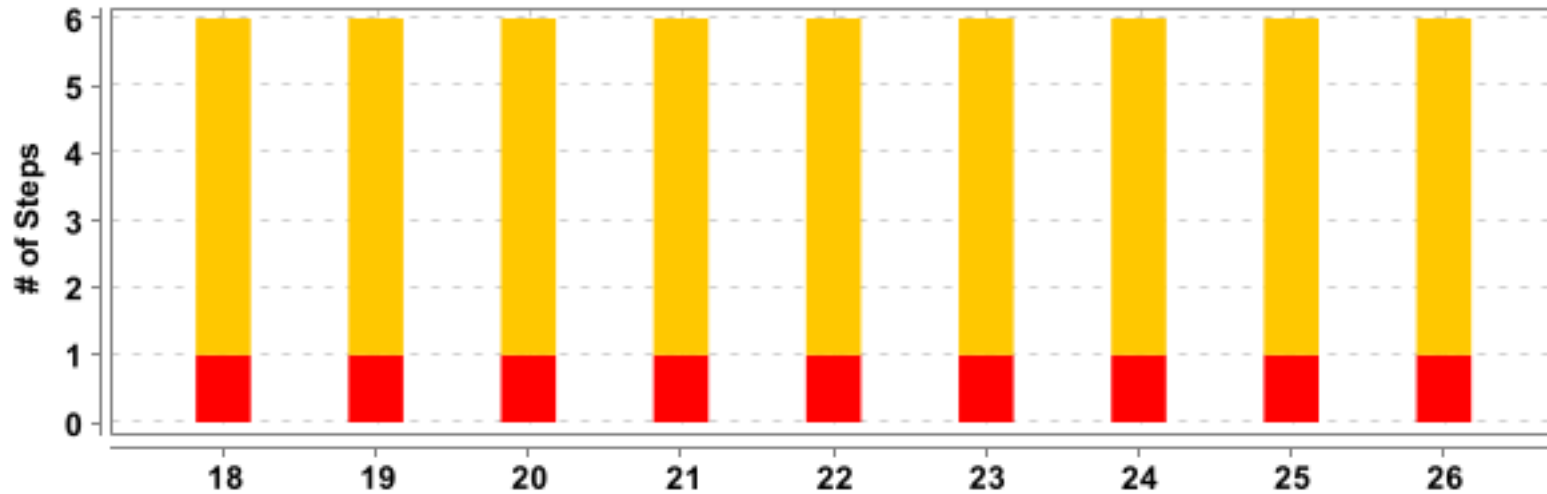
#	Feature Name	T	P	F	S	Duration
1	<u>Manage Assignment Page</u>	38	0	38	0	1.005 s



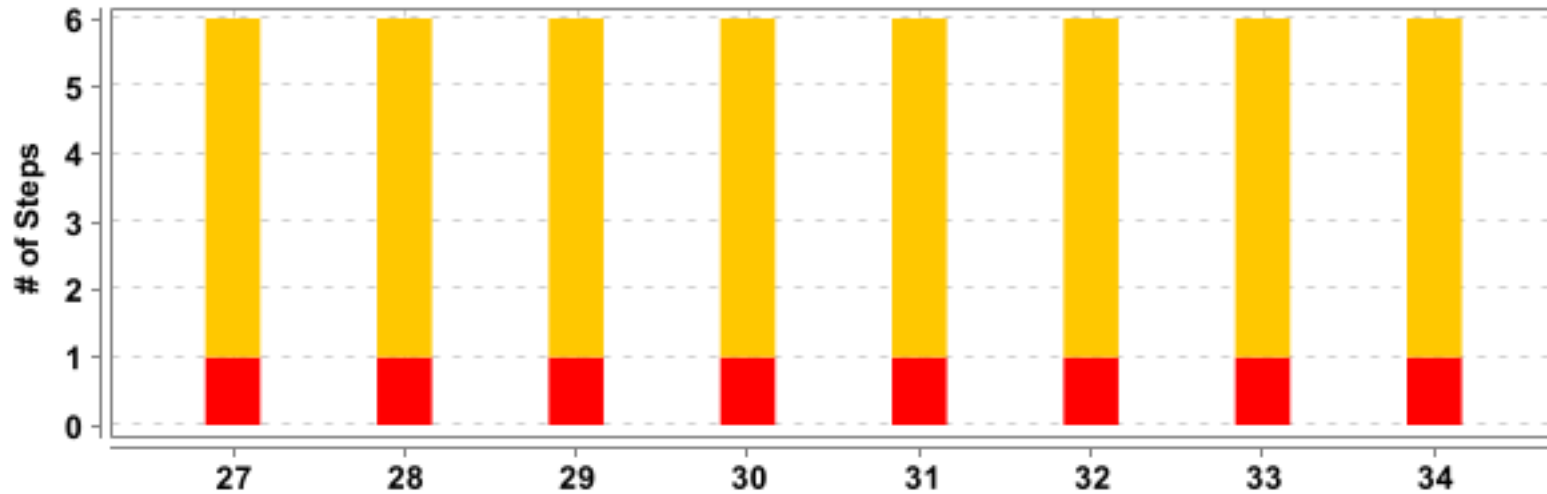
#	Feature Name	Scenario Name	T	P	F	S	Duration
1	<u>Manage Assignment Page</u>	<u>Validate Assignment Heading</u>	6	0	1	5	0.034 s
2	<u>Manage Assignment Page</u>	<u>Validate Assignment Footer</u>	6	0	1	5	0.009 s
3	<u>Manage Assignment Page</u>	<u>Validating Assignment Paginator</u>	5	0	1	4	0.008 s
4	<u>Manage Assignment Page</u>	<u>Verify paginator - next button on the assignment page</u>	6	0	1	5	0.007 s
5	<u>Manage Assignment Page</u>	<u>Verify paginator -previous button on the Assignment page</u>	6	0	1	5	0.006 s
6	<u>Manage Assignment Page</u>	<u>Verify paginator -last button on the Assignment page</u>	6	0	1	5	0.007 s
7	<u>Manage Assignment Page</u>	<u>Verify paginator -first button on the Program page</u>	6	0	1	5	0.009 s
8	<u>Manage Assignment Page</u>	<u>Validate Search Feature</u>	6	0	1	5	0.010 s
9	<u>Manage Assignment Page</u>	<u>Verify Assignment Name are displayed in Ascending order</u>	6	0	1	5	0.008 s



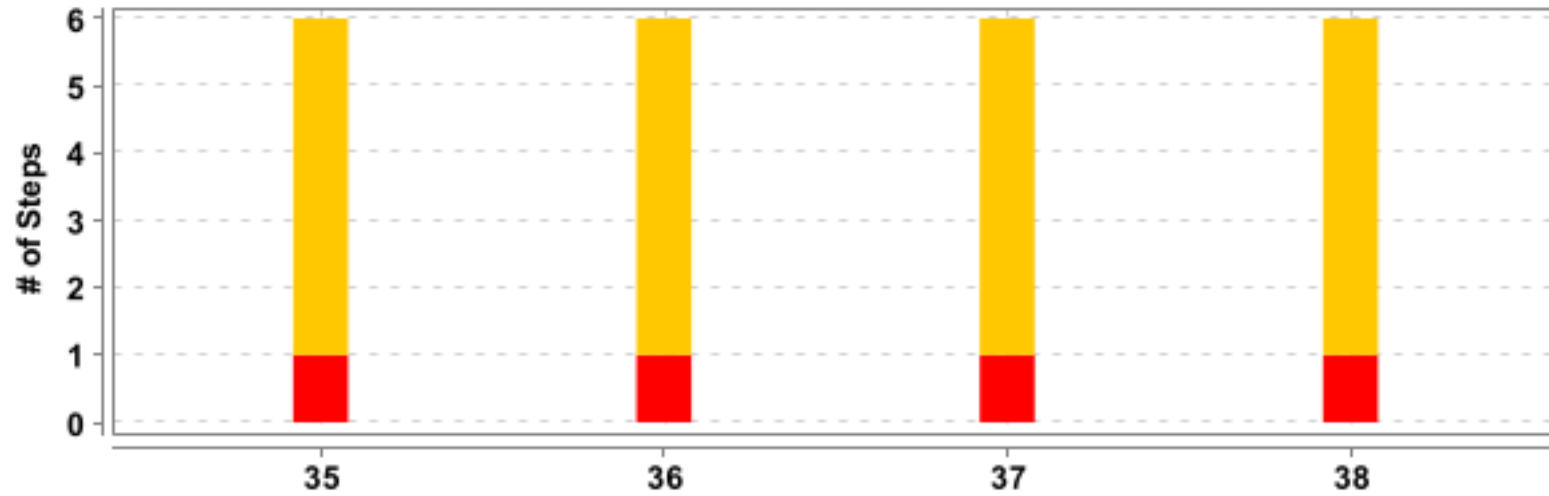
#	Feature Name	Scenario Name	T	P	F	S	Duration
10	<u>Manage Assignment Page</u>	<u>Verify Assignment Description are displayed in Ascending order</u>	6	0	1	5	0.007 s
11	<u>Manage Assignment Page</u>	<u>Verify Assignment Duedate are displayed in Ascending order</u>	6	0	1	5	0.005 s
12	<u>Manage Assignment Page</u>	<u>Verify Assignment Grade are displayed in Ascending order</u>	6	0	1	5	0.006 s
13	<u>Manage Assignment Page</u>	<u>Verify Assignment Name are displayed in Descending order</u>	6	0	1	5	0.003 s
14	<u>Manage Assignment Page</u>	<u>Verify Assignment Description are displayed in Descending order</u>	6	0	1	5	0.003 s
15	<u>Manage Assignment Page</u>	<u>Verify Assignment Duedate are displayed in Descending order</u>	6	0	1	5	0.007 s
16	<u>Manage Assignment Page</u>	<u>Verify Assignment Grade are displayed in Descending order</u>	6	0	1	5	0.004 s
17	<u>Manage Assignment Page</u>	<u>Validate Add New Assignment button</u>	6	0	1	5	0.003 s



#	Feature Name	Scenario Name	T	P	F	S	Duration
18	<u>Manage Assignment Page</u>	<u>No details Entered in Assignment Details window</u>	6	0	1	5	0.003 s
19	<u>Manage Assignment Page</u>	<u>Staff Validate Assignment Details window with entering all fields</u>	6	0	1	5	0.007 s
20	<u>Manage Assignment Page</u>	<u>Staff Click Cancel in Assignment Details window</u>	6	0	1	5	0.003 s
21	<u>Manage Assignment Page</u>	<u>validate New assignment</u>	6	0	1	5	0.006 s
22	<u>Manage Assignment Page</u>	<u>Validate Manage button in Assignment Grade</u>	6	0	1	5	0.006 s
23	<u>Manage Assignment Page</u>	<u>Staff Validates Edit button</u>	6	0	1	5	0.004 s
24	<u>Manage Assignment Page</u>	<u>Edit functionality in Assignment page</u>	6	0	1	5	0.004 s
25	<u>Manage Assignment Page</u>	<u>User/staff clicks Assignment Name</u>	6	0	1	5	0.003 s
26	<u>Manage Assignment Page</u>	<u>Admin clicks Assignment Name</u>	6	0	1	5	0.003 s





#	Feature Name	Scenario Name	T	P	F	S	Duration
27	<u>Manage Assignment Page</u>	<u>User/Staff validate assignment Google form with entering all fields</u>	6	0	1	5	0.003 s
28	<u>Manage Assignment Page</u>	<u>User/Staff validate assignment Google form leaving empty</u>	6	0	1	5	0.004 s
29	<u>Manage Assignment Page</u>	<u>User/Staff Validate Assignment google form after clicking clear button</u>	6	0	1	5	0.003 s
30	<u>Manage Assignment Page</u>	<u>Staff clicks delete button</u>	6	0	1	5	0.004 s
31	<u>Manage Assignment Page</u>	<u>Staff click Yes in Delete confirmation window</u>	6	0	1	5	0.002 s
32	<u>Manage Assignment Page</u>	<u>Staff clicks No button in Delete confirmation window</u>	6	0	1	5	0.002 s
33	<u>Manage Assignment Page</u>	<u>Staff validate delete button on the top left</u>	6	0	1	5	0.002 s
34	<u>Manage Assignment Page</u>	<u>Staff click Yes in Delete confirmation window</u>	6	0	1	5	0.006 s

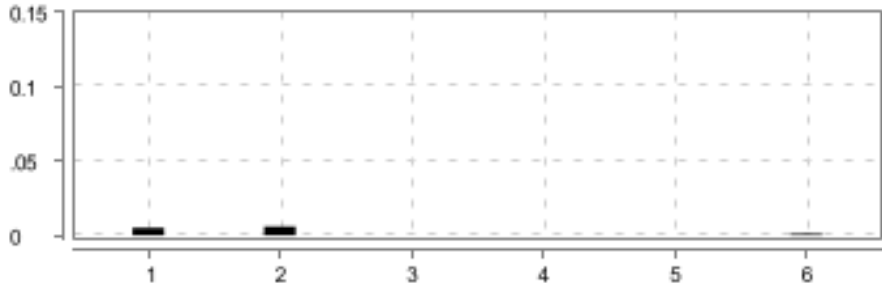



#	Feature Name	Scenario Name	T	P	F	S	Duration
35	<u>Manage Assignment Page</u>	<u>Staff click No in Delete confirmation window</u>	6	0	1	5	0.003 s
36	<u>Manage Assignment Page</u>	<u>User/Staff validate individual checkbox</u>	6	0	1	5	0.002 s
37	<u>Manage Assignment Page</u>	<u>Admin validate individual checkbox</u>	6	0	1	5	0.003 s
38	<u>Manage Assignment Page</u>	<u>User/Staff validate check box on the left side to the Assignment Name</u>	6	0	1	5	0.003 s

Manage Assignment Page

FAILED	DURATION - 1.005 s	Scenarios Total - 38 Pass - 0 Fail - 38 Skip - 0		Steps Total - 227 Pass - 0 Fail - 38 Skip - 189	
/ 12:46:55.261 AM // 12:46:56.266 AM /					

Validate Assignment Heading

FAILED	DURATION - 0.034 s		Steps Total - 6 Pass - 0 Fail - 1 Skip - 5	
/ 12:46:55.268 AM // 12:46:55.302 AM /				
Manage Assignment Page				
@Assignment @Headervalidation				

#	Step / Hook Details	Status	Duration
1	Given User is on LMS website	FAILED	0.005 s
	Step undefined		
2	When User enters username and password credentials	SKIPPED	0.006 s
	lms lms@123		
3	Then user lands on Home page	SKIPPED	0.000 s
4	Given User is logged on to LMS website	SKIPPED	0.000 s
5	When User Clicks on assignment page	SKIPPED	0.000 s
6	Then User should see a Header "Manage Assignment"	SKIPPED	0.001 s

Validate Assignment Footer

FAILED	DURATION - 0.009 s		Steps Total - 6 Pass - 0 Fail - 1 Skip - 5	
/ 12:46:55.394 AM // 12:46:55.403 AM /				
Manage Assignment Page				
@Assignment @Footervalidation				

#	Step / Hook Details	Status	Duration
1	Given User is on LMS website Step undefined	FAILED	0.001 s
2	When User enters username and password credentials lms lms@123	SKIPPED	0.001 s
3	Then user lands on Home page	SKIPPED	0.000 s
4	Given User is logged on to LMS website	SKIPPED	0.000 s
5	When User Clicks on assignment page	SKIPPED	0.001 s
6	Then User should see a Footer text "In Total there are 3 assignments"	SKIPPED	0.001 s

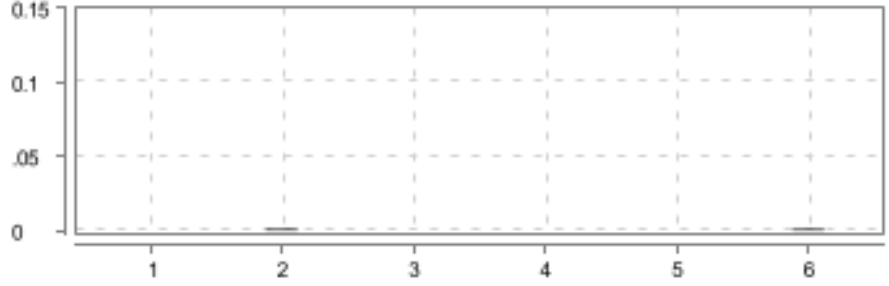

Validating Assignment Paginator

FAILED	DURATION - 0.008 s		Steps Total - 5 Pass - 0 Fail - 1 Skip - 4	
/ 12:46:55.421 AM // 12:46:55.429 AM /				
Manage Assignment Page				
@Assignment @paginator				

#	Step / Hook Details	Status	Duration
1	Given User is on LMS website Step undefined	FAILED	0.001 s
2	When User enters username and password credentials lms lms@123	SKIPPED	0.001 s

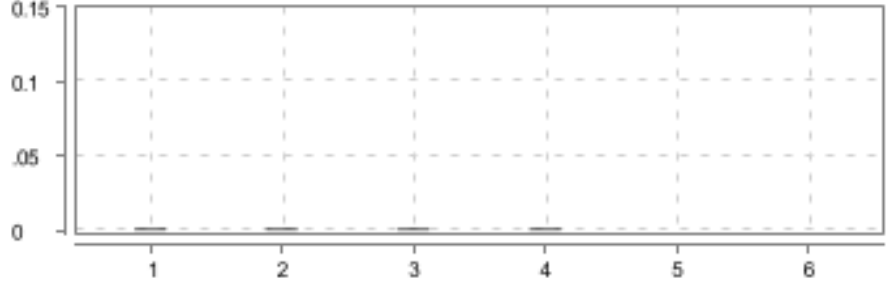

#	Step / Hook Details	Status	Duration
3	Then user lands on Home page	SKIPPED	0.000 s
4	When User Clicks on assignment page	SKIPPED	0.001 s
5	Then User should see a Paginator text "Showing 1 to 3 of entries"	SKIPPED	0.000 s

Verify paginator - next button on the assignment page

FAILED	DURATION - 0.007 s		Steps Total - 6 Pass - 0 Fail - 1 Skip - 5	
/ 12:46:55.451 AM // 12:46:55.458 AM /				
Manage Assignment Page				
@Assignment @paginatornext				

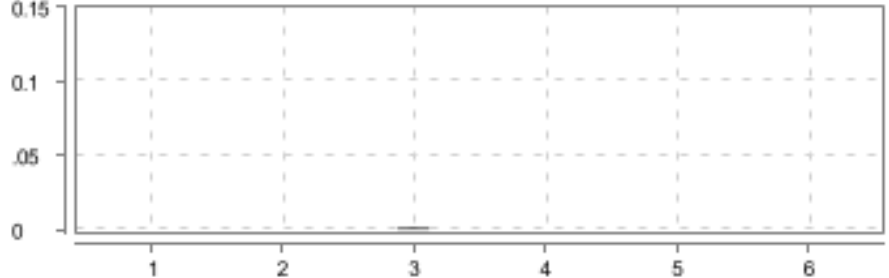

#	Step / Hook Details	Status	Duration
1	Given User is on LMS website	FAILED	0.000 s
	Step undefined		
2	When User enters username and password credentials	SKIPPED	0.001 s
	lms lms@123		
3	Then user lands on Home page	SKIPPED	0.000 s
4	Given User is on Assignment page	SKIPPED	0.000 s
5	When User Clicks on Enabled paginator-next button	SKIPPED	0.000 s
6	Then User Should be navigated to next page	SKIPPED	0.001 s

Verify paginator -previous button on the Assignment page

FAILED	DURATION - 0.006 s		Steps Total - 6 Pass - 0 Fail - 1 Skip - 5	
/ 12:46:55.480 AM // 12:46:55.486 AM /				
Manage Assignment Page				
@Assignment @paginatorprevious				

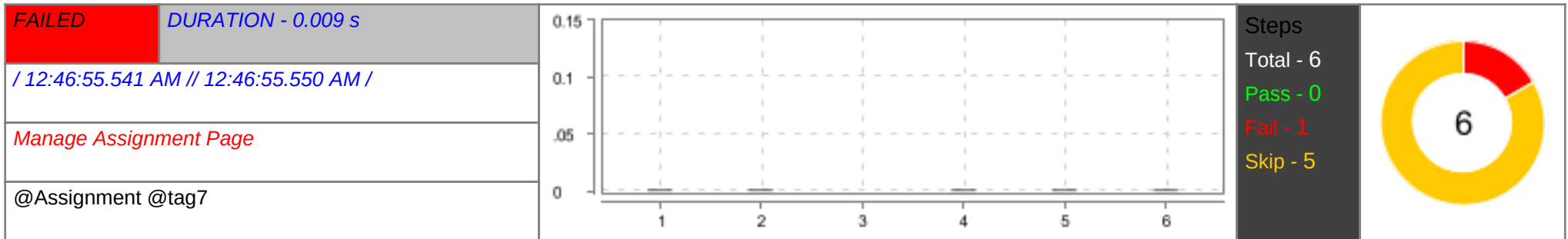
#	Step / Hook Details	Status	Duration
1	Given User is on LMS website <i>Step undefined</i>	FAILED	0.001 s
2	When User enters username and password credentials lms lms@123	SKIPPED	0.001 s
3	Then user lands on Home page	SKIPPED	0.001 s
4	Given User is on Assignment page	SKIPPED	0.001 s
5	When User Clicks on Enabled paginator-next button	SKIPPED	0.000 s
6	Then User Should be navigated to previous page	SKIPPED	0.000 s

Verify paginator -last button on the Assignment page

FAILED	DURATION - 0.007 s		Steps Total - 6 Pass - 0 Fail - 1 Skip - 5	
/ 12:46:55.509 AM // 12:46:55.516 AM /				
Manage Assignment Page				
@Assignment				

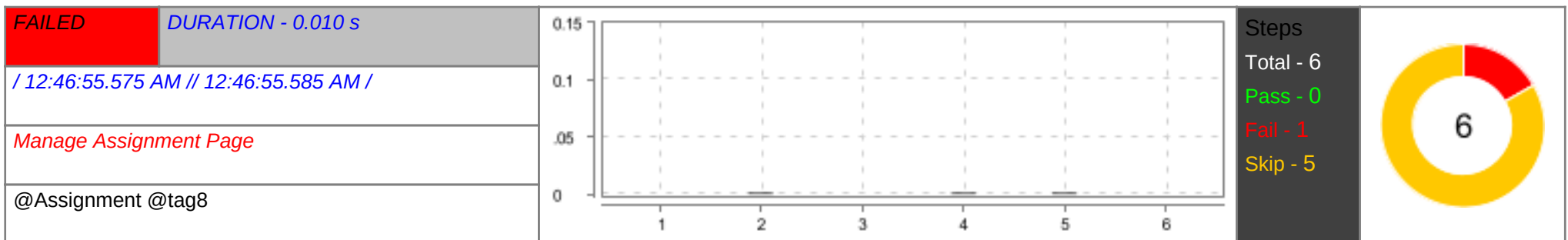
#	Step / Hook Details	Status	Duration
1	Given User is on LMS website <i>Step undefined</i>	FAILED	0.000 s
2	When User enters username and password credentials lms lms@123	SKIPPED	0.000 s
3	Then user lands on Home page	SKIPPED	0.001 s
4	Given User is on Assignment page	SKIPPED	0.000 s
5	When User Clicks on Enabled paginator-next button	SKIPPED	0.000 s
6	Then User Should be navigated to Last page	SKIPPED	0.000 s

Verify paginator -first button on the Program page



#	Step / Hook Details	Status	Duration
1	Given User is on LMS website Step undefined	FAILED	0.001 s
2	When User enters username and password credentials lms lms@123	SKIPPED	0.001 s
3	Then user lands on Home page	SKIPPED	0.000 s
4	Given User is on Assignment page	SKIPPED	0.001 s
5	When User Clicks on Enabled paginator-next button	SKIPPED	0.001 s
6	Then User Should be navigated to First page	SKIPPED	0.001 s

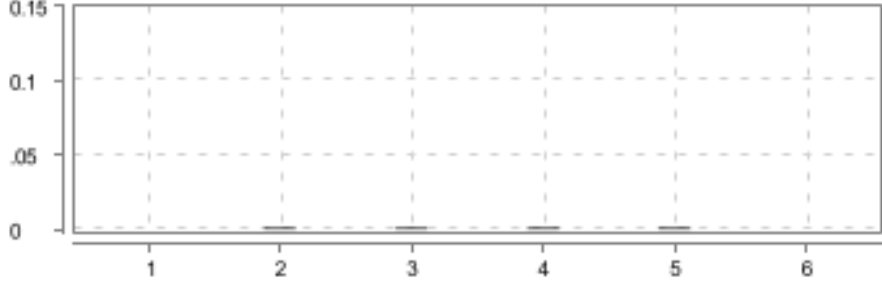

Validate Search Feature



#	Step / Hook Details	Status	Duration
1	Given User is on LMS website Step undefined	FAILED	0.000 s
2	When User enters username and password credentials lms lms@123	SKIPPED	0.001 s

#	Step / Hook Details	Status	Duration
3	Then user lands on Home page	SKIPPED	0.000 s
4	Given User is logged on to LMS website	SKIPPED	0.001 s
5	When User clicks Search bar after entering Assignment name	SKIPPED	0.001 s
6	Then The requested assignment details should be displayed	SKIPPED	0.000 s

Verify Assignment Name are displayed in Ascending order

FAILED	DURATION - 0.008 s		Steps Total - 6 Pass - 0 Fail - 1 Skip - 5	
/ 12:46:55.611 AM // 12:46:55.619 AM /				
Manage Assignment Page				
@Assignment @tag9				

#	Step / Hook Details	Status	Duration
1	Given User is on LMS website	FAILED	0.000 s
	Step undefined		
2	When User enters username and password credentials	SKIPPED	0.001 s
	lms lms@123		
3	Then user lands on Home page	SKIPPED	0.001 s
4	Given User is on Assignment page	SKIPPED	0.001 s
5	When User Clicks on Assignment Name Ascending Arrow	SKIPPED	0.001 s
6	Then User should see the Assignment Name displayed in Ascending order	SKIPPED	0.000 s

Verify Assignment Description are displayed in Ascending order

FAILED	DURATION - 0.007 s		Steps Total - 6 Pass - 0 Fail - 1 Skip - 5	
/ 12:46:55.640 AM // 12:46:55.647 AM /				
Manage Assignment Page				
@Assignment @tag10				

#	Step / Hook Details	Status	Duration
1	Given User is on LMS website	FAILED	0.001 s
	Step undefined		
2	When User enters username and password credentials	SKIPPED	0.001 s
	lms lms@123		
3	Then user lands on Home page	SKIPPED	0.001 s
4	Given User is on Assignment page	SKIPPED	0.001 s
5	When User Clicks on Assignment Description Ascending Arrow	SKIPPED	0.000 s
6	Then User should see the Assignment Description displayed in Ascending order	SKIPPED	0.002 s

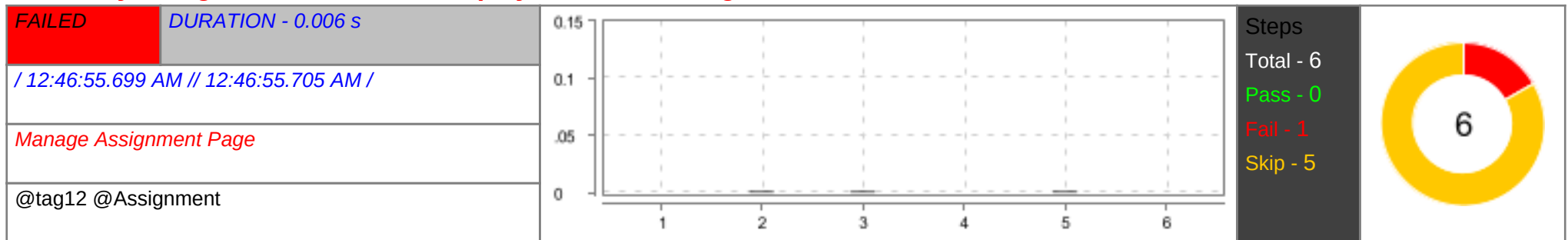
Verify Assignment Due date are displayed in Ascending order

FAILED	DURATION - 0.005 s		Steps Total - 6 Pass - 0 Fail - 1 Skip - 5	
/ 12:46:55.673 AM // 12:46:55.678 AM /				
Manage Assignment Page				
@Assignment @tag11				

#	Step / Hook Details	Status	Duration
1	Given User is on LMS website	FAILED	0.001 s
	Step undefined		
2	When User enters username and password credentials	SKIPPED	0.001 s
	lms lms@123		

#	Step / Hook Details	Status	Duration
3	Then user lands on Home page	SKIPPED	0.000 s
4	Given User is on Assignment page	SKIPPED	0.000 s
5	When User Clicks on Assignment Due Date Ascending Arrow	SKIPPED	0.000 s
6	Then User should see the Assignment Due Date displayed in Ascending order	SKIPPED	0.001 s

Verify Assignment Grade are displayed in Ascending order



#	Step / Hook Details	Status	Duration
1	Given User is on LMS website	FAILED	0.000 s
	Step undefined		
2	When User enters username and password credentials	SKIPPED	0.001 s
	lms lms@123		
3	Then user lands on Home page	SKIPPED	0.001 s
4	Given User is on Assignment page	SKIPPED	0.000 s
5	When User Clicks on Assignment Grade Ascending Arrow	SKIPPED	0.001 s
6	Then User should see the Assignment Grade displayed in Ascending order	SKIPPED	0.000 s

Verify Assignment Name are displayed in Descending order

FAILED	DURATION - 0.003 s		Steps Total - 6 Pass - 0 Fail - 1 Skip - 5	
/ 12:46:55.735 AM // 12:46:55.738 AM /				
Manage Assignment Page				
@tag13 @Assignment				

#	Step / Hook Details	Status	Duration
1	Given User is on LMS website Step undefined	FAILED	0.000 s
2	When User enters username and password credentials lms lms@123	SKIPPED	0.001 s
3	Then user lands on Home page	SKIPPED	0.001 s
4	Given User is on Assignment page	SKIPPED	0.000 s
5	When User Clicks on Assignment Name Descending Arrow	SKIPPED	0.000 s
6	Then User should see the Assignment Name displayed in Descending order	SKIPPED	0.000 s

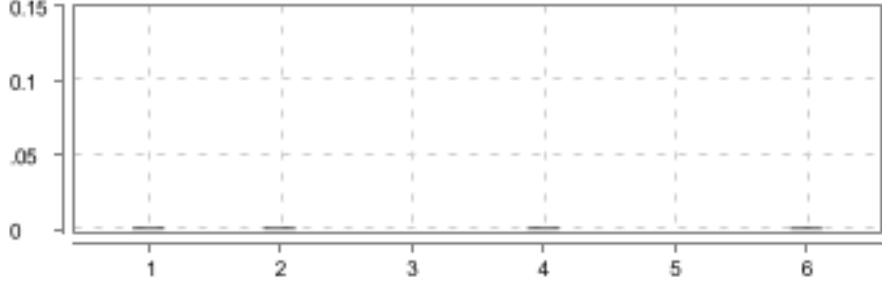

Verify Assignment Description are displayed in Descending order

FAILED	DURATION - 0.003 s		Steps Total - 6 Pass - 0 Fail - 1 Skip - 5	
/ 12:46:55.757 AM // 12:46:55.760 AM /				
Manage Assignment Page				
@Assignment @tag14				

#	Step / Hook Details	Status	Duration
1	Given User is on LMS website Step undefined	FAILED	0.000 s
2	When User enters username and password credentials lms lms@123	SKIPPED	0.000 s

#	Step / Hook Details	Status	Duration
3	Then user lands on Home page	SKIPPED	0.000 s
4	Given User is on Assignment page	SKIPPED	0.000 s
5	When User Clicks on Assignment Description Descending Arrow	SKIPPED	0.000 s
6	Then User should see the Assignment Description displayed in Descending order	SKIPPED	0.000 s

Verify Assignment Due date are displayed in Descending order

FAILED	DURATION - 0.007 s		Steps Total - 6 Pass - 0 Fail - 1 Skip - 5	
/ 12:46:55.777 AM // 12:46:55.784 AM /				
Manage Assignment Page				
@Assignment @tag15				

#	Step / Hook Details	Status	Duration
1	Given User is on LMS website	FAILED	0.001 s
	Step undefined		
2	When User enters username and password credentials	SKIPPED	0.001 s
	lms lms@123		
3	Then user lands on Home page	SKIPPED	0.000 s
4	Given User is on Assignment page	SKIPPED	0.001 s
5	When User Clicks on Assignment Due Date Descending Arrow	SKIPPED	0.000 s
6	Then User should see the Assignment Due Date displayed in Descending order	SKIPPED	0.001 s

Verify Assignment Grade are displayed in Descending order

FAILED	DURATION - 0.004 s		Steps Total - 6 Pass - 0 Fail - 1 Skip - 5	
/ 12:46:55.810 AM // 12:46:55.814 AM /				
Manage Assignment Page				
@Assignment @tag15				

#	Step / Hook Details	Status	Duration
1	Given User is on LMS website	FAILED	0.000 s
	Step undefined		
2	When User enters username and password credentials	SKIPPED	0.001 s
	lms lms@123		
3	Then user lands on Home page	SKIPPED	0.000 s
4	Given User is on Assignment page	SKIPPED	0.000 s
5	When User Clicks on Assignment Grade Descending Arrow	SKIPPED	0.001 s
6	Then User should see the Assignment Grade displayed in Descending order	SKIPPED	0.000 s

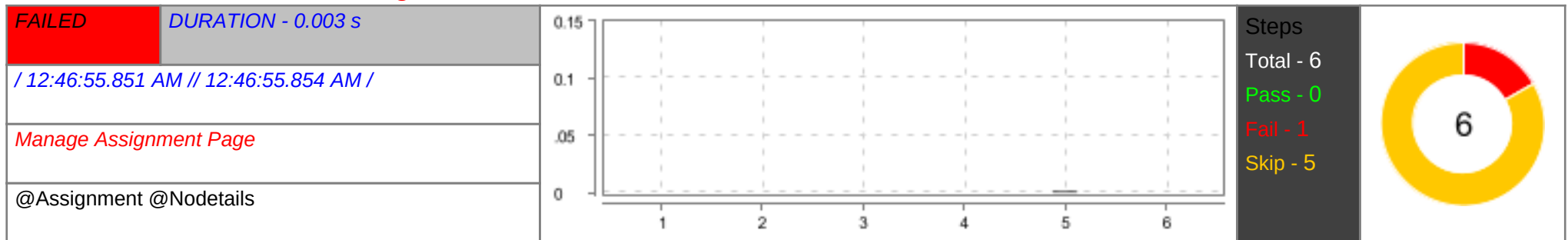
Validate Add New Assignment button

FAILED	DURATION - 0.003 s		Steps Total - 6 Pass - 0 Fail - 1 Skip - 5	
/ 12:46:55.831 AM // 12:46:55.834 AM /				
Manage Assignment Page				
@Assignment @Admin				

#	Step / Hook Details	Status	Duration
1	Given User is on LMS website	FAILED	0.000 s
	Step undefined		
2	When User enters username and password credentials	SKIPPED	0.001 s
	lms lms@123		

#	Step / Hook Details	Status	Duration
3	Then user lands on Home page	SKIPPED	0.000 s
4	Given Admin/User is on Manage Assignment page	SKIPPED	0.000 s
5	When Admin/User clicks a Add New Assignment button	SKIPPED	0.000 s
6	Then Admin/User should see a message "Staff only have access to add New Assignment"	SKIPPED	0.001 s

No details Entered in Assignment Details window



#	Step / Hook Details	Status	Duration
1	Given User is on LMS website	FAILED	0.000 s
	Step undefined		
2	When User enters username and password credentials	SKIPPED	0.000 s
	lms lms@123		
3	Then user lands on Home page	SKIPPED	0.000 s
4	Given Staff is on Assignment Details page	SKIPPED	0.000 s
5	When Staff clicks on Save after leaving all the fields empty	SKIPPED	0.001 s
6	Then Staff should see an error message "Name is required"	SKIPPED	0.000 s

Staff Validate Assignment Details window with entering all fields

FAILED	DURATION - 0.007 s		Steps Total - 6 Pass - 0 Fail - 1 Skip - 5	
/ 12:46:55.877 AM // 12:46:55.884 AM /				
Manage Assignment Page				
@Alldetailsentered @Assignment				

#	Step / Hook Details	Status	Duration
1	Given User is on LMS website	FAILED	0.000 s
	Step undefined		
2	When User enters username and password credentials	SKIPPED	0.002 s
	lms lms@123		
3	Then user lands on Home page	SKIPPED	0.001 s
4	Given Staff is on Assignment Details page	SKIPPED	0.000 s
5	When Staff enters assignment name,assignment description,assignment Grade and Duedate and clicks save	SKIPPED	0.000 s
	sdet java A 10/01/2022		
6	Then Staff should see a message "New Assignment successfully added"	SKIPPED	0.001 s

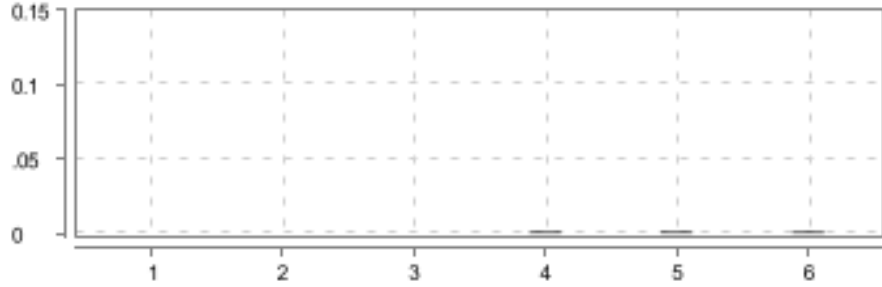

Staff Click Cancel in Assignment Details window

FAILED	DURATION - 0.003 s		Steps Total - 6 Pass - 0 Fail - 1 Skip - 5	
/ 12:46:55.902 AM // 12:46:55.905 AM /				
Manage Assignment Page				
@Assignment @clickcancel				

#	Step / Hook Details	Status	Duration
1	Given User is on LMS website	FAILED	0.001 s
	Step undefined		
2	When User enters username and password credentials	SKIPPED	0.000 s

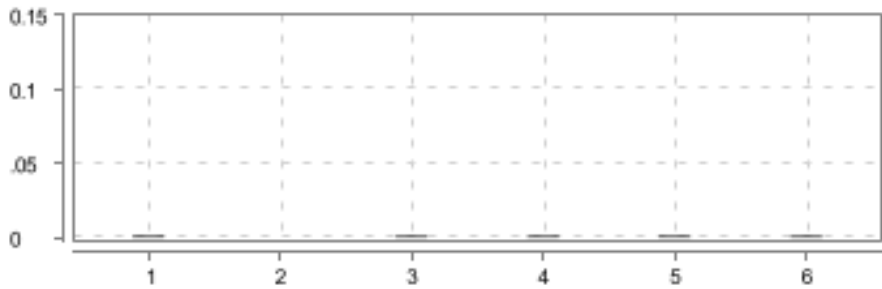

#	Step / Hook Details	Status	Duration
	lms lms@123		
3	Then user lands on Home page	SKIPPED	0.001 s
4	Given Staff is on Assignment Details page	SKIPPED	0.000 s
5	When Staff enters assignment name,assignment description,assignment Grade and Duedate and clicks cancel	SKIPPED	0.000 s
	sql Tables B 12/01/2022		
6	Then Staff should see a Assignment details window is closed	SKIPPED	0.000 s

validate New assignment

FAILED		DURATION - 0.006 s			Steps Total - 6 Pass - 0 Fail - 1 Skip - 5	
/ 12:46:55.926 AM // 12:46:55.932 AM /						
Manage Assignment Page						
@Assignment @Newassignmentnet						

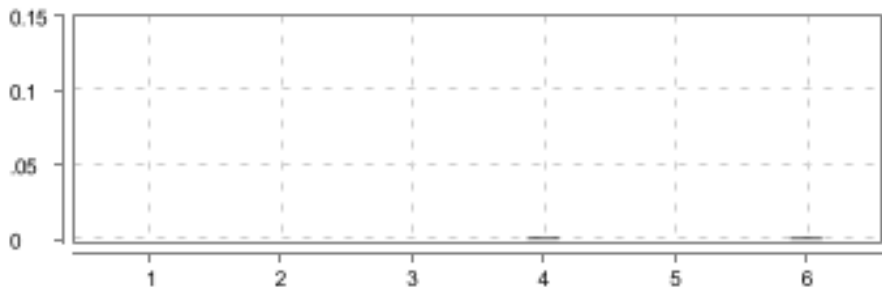

#	Step / Hook Details	Status	Duration
1	Given User is on LMS website	FAILED	0.000 s
	Step undefined		
2	When User enters username and password credentials	SKIPPED	0.000 s
	lms lms@123		
3	Then user lands on Home page	SKIPPED	0.000 s
4	Given User is on Assignment page	SKIPPED	0.001 s
5	When User clicks on Assignment	SKIPPED	0.001 s
6	Then User should see a newly added Assignment	SKIPPED	0.001 s

Validate Manage button in Assignment Grade

FAILED	DURATION - 0.006 s		Steps Total - 6 Pass - 0 Fail - 1 Skip - 5	
/ 12:46:55.951 AM // 12:46:55.957 AM /				
Manage Assignment Page				
@Assignment @managebutton				

#	Step / Hook Details	Status	Duration
1	Given User is on LMS website Step undefined	FAILED	0.001 s
2	When User enters username and password credentials lms lms@123	SKIPPED	0.000 s
3	Then user lands on Home page	SKIPPED	0.001 s
4	Given Staff is on Assignment page	SKIPPED	0.001 s
5	When Staff clicks manage button under Assignment Grade	SKIPPED	0.001 s
6	Then Staff should be navigated to Grade Window	SKIPPED	0.001 s

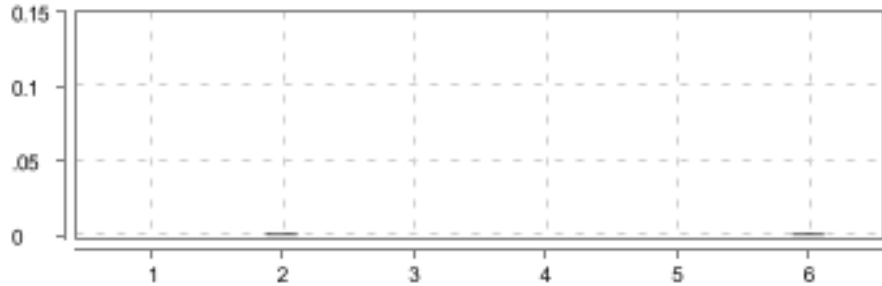

Staff Validates Edit button

FAILED	DURATION - 0.004 s		Steps Total - 6 Pass - 0 Fail - 1 Skip - 5	
/ 12:46:55.974 AM // 12:46:55.978 AM /				
Manage Assignment Page				
@Assignment @EditbtnValidation				

#	Step / Hook Details	Status	Duration
1	Given User is on LMS website Step undefined	FAILED	0.000 s
2	When User enters username and password credentials lms lms@123	SKIPPED	0.000 s

#	Step / Hook Details	Status	Duration
3	Then user lands on Home page	SKIPPED	0.000 s
4	Given Staff is on Assignment page	SKIPPED	0.001 s
5	When Staff clicks an edit Assignment button	SKIPPED	0.000 s
6	Then Staff should see a Assignment details window	SKIPPED	0.001 s

Edit functionality in Assignment page

<div>FAILED</div> <div>DURATION - 0.004 s</div>			<div>Steps</div> <div>Total - 6</div> <div>Pass - 0</div> <div>Fail - 1</div> <div>Skip - 5</div>	
/ 12:46:55.995 AM // 12:46:55.999 AM /				
Manage Assignment Page				
@Assignment @Editfunctionality				

#	Step / Hook Details	Status	Duration
1	Given User is on LMS website	FAILED	0.000 s
	Step undefined		
2	When User enters username and password credentials	SKIPPED	0.001 s
	lms lms@123		
3	Then user lands on Home page	SKIPPED	0.000 s
4	Given Staff is on Assignment page	SKIPPED	0.000 s
5	When Staff edits all the fields after clicking on Edit button	SKIPPED	0.000 s
6	Then The fields should be edited successfully	SKIPPED	0.001 s

User/staff clicks Assignment Name

FAILED	DURATION - 0.003 s		Steps Total - 6 Pass - 0 Fail - 1 Skip - 5	
/ 12:46:56.016 AM // 12:46:56.019 AM /				
Manage Assignment Page				
@Assignment @Googleform				

#	Step / Hook Details	Status	Duration
1	Given User is on LMS website Step undefined	FAILED	0.001 s
2	When User enters username and password credentials lms lms@123	SKIPPED	0.000 s
3	Then user lands on Home page	SKIPPED	0.001 s
4	Given User/Staff is on Assignment page	SKIPPED	0.000 s
5	When User/Staff clicks on Assignment Name	SKIPPED	0.000 s
6	Then User/Staff should be navigated to Assignment Google form page	SKIPPED	0.001 s

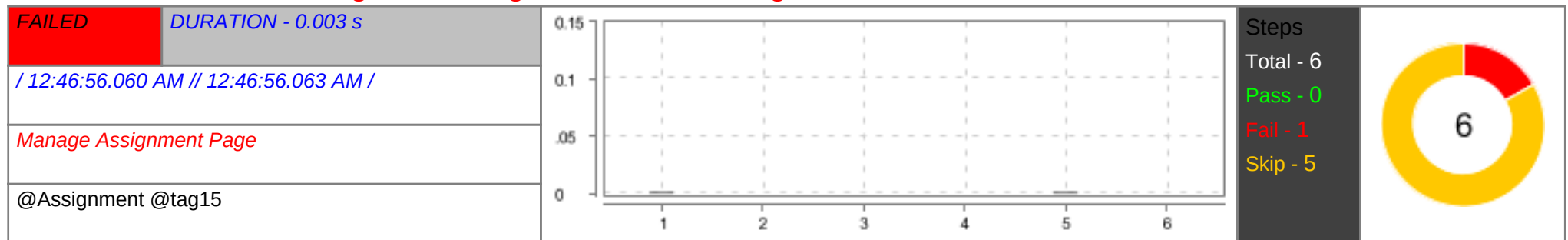
Admin clicks Assignment Name

FAILED	DURATION - 0.003 s		Steps Total - 6 Pass - 0 Fail - 1 Skip - 5	
/ 12:46:56.037 AM // 12:46:56.040 AM /				
Manage Assignment Page				
@Assignment @Admin				

#	Step / Hook Details	Status	Duration
1	Given User is on LMS website Step undefined	FAILED	0.000 s
2	When User enters username and password credentials lms lms@123	SKIPPED	0.000 s

#	Step / Hook Details	Status	Duration
3	Then user lands on Home page	SKIPPED	0.000 s
4	Given Admin is on Assignment page	SKIPPED	0.000 s
5	When Admin clicks on Assignment Name	SKIPPED	0.000 s
6	Then Admin should see a warning message "you dont have access"	SKIPPED	0.000 s

User/Staff validate assignment Google form with entering all fields



#	Step / Hook Details	Status	Duration
1	Given User is on LMS website	FAILED	0.001 s
	Step undefined		
2	When User enters username and password credentials	SKIPPED	0.000 s
	lms lms@123		
3	Then user lands on Home page	SKIPPED	0.000 s
4	Given User/Staff is on Assignment Google form page	SKIPPED	0.000 s
5	When User/Staff enters all questions and clicks save	SKIPPED	0.001 s
	kalai Ganeshan Tiger Black		
6	Then User/Staff entered google forms successfully	SKIPPED	0.000 s

User/Staff validate assignment Google form leaving empty

FAILED	DURATION - 0.004 s		Steps Total - 6 Pass - 0 Fail - 1 Skip - 5	
/ 12:46:56.080 AM // 12:46:56.084 AM /				
Manage Assignment Page				
@Assignment @tag				

#	Step / Hook Details	Status	Duration
1	Given User is on LMS website Step undefined	FAILED	0.000 s
2	When User enters username and password credentials lms lms@123	SKIPPED	0.001 s
3	Then user lands on Home page	SKIPPED	0.000 s
4	Given User/Staff is on Assignment Google form page	SKIPPED	0.000 s
5	When User/Staff clicks on submit button after leaving all questions and mail id	SKIPPED	0.000 s
6	Then User/Staff should get a warning message "Must enter the mandatory fields"	SKIPPED	0.000 s

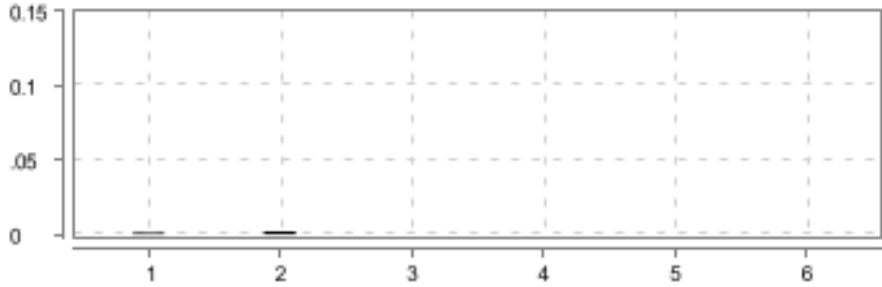

User/Staff Validate Assignment google form after clicking clear button

FAILED	DURATION - 0.003 s		Steps Total - 6 Pass - 0 Fail - 1 Skip - 5	
/ 12:46:56.102 AM // 12:46:56.105 AM /				
Manage Assignment Page				
@Assignment @tag				

#	Step / Hook Details	Status	Duration
1	Given User is on LMS website Step undefined	FAILED	0.001 s
2	When User enters username and password credentials lms lms@123	SKIPPED	0.000 s

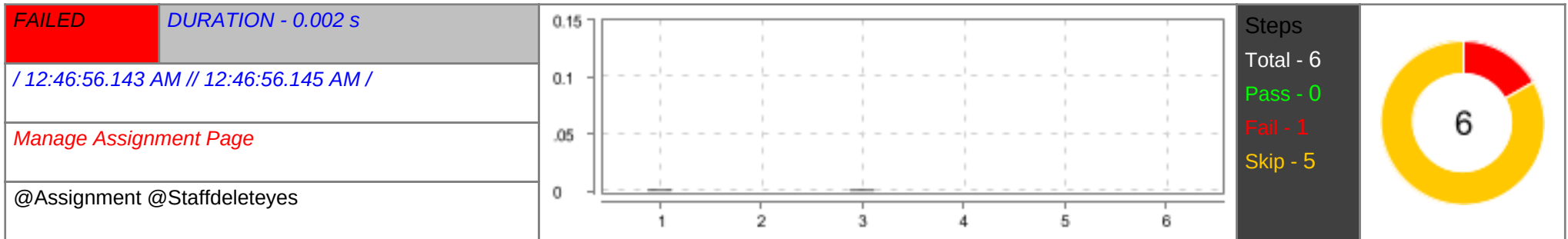
#	Step / Hook Details	Status	Duration
3	Then user lands on Home page	SKIPPED	0.001 s
4	Given User/Staff is on Assignment Google form page	SKIPPED	0.000 s
5	When User/Staff clicks clear form button after entering all questions and mail id	SKIPPED	0.000 s
6	Then The Assignment Google form cleared successfully	SKIPPED	0.000 s

Staff clicks delete button

FAILED	DURATION - 0.004 s		Steps Total - 6 Pass - 0 Fail - 1 Skip - 5	
/ 12:46:56.123 AM // 12:46:56.127 AM /				
Manage Assignment Page				
@Assignment @staffdelete				

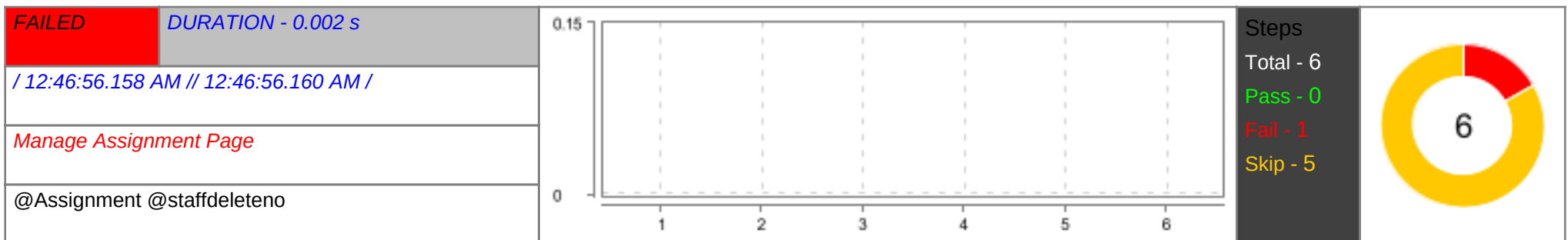
#	Step / Hook Details	Status	Duration
1	Given User is on LMS website	FAILED	0.001 s
	Step undefined		
2	When User enters username and password credentials	SKIPPED	0.002 s
	lms lms@123		
3	Then user lands on Home page	SKIPPED	0.000 s
4	Given Staff is on Manage Assignment page	SKIPPED	0.000 s
5	When Staff clicks on delete button on the right side	SKIPPED	0.000 s
6	Then Staff should see a Delete Confirmation window	SKIPPED	0.000 s

Staff click Yes in Delete confirmation window



#	Step / Hook Details	Status	Duration
1	Given User is on LMS website	FAILED	0.001 s
	Step undefined		
2	When User enters username and password credentials	SKIPPED	0.000 s
	lms lms@123		
3	Then user lands on Home page	SKIPPED	0.001 s
4	Given Staff is on Delete Confirmation window	SKIPPED	0.000 s
5	When Staff clicks Yes	SKIPPED	0.000 s
6	Then Staff Should see "Assignment Deleted Successfully"	SKIPPED	0.000 s

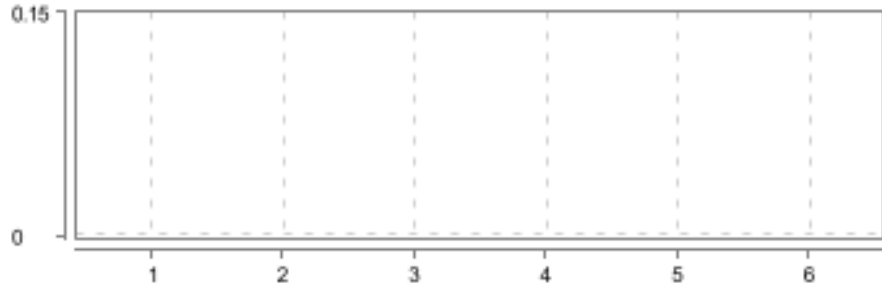

Staff clicks No button in Delete confirmation window



#	Step / Hook Details	Status	Duration
1	Given User is on LMS website	FAILED	0.000 s
	Step undefined		
2	When User enters username and password credentials	SKIPPED	0.000 s
	lms lms@123		

#	Step / Hook Details	Status	Duration
3	Then user lands on Home page	SKIPPED	0.000 s
4	Given Staff is on Delete Confirmation window	SKIPPED	0.000 s
5	When Staff clicks No	SKIPPED	0.000 s
6	Then Confirmation delete window should be closed successfully	SKIPPED	0.000 s

Staff validate delete button on the top left

<div>FAILED</div> <div>DURATION - 0.002 s</div>			<div>Steps</div> <div>Total - 6</div> <div>Pass - 0</div> <div>Fail - 1</div> <div>Skip - 5</div>	
/ 12:46:56.176 AM // 12:46:56.178 AM /				
Manage Assignment Page				
@Assignment @DeleteMultipleAssignment				

#	Step / Hook Details	Status	Duration
1	Given User is on LMS website	FAILED	0.000 s
	Step undefined		
2	When User enters username and password credentials	SKIPPED	0.000 s
	lms lms@123		
3	Then user lands on Home page	SKIPPED	0.000 s
4	Given Staff is on Manage Assignment page	SKIPPED	0.000 s
5	When Staff clicks delete button on the top aftr selecting multiple checkbox	SKIPPED	0.000 s
6	Then Staff should see a Delete confirm window	SKIPPED	0.000 s

Staff click Yes in Delete confirmation window

FAILED	DURATION - 0.006 s		Steps Total - 6 Pass - 0 Fail - 1 Skip - 5	
/ 12:46:56.193 AM // 12:46:56.199 AM /				
Manage Assignment Page				
@Assignment @yesdelete				

#	Step / Hook Details	Status	Duration
1	Given User is on LMS website Step undefined	FAILED	0.000 s
2	When User enters username and password credentials lms lms@123	SKIPPED	0.000 s
3	Then user lands on Home page	SKIPPED	0.000 s
4	Given Staff is on Delete Confirmation window	SKIPPED	0.000 s
5	When Staff clicks Yes	SKIPPED	0.000 s
6	Then All Assignments are deleted Successfully	SKIPPED	0.000 s

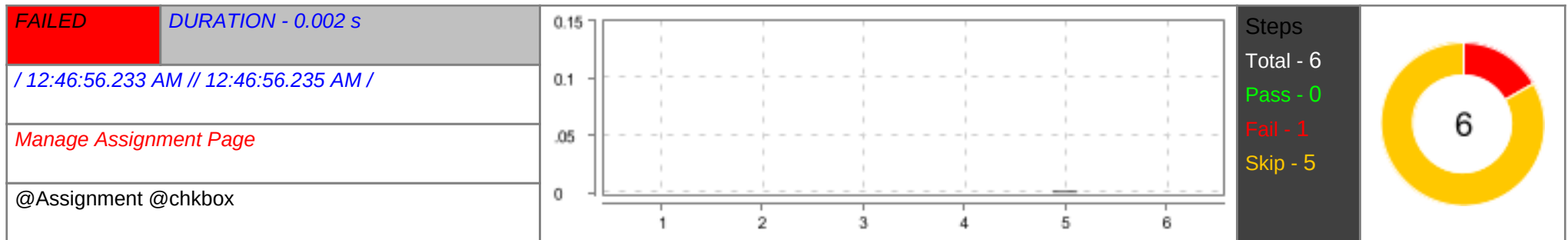
Staff click No in Delete confirmation window

FAILED	DURATION - 0.003 s		Steps Total - 6 Pass - 0 Fail - 1 Skip - 5	
/ 12:46:56.217 AM // 12:46:56.220 AM /				
Manage Assignment Page				
@nodelete @Assignment				

#	Step / Hook Details	Status	Duration
1	Given User is on LMS website Step undefined	FAILED	0.001 s
2	When User enters username and password credentials lms lms@123	SKIPPED	0.000 s

#	Step / Hook Details	Status	Duration
3	Then user lands on Home page	SKIPPED	0.000 s
4	Given Staff is on Delete Confirmation window	SKIPPED	0.000 s
5	When Staff clicks No	SKIPPED	0.000 s
6	Then Confirmation delete window should be closed successfully	SKIPPED	0.000 s

User/Staff validate individual checkbox



#	Step / Hook Details	Status	Duration
1	Given User is on LMS website	FAILED	0.000 s
	Step undefined		
2	When User enters username and password credentials	SKIPPED	0.000 s
	lms lms@123		
3	Then user lands on Home page	SKIPPED	0.000 s
4	Given User/Staff is on Assignments page	SKIPPED	0.000 s
5	When User/Staff clicks individual checkbox button	SKIPPED	0.001 s
6	Then User/Staff should see a delete button on the top left	SKIPPED	0.000 s

Admin validate individual checkbox

FAILED	DURATION - 0.003 s		Steps Total - 6 Pass - 0 Fail - 1 Skip - 5	
/ 12:46:56.245 AM // 12:46:56.248 AM /				
Manage Assignment Page				
@Assignment @Admin				

#	Step / Hook Details	Status	Duration
1	Given User is on LMS website Step undefined	FAILED	0.000 s
2	When User enters username and password credentials lms lms@123	SKIPPED	0.000 s
3	Then user lands on Home page	SKIPPED	0.000 s
4	Given Admin is on Manage Assignment page	SKIPPED	0.000 s
5	When Admin clicks individual checkbox button	SKIPPED	0.000 s
6	Then Admin should see a warning message "Admin dont have access "	SKIPPED	0.001 s

User/Staff validate check box on the left side to the Assignment Name

FAILED	DURATION - 0.003 s		Steps Total - 6 Pass - 0 Fail - 1 Skip - 5	
/ 12:46:56.263 AM // 12:46:56.266 AM /				
Manage Assignment Page				
@Assignment @leftsidechkbox				

#	Step / Hook Details	Status	Duration
1	Given User is on LMS website Step undefined	FAILED	0.000 s
2	When User enters username and password credentials lms lms@123	SKIPPED	0.000 s

#	Step / Hook Details	Status	Duration
3	Then user lands on Home page	SKIPPED	0.000 s
4	Given User/Staff is on Manage Assignment page	SKIPPED	0.000 s
5	When User/Staff clicks check box on the left side to the Assignment Name	SKIPPED	0.000 s
6	Then User/Staff should see a enabled delete button on the top left	SKIPPED	0.000 s