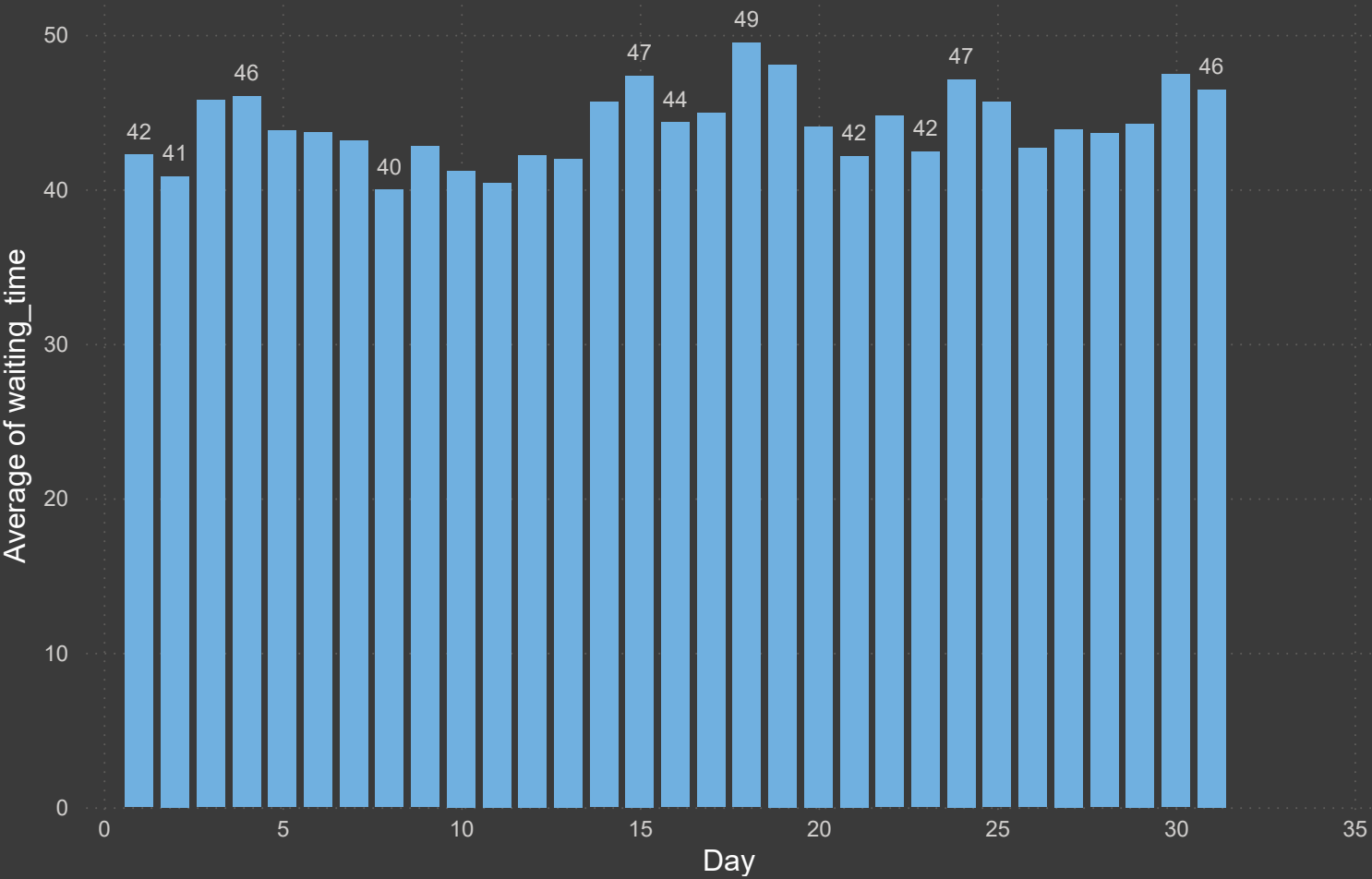




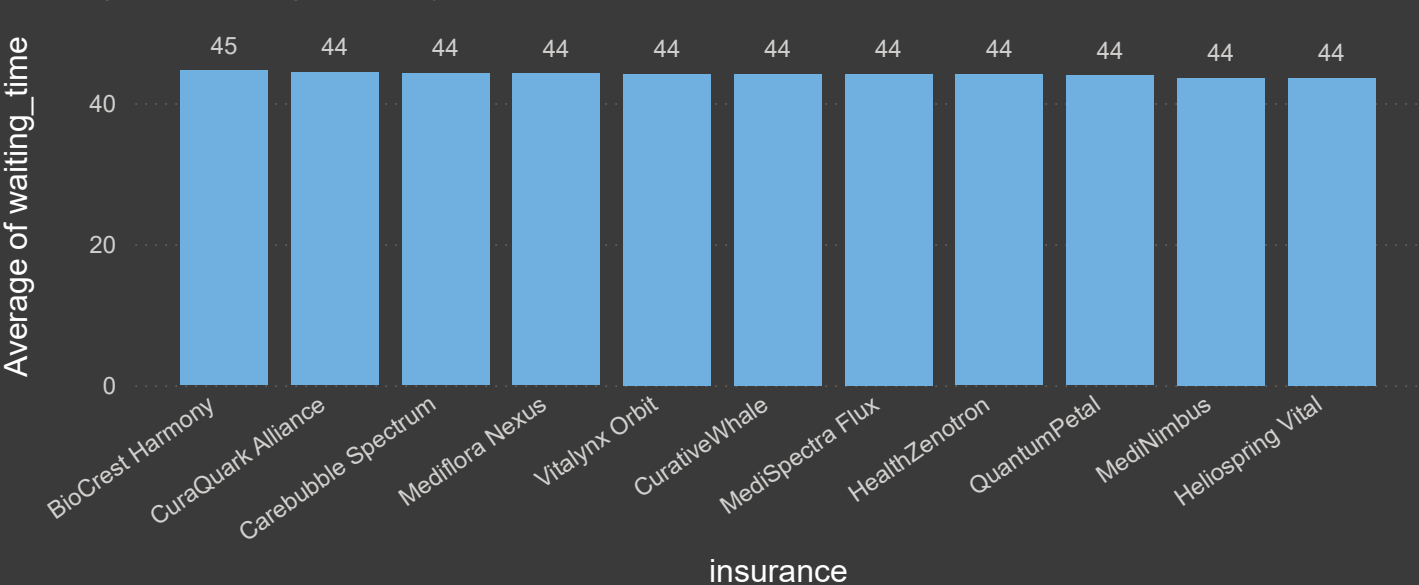
Average of waiting_time by Day



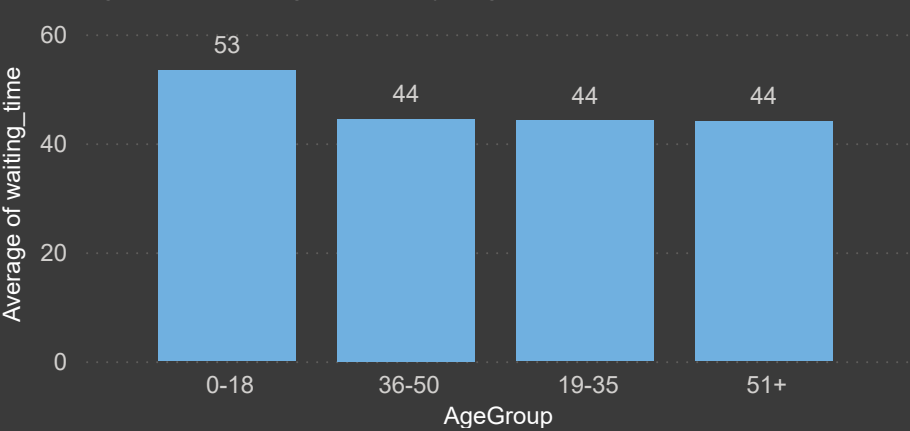
appointment_time	Average of waiting_time
8:00:00 AM	14.18
8:15:00 AM	13.81
8:30:00 AM	16.53
8:45:00 AM	18.41
9:00:00 AM	20.30
9:15:00 AM	23.33
9:30:00 AM	25.12
9:45:00 AM	27.46
10:00:00 AM	28.86
10:15:00 AM	30.48
10:30:00 AM	32.33
10:45:00 AM	33.84
11:00:00 AM	35.16
11:15:00 AM	36.88
11:30:00 AM	38.13
11:45:00 AM	40.10
12:00:00 PM	42.07
12:15:00 PM	43.47
12:30:00 PM	44.33
12:45:00 PM	45.04
1:00:00 PM	46.93
1:15:00 PM	47.75
1:30:00 PM	49.18
1:45:00 PM	50.34
2:00:00 PM	50.78
2:15:00 PM	52.66
2:30:00 PM	53.90
2:45:00 PM	55.84
Total	44.09

slot_id	8:00:00 AM	8:15:00 AM	8:30:00 AM	8:45:00 AM	9:00:00 AM	9:15:00 AM	9:30:00 AM	9:45:00 AM	10:00:00 AM	10:15:00 AM	10:30:00 AM	10:45:00 AM	11:00:00 AM	11:15:00 AM
2		1.10												
3			1.10											
4				4.70										
5					0.90									
6						11.30								
7							13.10							
8								19.10						
9									26.60					
10										30.80				
11											37.00			
12												20.00		
13													10.00	
14														
15														
17														
18														
19														
20														
21														
22														
24														
25														
27														
28														
29														
30														
31														
32														
33														
34														
35														
Total	14.18	13.81	16.53	18.41	20.30	23.33	25.12	27.46	28.86	30.48	32.33	33.84	35.16	

Average of waiting_time by insurance

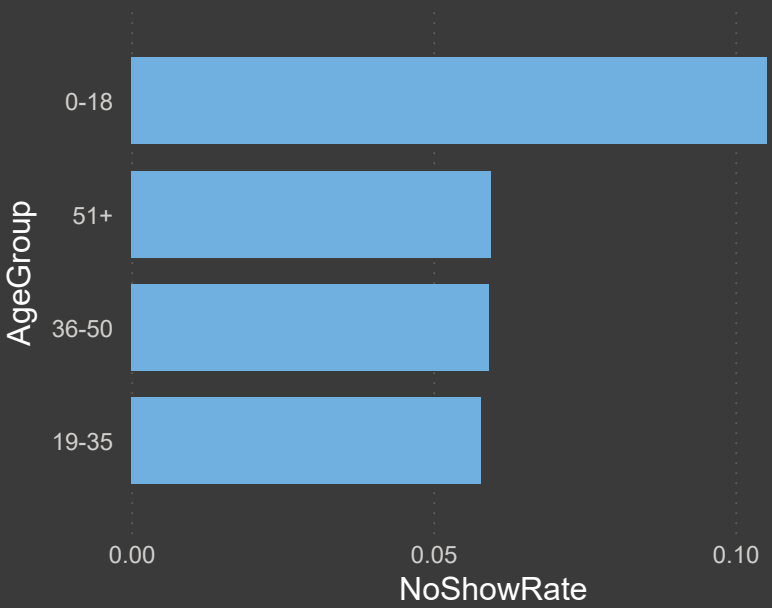


Average of waiting_time by AgeGroup

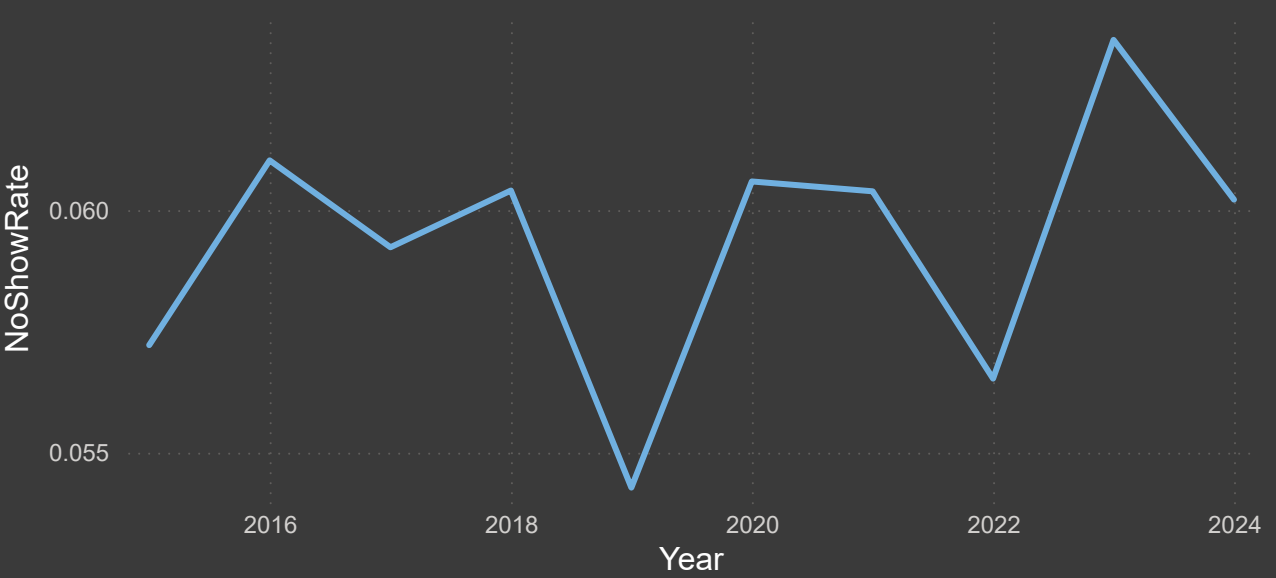


appointment_time	Average of waiting_time
8:00:00 AM	14.18
8:15:00 AM	13.81
8:30:00 AM	16.53
8:45:00 AM	18.41
9:00:00 AM	20.30
9:15:00 AM	23.33
9:30:00 AM	25.12
9:45:00 AM	27.46
10:00:00 AM	28.86
10:15:00 AM	30.48
10:30:00 AM	32.33
10:45:00 AM	33.84
11:00:00 AM	35.16
11:15:00 AM	36.88
11:30:00 AM	38.13
11:45:00 AM	40.10
12:00:00 PM	42.07
12:15:00 PM	43.47
12:30:00 PM	44.33
12:45:00 PM	45.04
1:00:00 PM	46.93
1:15:00 PM	47.75
1:30:00 PM	49.18
1:45:00 PM	50.34
2:00:00 PM	50.78
2:15:00 PM	52.66
2:30:00 PM	53.90
2:45:00 PM	55.84
3:00:00 PM	56.70
3:15:00 PM	56.71
3:30:00 PM	59.34
3:45:00 PM	59.35
4:00:00 PM	60.77
Total	44.09

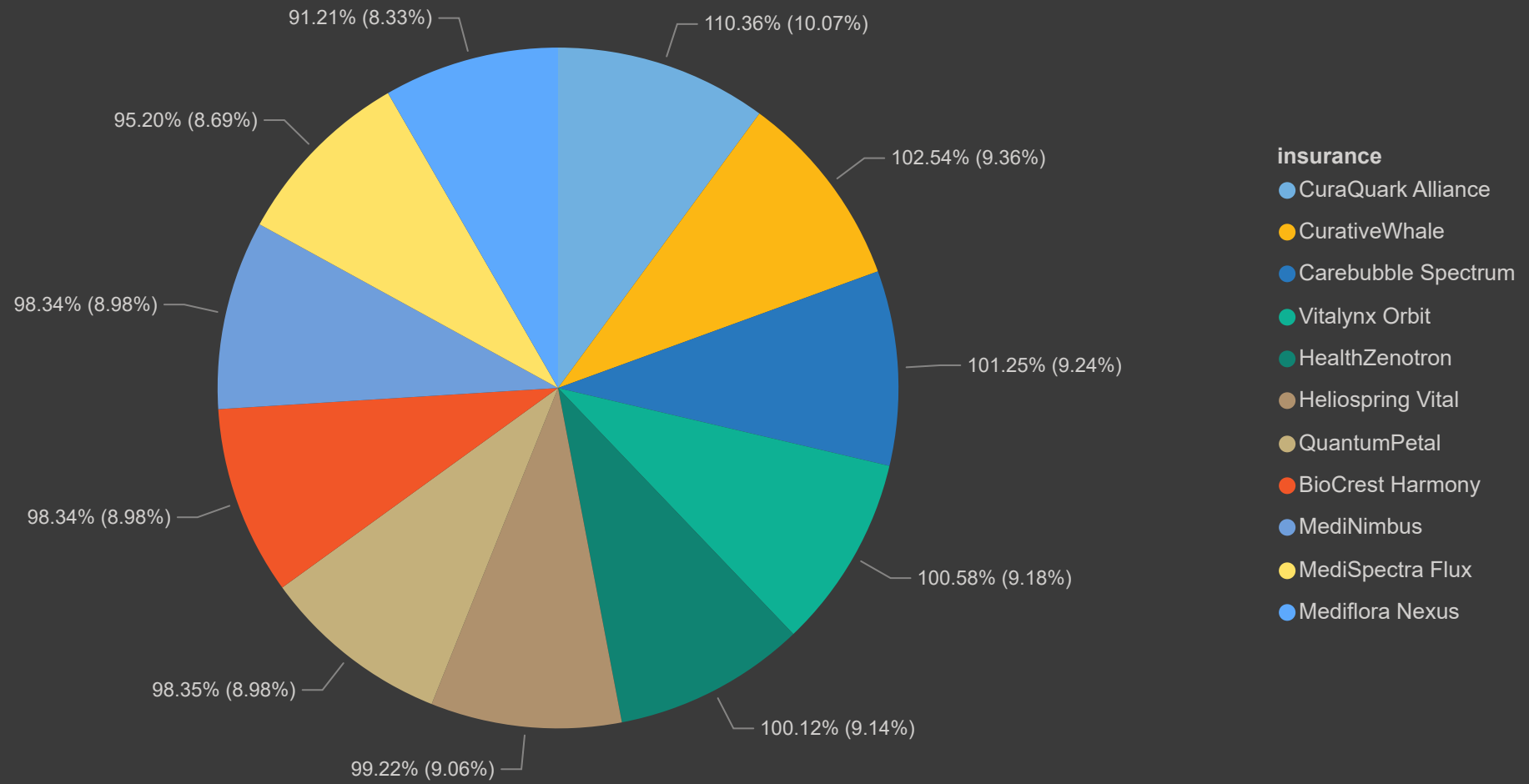
NoShowRate by AgeGroup



NoShowRate by Year



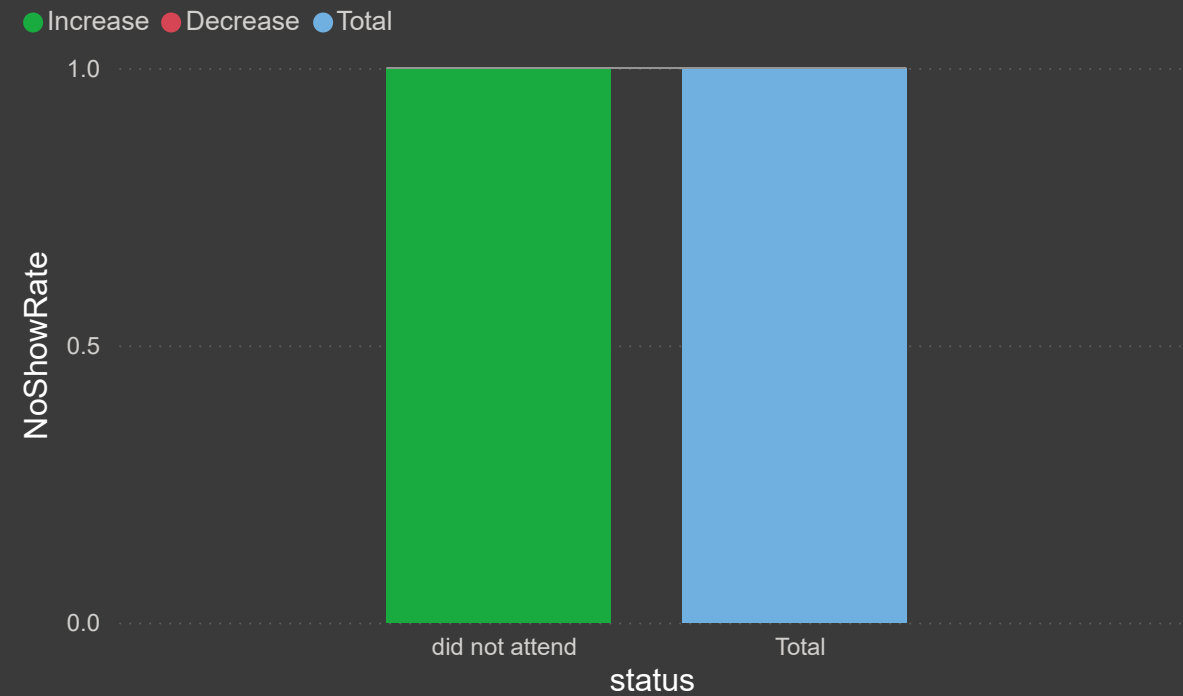
%GT NoShowRate by insurance



appointment_time	Age	NoShowRate
8:00:00 AM	18	1.00
8:00:00 AM	23	0.13
8:00:00 AM	25	0.14
8:00:00 AM	28	0.13
8:00:00 AM	29	0.05
8:00:00 AM	31	0.11
8:00:00 AM	32	0.04
8:00:00 AM	33	0.05
8:00:00 AM	34	0.06
8:00:00 AM	36	0.03
8:00:00 AM	39	0.11
8:00:00 AM	41	0.05
8:00:00 AM	42	0.06
8:00:00 AM	43	0.06
8:00:00 AM	44	0.08
8:00:00 AM	45	0.10
Total		0.06



NoShowRate by status



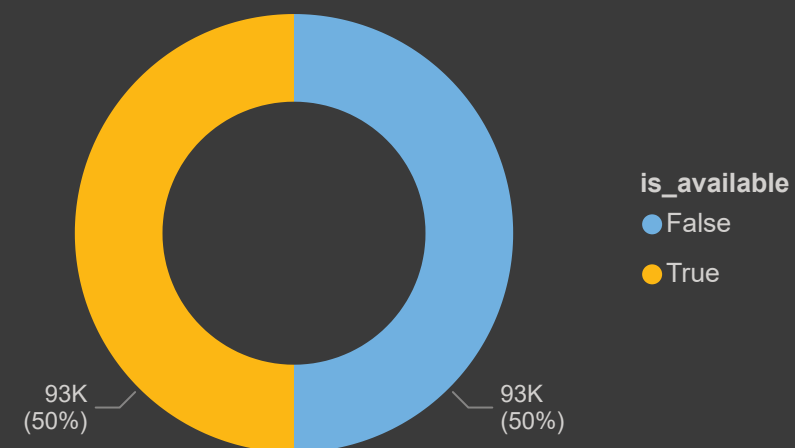
Count of slot_id by Slot_Available



100.00%

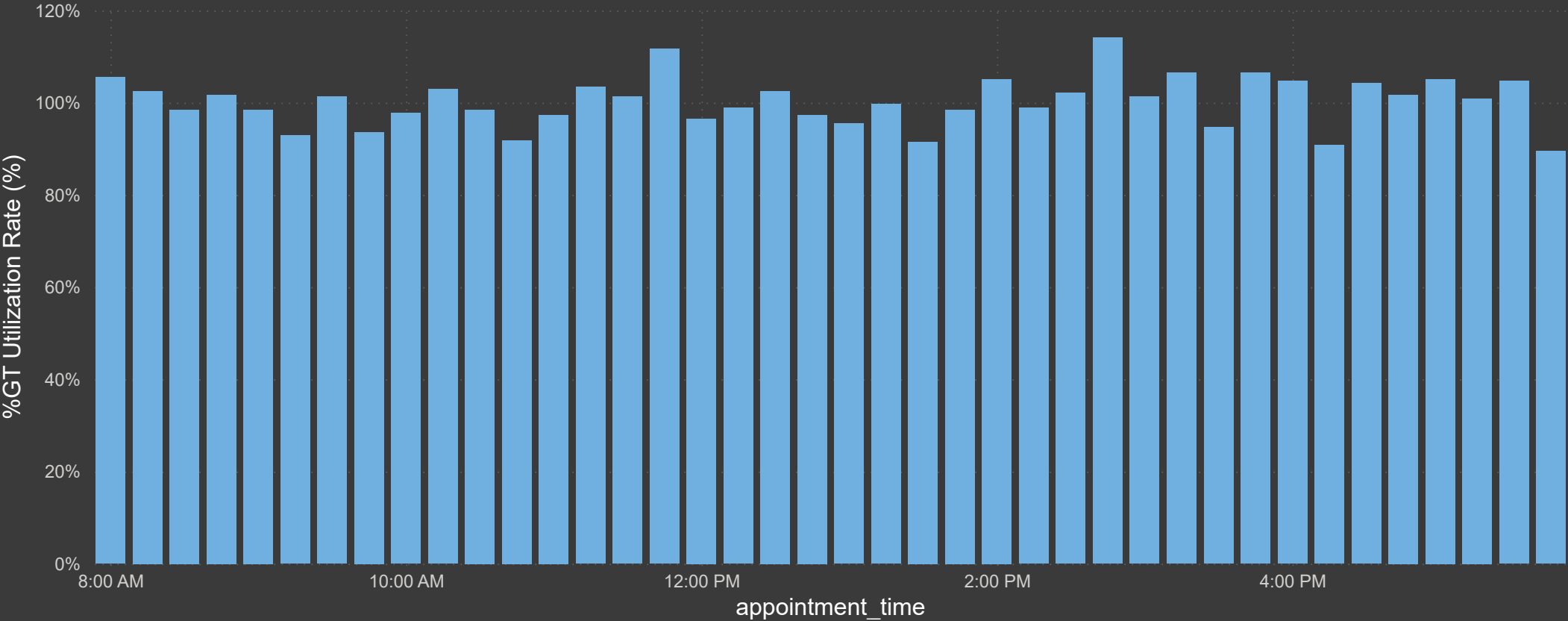
%GT Utilization Rate (%)

Booked Slots by is_available

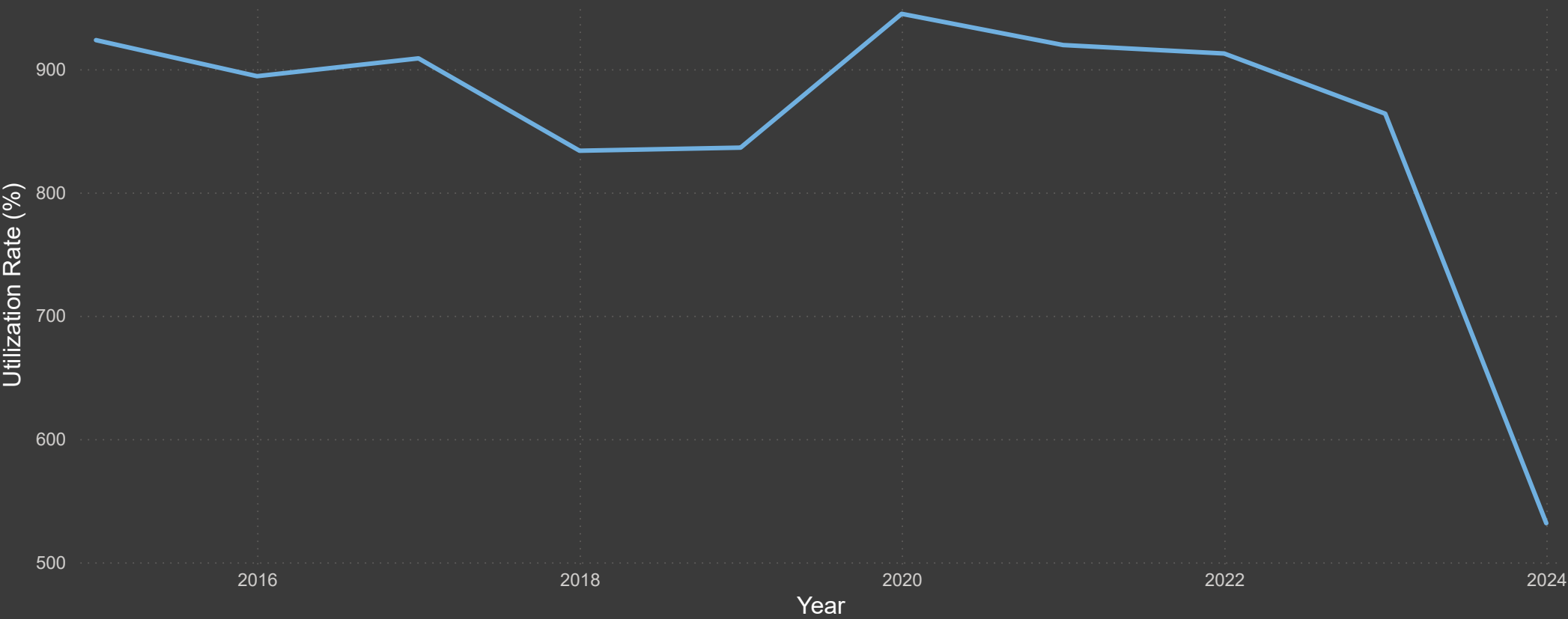




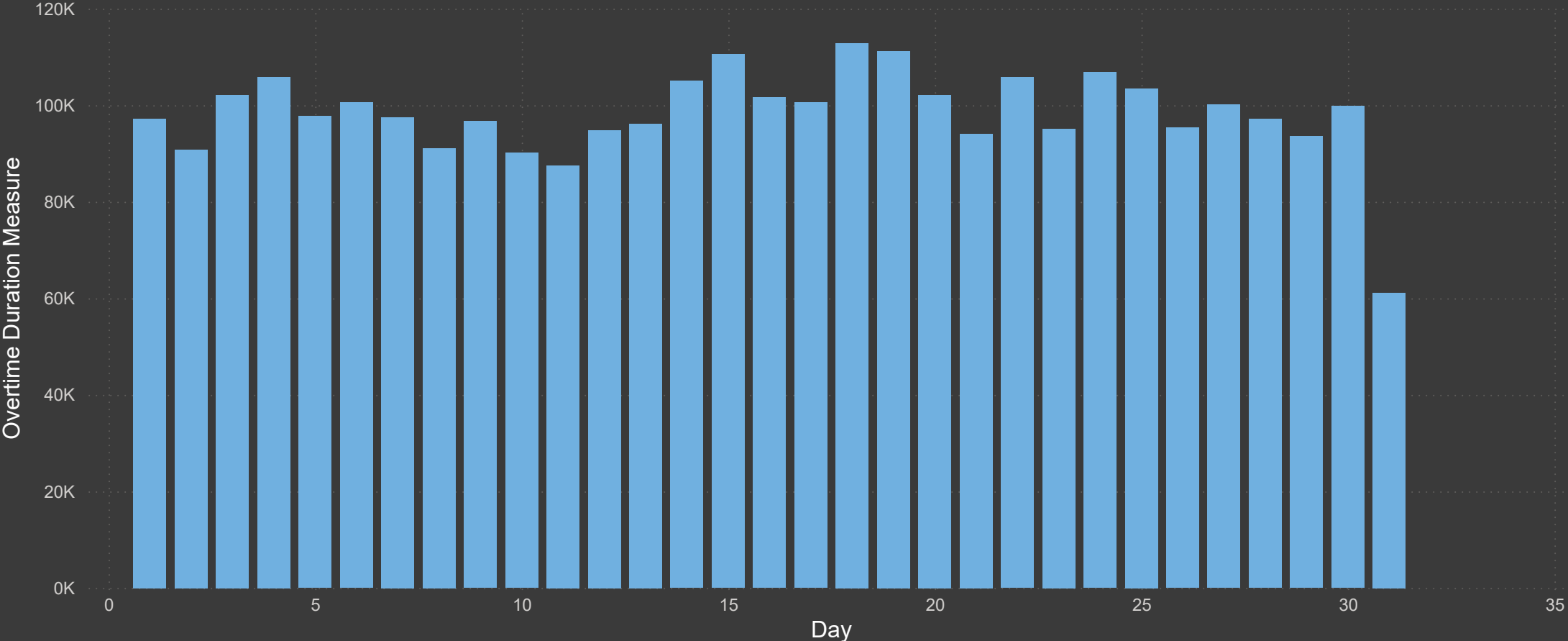
%GT Utilization Rate (%) by appointment_time



Utilization Rate (%) by Year



Overtime Duration Measure by Day

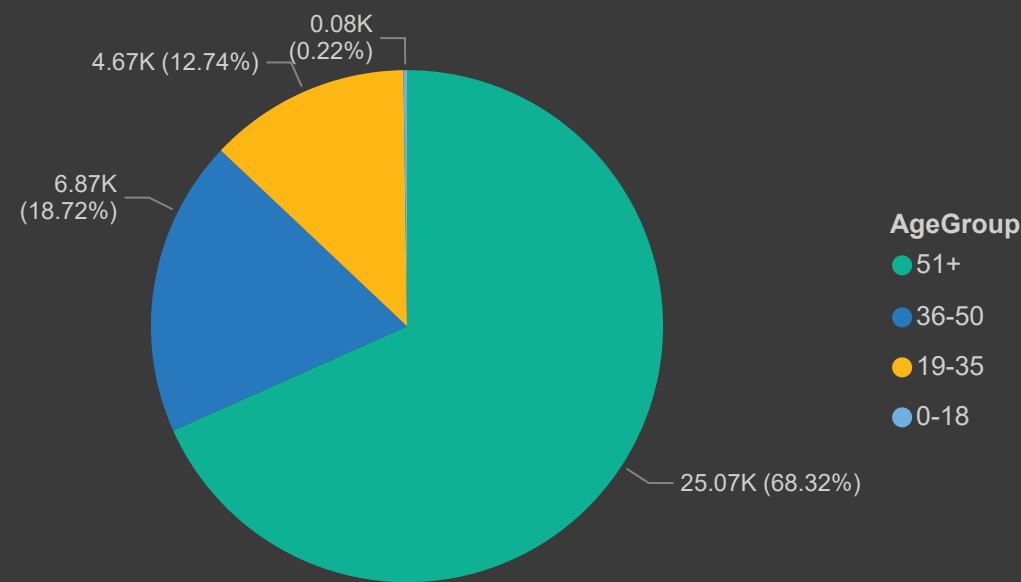


appointment_date

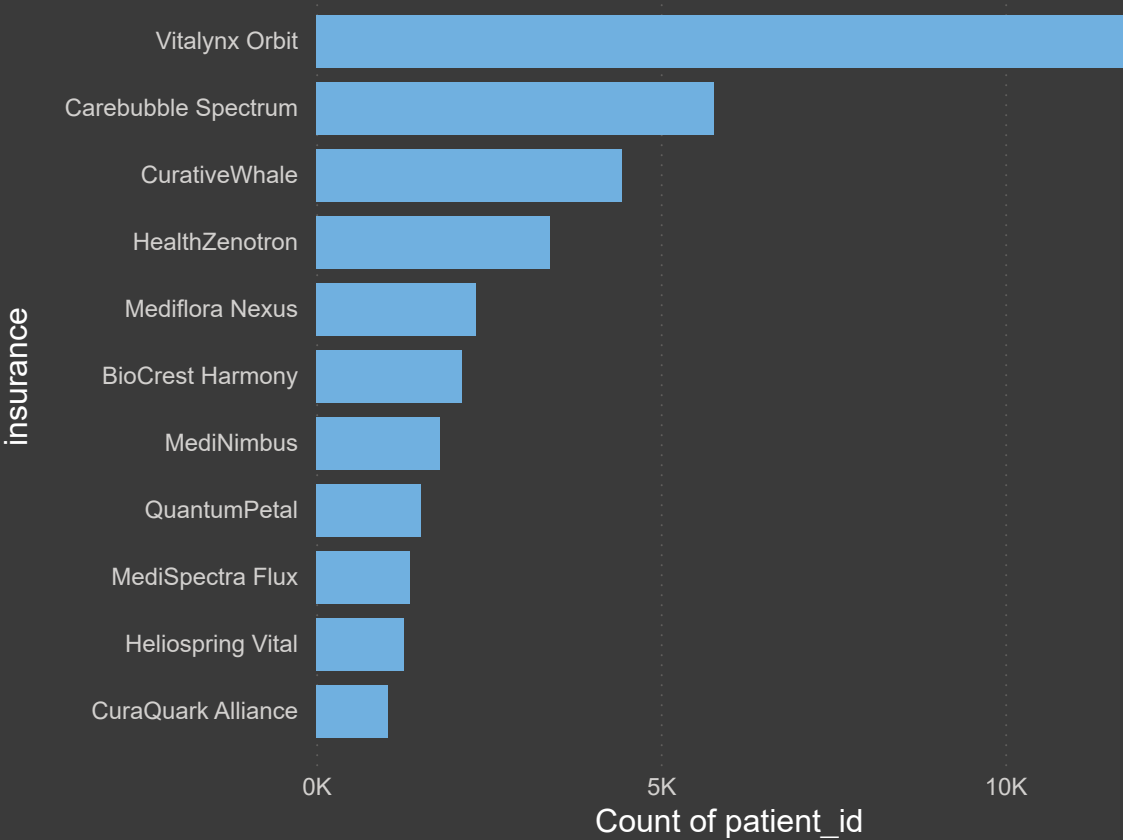
January-01-15	January-02-15	January-05-15
January-06-15	January-07-15	January-08-15
January-09-15	January-12-15	January-13-15

Sum of appointment_id	patient_id	Overtime Duration Measure
216154	1	27
7651	2	0
20415	3	114
369250	4	437
220019	5	138
62464	6	218
376062	7	182
232338	8	213
171416	9	102
8743	10	5
90060	11	113
268	12	38
81417	13	36
4911	14	6
147369	15	94
122461	16	168
504	17	16
549448	18	252
46629	19	81
212267	20	71
87084	21	141
11640	22	17
4856	23	74
270215	24	206
28554	25	0
26870	26	52
46288	27	163
109913	28	0
35640	29	0
6214842816		3044298

Count of patient_id by AgeGroup



Count of patient_id by insurance



Year	AgeGroup	insurance
2015	19-35	BioCrest Harmony
2015	19-35	Carebubble Spectrum
2015	19-35	CuraQuark Alliance
2015	19-35	CurativeWhale
2015	19-35	HealthZenotron
2015	19-35	Heliospring Vital
2015	19-35	Mediflora Nexus
2015	19-35	MediNimbus
2015	19-35	MediSpectra Flux
2015	19-35	QuantumPetal
2015	19-35	Vitalynx Orbit
2015	36-50	BioCrest Harmony
2015	36-50	Carebubble Spectrum
2015	36-50	CuraQuark Alliance
2015	36-50	CurativeWhale
2015	36-50	HealthZenotron
2015	36-50	Heliospring Vital
2015	36-50	Mediflora Nexus
2015	36-50	MediNimbus
2015	36-50	MediSpectra Flux
2015	36-50	QuantumPetal
2015	36-50	Vitalynx Orbit
2015	51+	BioCrest Harmony
2015	51+	Carebubble Spectrum
2015	51+	CuraQuark Alliance
2015	51+	CurativeWhale
2015	51+	HealthZenotron
2015	51+	Heliospring Vital
2015	51+	Mediflora Nexus
2015	51+	MediNimbus
2015	51+	MediSpectra Flux
2015	51+	QuantumPetal

appointment_date

Januar...

Januar...

Januar...

Januar...

Januar...

Januar...

Count of patient_id by gender

