

SUPERSTORE SALES OVERVIEW

Total Sales
\$22,61,536.78

Total Orders
9800

Avg Order Value
\$230.77

Avg Orders Per Day
7.97

State

- Alabama
- Arizona
- Arkansas
- California
- Colorado
- Connecticut
- Delaware
- Florida
- Georgia
- Idaho
- Illinois
- Indiana
- Iowa
- Kansas
- Kentucky
- Louisiana
- Maine
- Maryland

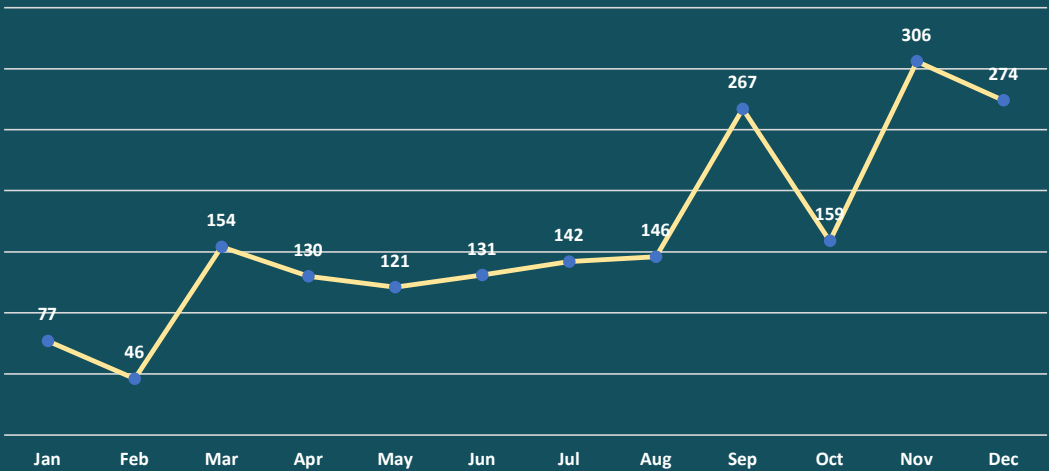
Region

- Central
- East
- South
- West

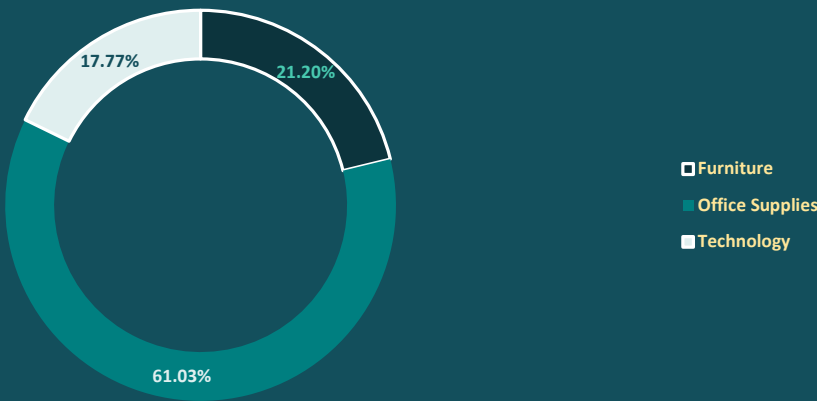
Years

- 2015
- 2016
- 2017
- 2018
- <03-01-2015
- >31-12-2018

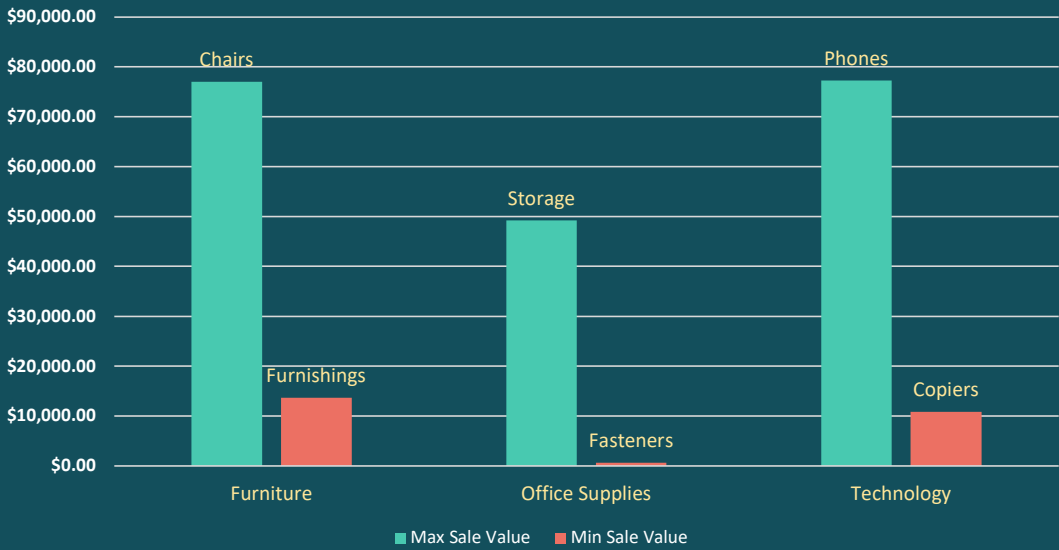
Monthly Sales (Orders)



Percentage Of Orders Per Category



Top & Bottom Performing Sub-Categories



Sales vs Order Volume (Monthly)

