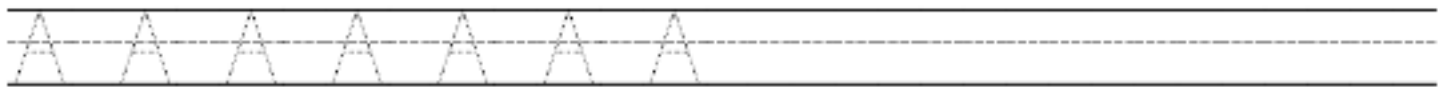

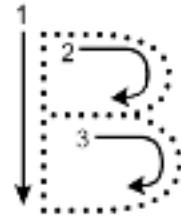


Pull down twice from the point to the top. add a seat to view the apple crop.





Big old b has a tall straight back and
two big bellies 'cause he just ate a
snack!

B B B B B B B

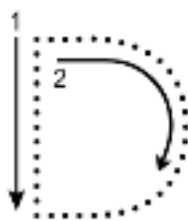
B B B B B B B



Cars can cruise down curvy c. stop near
the ground- that's it you see!

c c c c c c c

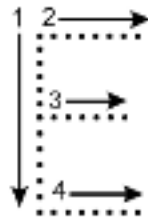
c c c c c c c



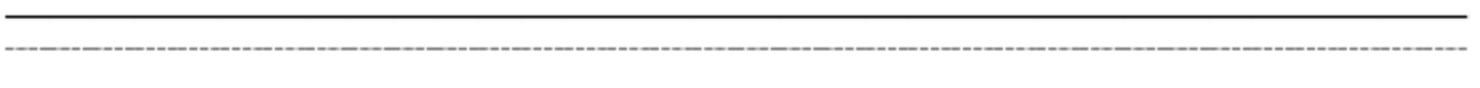

Down to the ground, then take a break
half a circle is what you'll make.

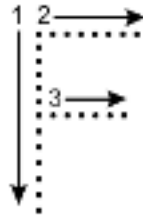
D D D D D D D

D D D D D D D



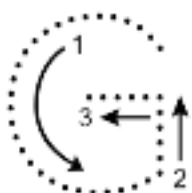
Pull straight down for capital e. then
add some shelves 1, 2, 3.



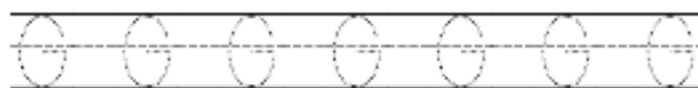
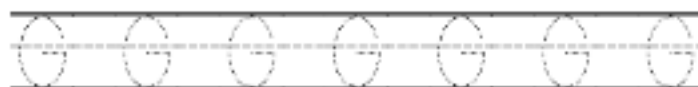


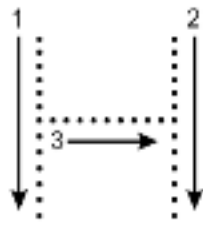
Big f is a tall flower for you. e has
three lines, f has two.






Big round circle but don't go too far. add
a garage to park your car!



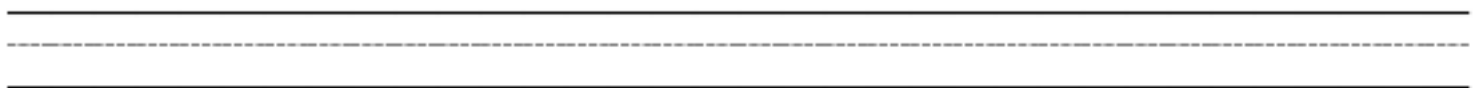


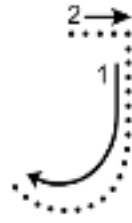
Make two lines, high to low. connect the
lines so they can say hello!





Big i starts with one side of a door. all
it needs is a roof and a floor.

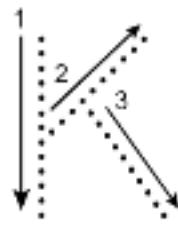




Jumping jack j jumps up and down and
then curls up. jack needs a hat 'cause
he likes to dress up!

J J J J J J J

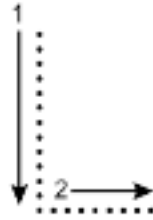
J J J J J J J



K and k have three lines as you can see: a tall straight back and a sideways

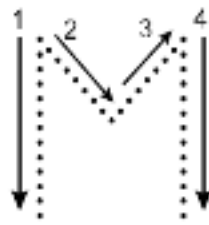
v.





Pull down a line and add a lap. lie down,
lazy! it's time for a nap!

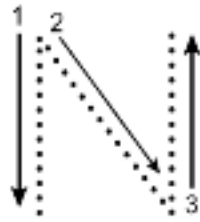




Go down, hit the ground, then draw a v.
down to the ground again big m is two
mountains for me.

M M M M M M M

M M M M M M M



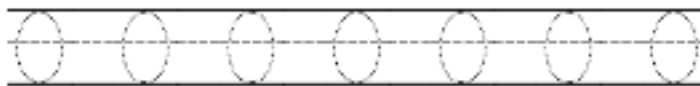
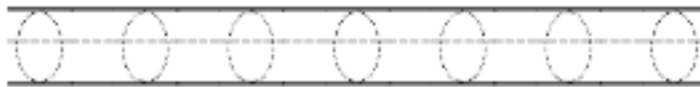
Stick a nail in the ground and slant
another one right. add a third pointing
up and say "nighty-night"!

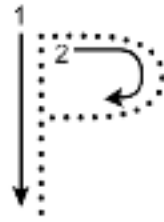
N N N N N N N

N N N N N N N



Oh yum! an orange to eat! nice and
round, it's a healthy treat.

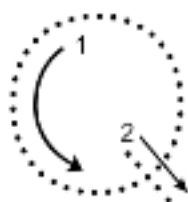




Pull down your pencil, then pick it up
off the ground. add a half a penny, nice
and round.

P P P P P P P

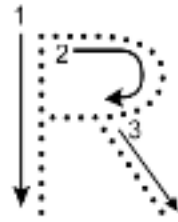
P P P P P P P



Big q is a round quarter to spend. add a
line when you're at the end.

Q Q Q Q Q Q Q

Q Q Q Q Q Q Q



First draw a line and then a rainbow.
add a ramp and you're ready to go!

R R R R R R R R

R R R R R R R R



Silly s and S, those slippery snakes.
twisty, turny, ready to shake!

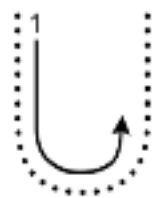
S S S S S S S

s s s s s s s

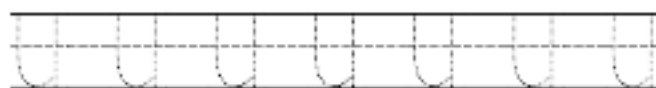
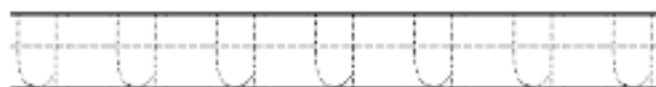


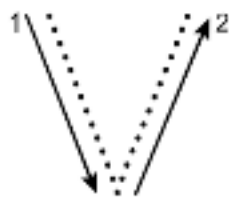
Big t is a big tall tree. add a fort at the
top so you can see.



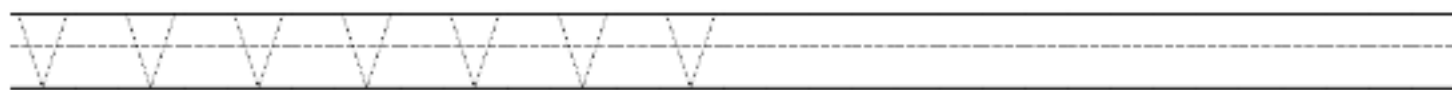
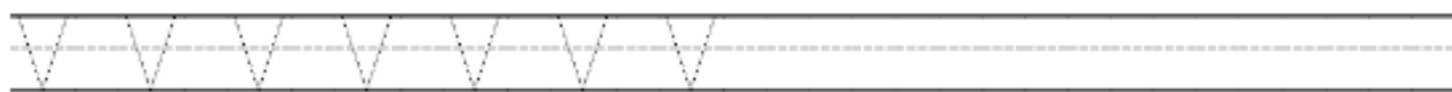


Big u is just like a cup. start by going down and then curve up.






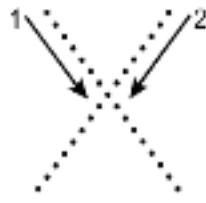
Slant down first then up like so. this
upside-down volcano is ready to blow!



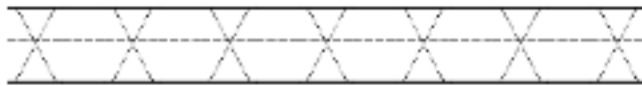


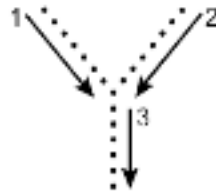
W and w have two pointy waves. swim
in the water if you're brave!






A criss and a cross and in case you
forgot, where is the treasure? x marks
the spot!





Capital y has a v in the air. the pole at the bottom holds it there.





Zigzag z and z are easy, you see. just
zig a zag - 1, 2, 3!

