

WELCOME TO OUR TRANSPORT COMPANY

We Move You
Safely and Gracefully

OWNED BY-

MR. PUKHRAJ LOL TCG PHQ JAIPUR
(project manager)
MR. BALDEV RAM TCG PHQ JAIPUR

MOST CONVENIENT & RELIABLE TRANSPORT SERVICES FOR YOURS

OUR PRIORITY TO SERVE BETTER FOR YOU

- Ensuring smooth and efficient operations to transport goods from one location to another safely and on time
-
- Meeting or exceeding customer expectations by providing reliable, timely, and safe transportation services
-
- Embracing innovative technologies and solutions to improve efficiency, enhance customer experience
-
- Identifying and mitigating potential risks such as accidents, disruptions that could impact operations
-
- The aim of a transport company is to provide reliable, safe, and efficient transportation services while maintaining profitability and contributing positively to society and the environment

FOLLOWING THREE LAYER OF APPLICATION WE DISCUSS LATER

1. ADMIN LAYER
2. REGIONAL MANAGER LAYER
3. USER LAYER

FIRST INTERFACE ON BROWSER AFTER LOADING

We Move You

Our Services in City : Jaipur Delhi Mumbai Chennai Kanpur Hariyana

Login Form User

Enter User Email id

Enter Password

Login

[Login as Admin](#)

[Login as Manager](#)

[New User Register](#)

[User Forget Password?](#)

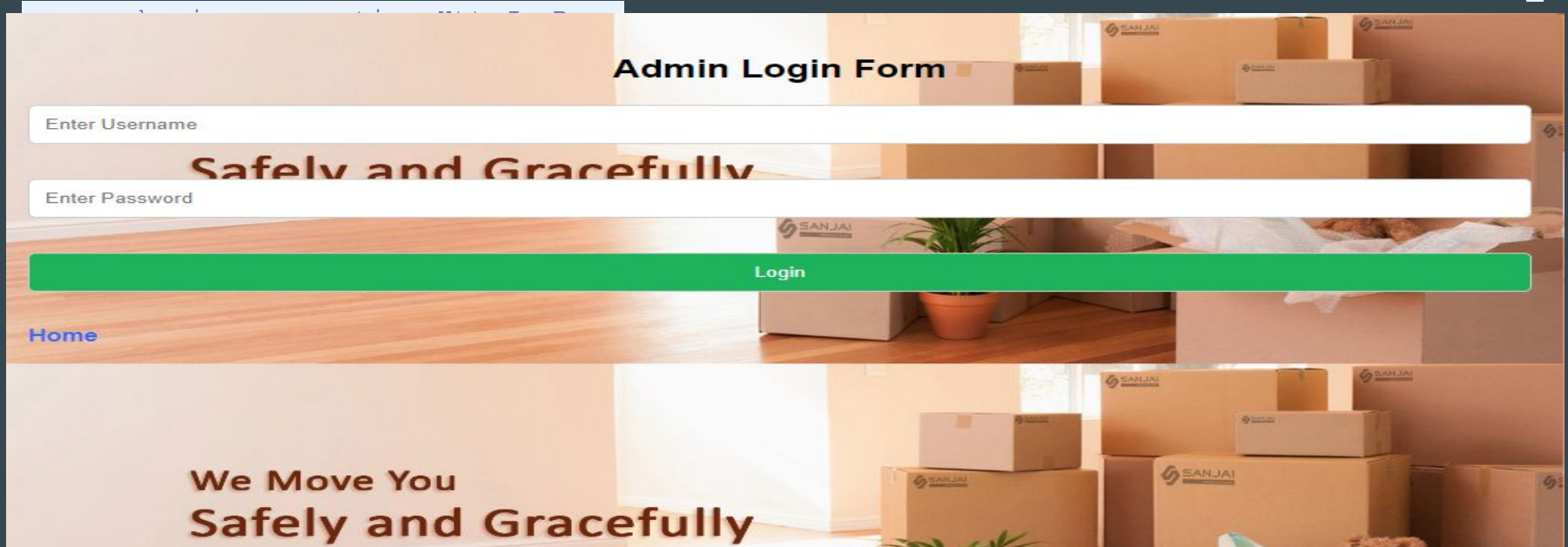
We Move You

Safely and Gracefully

ADMIN LAYER

Admin Interface On Browser

- >To do it admin login is required for admin username and password, kindly have a look of “web.xml” context-param tag.
- >Only one admin/owner have in this application



The screenshot displays the Admin Login Form interface. The background is a warm-toned image of stacked cardboard boxes, some labeled 'SANJAI'. The form is centered and consists of the following elements:

- Admin Login Form**: The title of the login section.
- Enter Username**: A text input field for the administrator's username.
- Enter Password**: A text input field for the administrator's password.
- Login**: A green button to submit the login credentials.
- Home**: A blue link located at the bottom left of the form area.
- We Move You Safely and Gracefully**: A large text overlay at the bottom of the page.

Following Authority For Admin -

1. Admin can see the all working manager in our company .
2. Admin can appoint new manager for the different regional offices.
3. Admin can terminate the manager from job.
4. Admin can re-edit the information of the manager such that salary ,mobile no. etc.
5. Admin can install the new vehicle in our company for desir route.
6. Admin can uninstall the vehicle .
7. Admin can see the all vehicle information including its route and running status such that running,accident,stay at etc.
8. The request came from user first at admin portal. Admin can accept the request or decline it.
9. Each action taken by the Admin on request reflect on the user portal and regional manager portal also.

Admin can see the all working manager in our company

Admin Desk

[Manager](#) [Create New Manager](#) [Install New Service](#) [Show Service](#) [Service](#) [LOGOUT](#)

ID	MANAGER NAME	DATE OF JOINING	DATE OF BRITH	MOBILE NO	SALARY	PASSWORD	BRANCH	EDIT	DELETE
1001	Baldev ram	2024-02-20	2024-02-15	7742136750	1000000	823950	Delhi	Edit	Delete
1002	Birma ram	2024-02-15	2024-02-08	7742136750	1000000	265233	Mumbai	Edit	Delete

We Move You Safely and Gracefully

When press this the manager terminated

- > When admin press the Edit Button in above slide table then below browser interface seen.
- > Update Manager info button save the information in database.
- > Here the Id ,Name,Date of Joining,Date of Birth can't be change(Read Only) by the Admin

MANAGER INFORMATION EDIT PAGE

ID:

1001

Select Branch:

Delhi

User Name:

Baldev

Date Of Joining:

02/20/2024

Date Of Birth:

02/15/2024

Salary:

1000000

Mobile No.:

7742136750

Update Manager Info

Admin can appoint new manager for the different regional offices

-when admin press the Create Manager link after filling all information then userId and password sent on the email id of manager . if same manger appoint again then popup generate on the page and appointment fail

Admin Desk

[Manager](#) [Create New Manager](#) [Install New Service](#) [Show Service](#) [Service](#) [LOGOUT](#)

Select Branch:

Select Branch

User Name:

User Email:

Date Of Joining:

mm / dd / yyyy

Date Of Birth:

mm / dd / yyyy

Salary:

Mobile No.:

Create Manager

Admin can install the new vehicle in our company for desir route.

-when admin press the Install New Service link below interface appear after filling all information press Add New Truck .
if same vehicle install again then popup generate on the page and installation fail otherwise information add successfully .

Admin Desk

[Manager](#) [Create New Manager](#) [Install New Service](#) [Show Service](#) [Service](#) [LOGOUT](#)

Truck Model:

We Move You

Safely and Gracefully

2015-Company Name

Truck No.:

RJ-21-UB-7656

RC No.:

Insurance:

☐ YES ☒ NO

Owner:

Mobile:

Route-From:

Select Branch

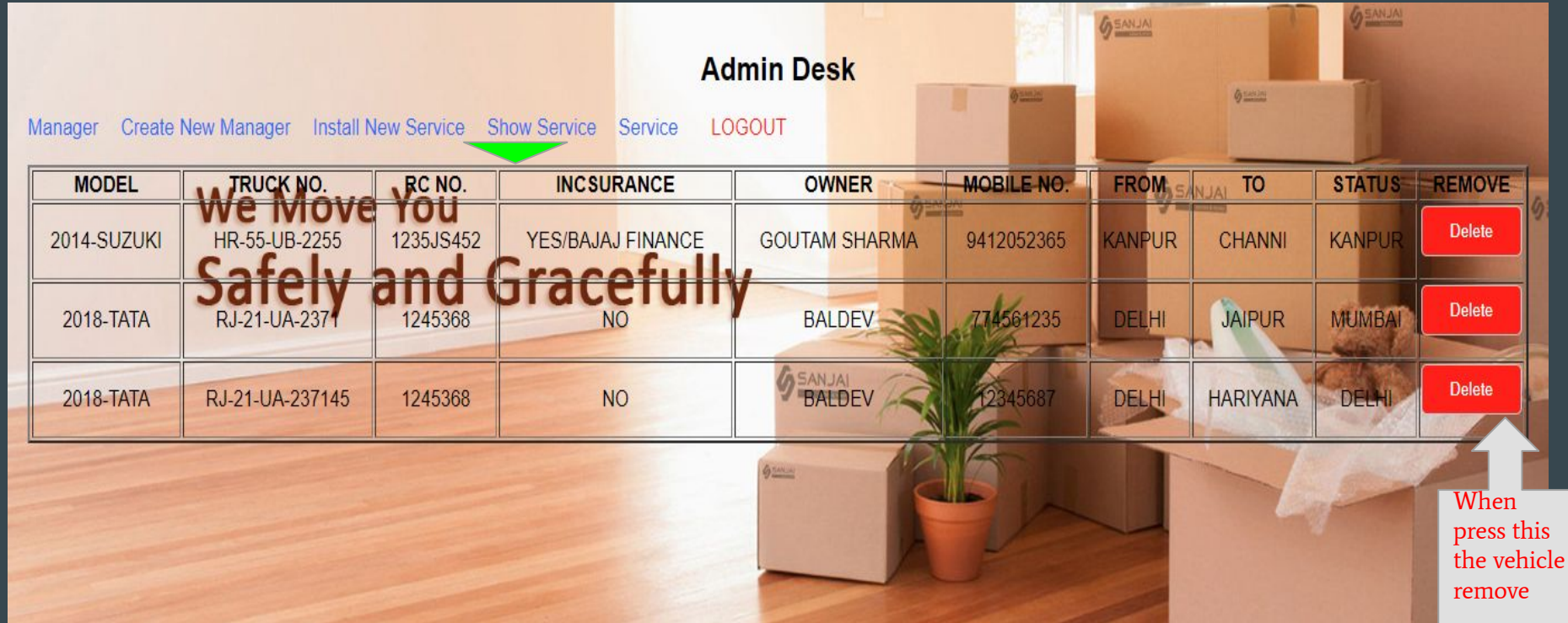
To:

Select Branch

Add New Truck

Admin can see the all vehicle information including its route and running status

-when admin press the Show Service link below interface appear .



Admin Desk

Manager Create New Manager Install New Service **Show Service** Service LOGOUT

MODEL	TRUCK NO.	RC NO.	INSURANCE	OWNER	MOBILE NO.	FROM	TO	STATUS	REMOVE
2014-SUZUKI	HR-55-UB-2255	1235JS452	YES/BAJAJ FINANCE	GOUTAM SHARMA	9412052365	KANPUR	CHANNI	KANPUR	Delete
2018-TATA	RJ-21-UA-2371	1245368	NO	BALDEV	774561235	DELHI	JAIPUR	MUMBAI	Delete
2018-TATA	RJ-21-UA-237145	1245368	NO	BALDEV	12345687	DELHI	HARIYANA	DELHI	Delete

We Move You Safely and Gracefully

When press this the vehicle remove

The all request came from user first at admin portal. Admin can accept the request or decline it

-when admin press the Service link below interface appear . Seen all the service request came from user.

-when admin Accept request then user status change PENDING to FORWARDED and request forward to regional manager .

-when admin Decline the request then a message send on the email id as well as the request not forward to regional manager.

Admin Desk

Manager Create New Manager Install New Service Show Service **Service** LOGOUT

SERVICE ID	FROM	TO	USER MESSAGE	ADMIN STATUS	ACCEPT	DECLINE
100003	Delhi	Kanpur	My Office Artical send to kanpur	PANDDING	Accept	Decline
100004	Delhi	Hariyana	A big bed send at hariyana	PANDDING	Accept	Decline

Login Form User

We Move You Our Services in City : Jaipur Delhi Mumbai Kanpur Hariyana

Enter User Email Id

Enter Password

Login

Login as Admin
Login as Manager
New User Register
User Forget Password

We Move You Safely and Gracefully

When Admin Press **LOGOUT** Link Home Page Seen

REGIONAL MANAGER LAYER

Manager Login Interface On Browser

>when click on Login as Manager Link of Home page then Manager Login Page is appear.

>To manager login Email and password, kindly have a look of Registered email .The password send by admin at the time of appointment Or manager can go through the Forget Password.

Manager Login Form

Select Branch :
Select Branch

Enter Username

Enter Password

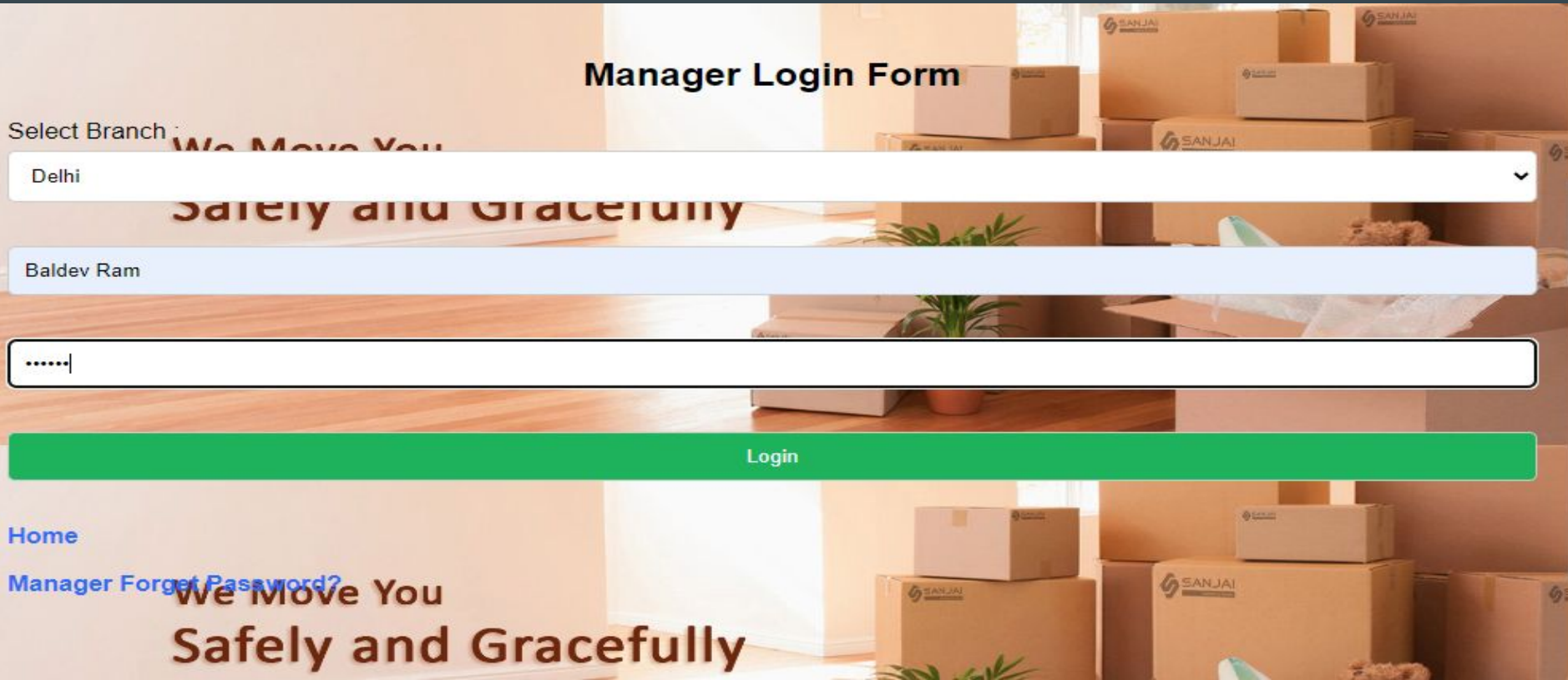
Login

[Home](#)
[Manager Forget Password?](#)

We Move You Safely and Gracefully

Manager login Interface

>When manger put our right input in below interface then login successfully in manager desk

The image shows a web-based login interface for a manager. The background is a warm-toned photograph of a room with several stacked cardboard boxes, some of which have the 'SANJAI' logo. The interface is overlaid on this background. At the top center, the title 'Manager Login Form' is displayed in a bold, black font. Below the title, on the left side, is the text 'Select Branch :'. To its right is a white dropdown menu with a downward arrow, currently showing 'Delhi'. Below the dropdown is a light blue rectangular field containing the text 'Baldev Ram'. Underneath that is a white password field with a black border, containing six dots and a cursor. At the bottom center is a wide, solid green button with the word 'Login' in white text. In the bottom left corner, there are two blue links: 'Home' and 'Manager Forget Password?'. The text 'We Move You Safely and Gracefully' is visible in the background on the left side.

Manager Login Form

Select Branch :

Delhi

Baldev Ram

.....|

Login

[Home](#)

[Manager Forget Password?](#)

We Move You Safely and Gracefully

>When manager click on the Coming Service then it can seen the all services from our branch to another branch

Manager Desk : Delhi

[Comming Service](#)

[Avalible Service](#)

[Status](#)

[Search Service](#)

[Service](#)

[LOGOUT](#)

MODEL	TRUCK NO.	RC NO.	INCSURANCE	OWNER	MOBILE NO.	FROM	STATUS
2018-TATA	RJ-21-UA-2375	1235JS452	YES/BAJAJ FINANCE	GOUTAM SHARMA	9412052365	JAIPUR	JAIPUR

We Move You
Safely and Gracefully

We Move You
Safely and Gracefully

>When manager click on the Available Service then it can seen the all services from another branch to our branch

Manager Desk : Delhi

[Comming Service](#) [Avilable Service](#) [Status](#) [Search Service](#) [Service](#) [LOGOUT](#)

MODEL	TRUCK NO.	RC NO.	INCSURANCE	OWNER	MOBILE NO.	TO	STATUS
2018-TATA	RJ-21-UA-2371	1245368	NO	BALDEV	774561235	JAIPUR	DELHI
2018-TATA	RJ-21-UA-237145	1245368	NO	BALDEV	12345687	HARIYANA	DELHI

We Move You
Safely and Gracefully

We Move You
Safely and Gracefully

>When manager click on the Status then it can seen the all services as well as the current status of the vehicle and manager can Edit the status of the vehicle.

>When manage click on the Status Green button the arrow directed interface is created and manger can input the desire status of the vehicle is add and update using click on Update Truck status button

Manager Desk : Delhi

Comming Service Available Service **Status** Search Service Service LOGOUT

TRUCK NO	RC NO	OWNER	MOBILE NO.	FROM	TO	STATUS
HR-55-UB-1255	1235JS452	GOUTAM SHARMA	9412052365	KANPUR	CHANNI	KANPUR
RJ-21-UA-2371	1245368	BALDEV	774561235	DELHI	JAIPUR	DELHI
RJ-21-UA-237145	1245368	BALDEV	12345687	DELHI	HARIYANA	DELHI
RJ-21-UA-2375	1235JS452	GOUTAM SHARMA	9412052365	JAIPUR	DELHI	JAIPUR

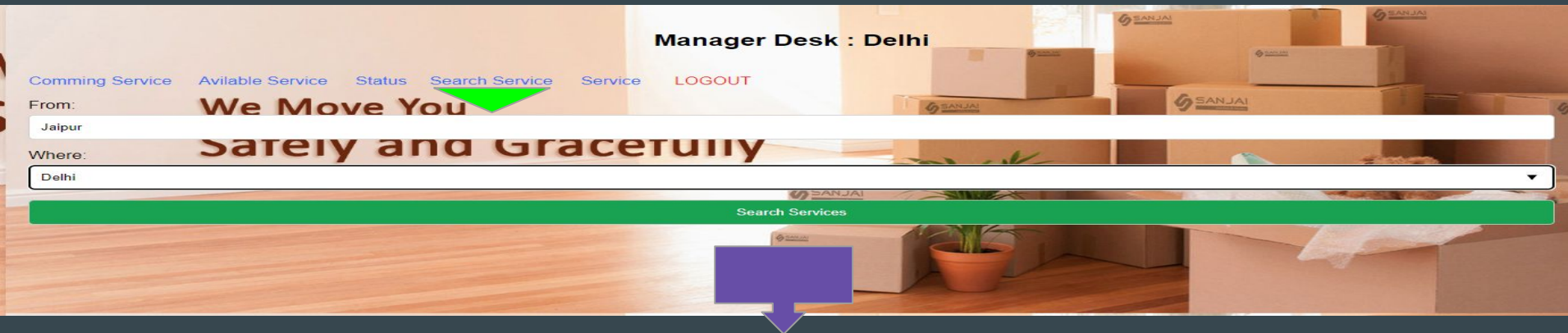
Manager Desk : Delhi

Comming Service Available Service Status Search Service Service LOGOUT

Enter Status Update: **We Move You**

Update Truck Status

>When manager click on the Search Service then it can search the all services according to search input location.



>Manager click on PickUp/Deliver button and take over the user service on the next level of delivery.

[Comming Service](#) [Avilable Service](#) [Status](#) [Search Service](#) [Service](#) [LOGOUT](#)

ServiceId	From	TO	User Message	PICK/DELIVER
100004	Delhi	Haryana	A big bed send at hariyana	PickUp/Deliver

When Manager Press LOGOUT Link Home Page Seen

Login Form User

We Move You

Our Services in City : Jaipur Delhi Mumbai Chennai Kanpur Hariyana

Enter User Email id

Enter Password

Login

[Login as Admin](#)[Login as Manager](#)[New User Register](#)

User Forget Password?

**We Move You
Safely and Gracefully**

USER/CLIENT/CUSTOMER LAYER

1. New user register first in the company portal.
2. User can send the service request to company admin for delivery .
3. User can see his delivery service status .
4. User can Forget his password Using mail Id .
5. User can see the company services route .
6. User can see the regional offices and company contact .

User login interface

We Move You

Login Form User

Our Services in City : Jaipur Delhi Mumbai

Enter User Email id

Enter Password

Login

Login as Admin

Login as Manager

New User Register

User Forget Password?

We Move You

Safely and Gracefully

USER REGISTER INTERFACE

> When user fill the below interface field and click on the Register button then user register in company and User Id and Password send on the Email of the user.

User Register

User Name:

Rajesh Kumar Gajraj

User Email:

rajeshgajraj911@gmail.com

Select Branch:

Male

Address:

VOP- CHALA,DISTRICT-NIM KA THANA (RAJASTHAN)

Mobile No.:

9413342775

Register

[Home](#)

USER LOGIN INTERFACE

> When user fill the below interface field and click on the Login button then if user cradital is right then user login successfully otherwise user can't be login.



The interface is set against a background image of a room with wooden floors, a potted plant, and several cardboard boxes stacked in the corner. The boxes are branded with the 'SANJAI' logo. The text 'We Move You Safely and Gracefully' is prominently displayed in the center.

Login Form User

Our Services in City : Jaipur Delhi Mumbai Channi Kanpur Hariyana

We Move You

rajeshgajraj911@gmail.com

.....

Login

[Login as Admin](#)
[Login as Manager](#)
[New User Register](#)
[User Forget Password?](#)

We Move You Safely and Gracefully

Login

WeIcome :RAJESH KUMAR GAJRAJ

Our Services in City : Jaipur Delhi Mumbai Channi Kanpur Hariyana

[Book Service](#) [Check Service Status](#) [Contact Us](#) [LOGOUT](#)

We Move You Safely and Gracefully

>when user click on the Book Service link then below interface in generate . using this interface and filling required field user can book service in company portal , that request show in the Admin interface and Admin can accept the request and decline also.

WelCome :RAJESH KUMAR GAJRAJ

Our Services in City : Jaipur Delhi Mumbai Channi Kanpur Hariyana

[Book Service](#) [Check Service Status](#) [Contact Us](#) [LOGOUT](#)

We Move You

From:

Delhi

Where:

Mumbai

Message:

My Office Artical send to kanpur

Book Services

>When user click on the Check Service Status then user can seen the every service request with status.

WelCome :RAJESH KUMAR GAJRAJ

Our Services in City : Jaipur Delhi Mt

[Book Service](#) [Check Service Status](#) [Contact Us](#) [LOGOUT](#)

**We Move You
Safely and Gracefully**

Service Id	From	To	Status	Remark
100005	Delhi	Mumbai	PANDDING	THANKS FOR GIVE US CHANCE FOR SERVICE
100006	Jaipur	Kanpur	PANDDING	THANKS FOR GIVE US CHANCE FOR SERVICE
100007	Hariyana	Channi	PANDDING	THANKS FOR GIVE US CHANCE FOR SERVICE

>When user click on the Contact Us then user can see the all company contact detail with regional offices.

COMPANY CONTECT

[book service](#) [check service](#) [contect us](#) [LOGOUT](#)

**We Move You
Safely and Gracefully**

Our Services in City : Jaipur, Delhi

Head Office : Nehru Colony, PHQ Jaipur

Email : pukharajlol2018@gmail.com

Telephone : 0141-253698, 256987

Phone : 9610529191, 7742136750

Fax : 212-2365-2698

Regional Office: [Jaipur](#) [Hariyana](#) [Kanpur](#) [Channi](#) [Delhi](#) [Mumbai](#)



>When user click on the LOGOUT then user redirect on the Home page of company portal.

[book service](#) [check service](#) [contact us](#) [LOGOUT](#)

We Move You Safely and Gracefully

COMPANY CONTECT

Our Services in City : [Jaipur](#) [Delhi](#) [Mumbai](#) [Channi](#) [Kanpur](#) [Hariyana](#)

Head Office : Nehru Colony, PHQ Jaipur
Email : pukharajlol2018@gmail.com
Telephone : 0141-253698, 256987
Phone : 9610529191, 7742136750
Fax : 212-2365-2698

Regional Office: [Jaipur](#) [Hariyana](#) [Kanpur](#) [Channi](#) [Delhi](#) [Mumbai](#)

Home

We Move You Safely and Gracefully

Login Form User

[Our Services in City : Jaipur Delhi Mumbai](#)

Enter User Email id

Enter Password

[Login](#)

[Login as Admin](#)
[Login as Manager](#)
[New User Register](#)
[User Forget Password?](#)

*THANKS FOR YOUR PRECIOUS TIME TO VISIT OUR
PORTAL PRESENTATION*

