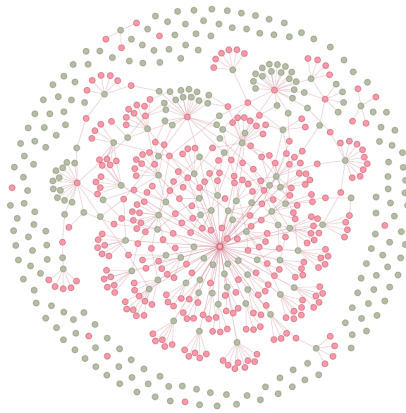
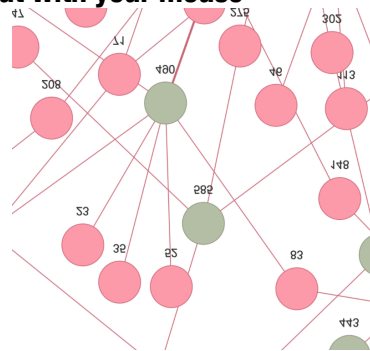


MANUAL TEST PLAN: Graph Visualization

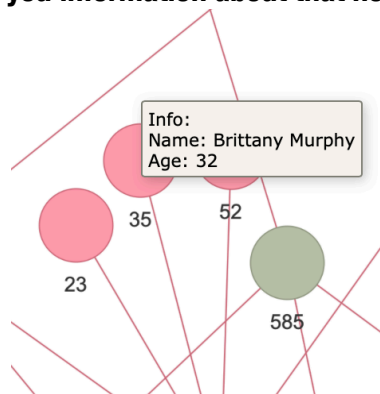
1. Ensure that the HTML file you passed created and filled with HTML code
2. When you open the HTML page, you should see something as below (Graph with 2 different colors, PINK=Actor, GREEN=Movie)



- a.
3. Make sure you can zoom in and out with your mouse



- a.
4. Hovering over a node should give you information about that node



a.