

# HR Analytics Dashboard

Associates Degr...

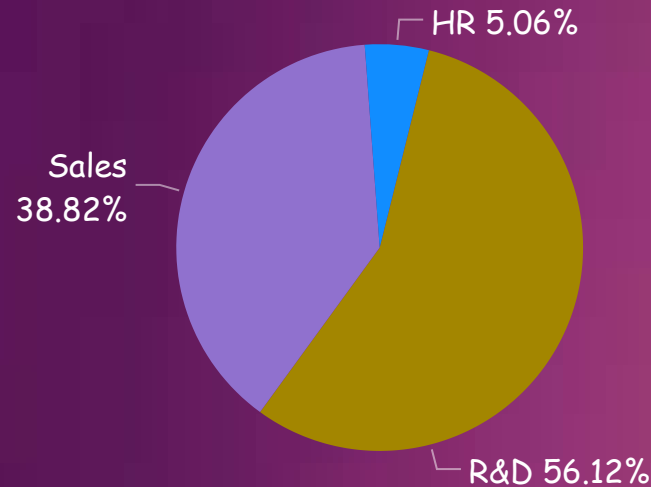
Bachelor's Degr...

Doctoral Degree

High School

Master's Degree

### Department wise Attrition



Total Employees

1470

Attrition Rate

16.12%

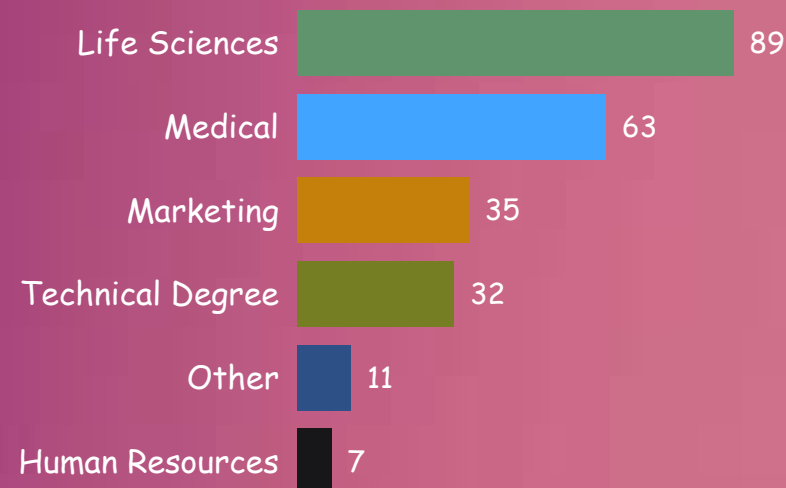
Active Employees

1233

Average Age

36.92

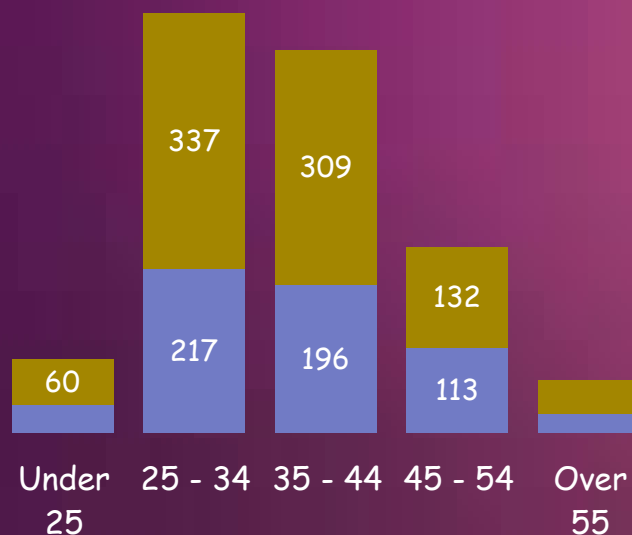
### Education Field wise Attrition



### Job Satisfaction Rating

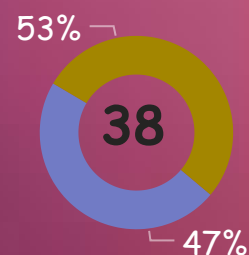
Job Role	1	2	3	4	Total
Healthcare Representative	26	19	43	43	131
Human Resources	10	16	13	13	52
Laboratory Technician	56	48	75	80	259
Manager	21	21	27	33	102
Manufacturing Director	26	32	49	38	145
Research Director	15	16	27	22	80
Research Scientist	54	53	90	95	292
Sales Executive	69	54	91	112	326
Sales Representative	12	21	27	23	83

### Number of Employee by Age Group

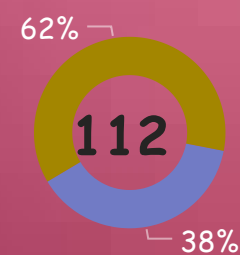


### Attrition rate by Gender for Different Age Groups

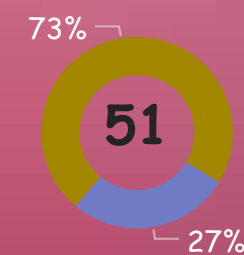
Under 25



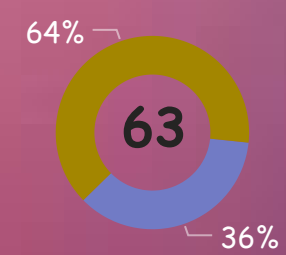
25 - 34



35 - 44



45 - 54



Above 55

