



Summary

Overview

Details

State

All

Grade

All

Good vs Bad Loan

All

BANK LOAN REPORT | SUMMARY

Total Loan Application

38.6K

MTD

4.3K

MOM

6.9%

Total Funded Amount

\$435.8M

MTD

\$54.0M

MOM

13.0%

Total Amount Received

\$473.1M

MTD

\$58.1M

MOM

15.8%

Average Interest Rate

12.0%

MTD

12.4%

MOM

3.5%

Average DTI

13.3%

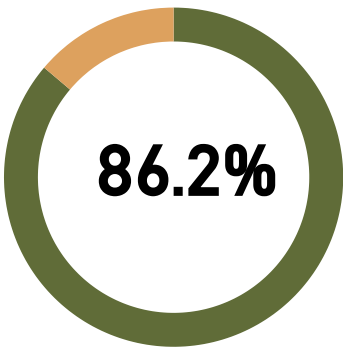
MTD

13.7%

MOM

2.7%

Good Loan Issued



Good Loan Application

33.2K

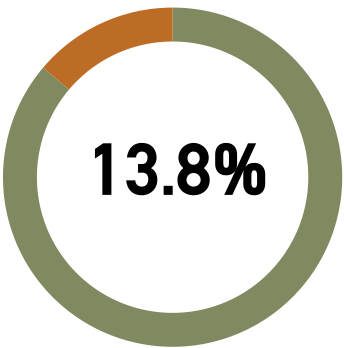
Good Loan Funded Amount

\$370.2M

Good Loan Received Amount

\$435.8M

Bad Loan Issued



Bad Loan Application

5.3K

Bad Loan Funded Amount

\$65.5M

Bad Loan Received Amount

\$37.3M

Loan Status

Loan Status	Total Loan Application	Total Funded Amount	Total Amount Received	MTD Total Funded Amount	MTD Total Amount Received	Avg Interest Rate	AVG DTI
Charged Off	5333	\$6,55,32,225	\$3,72,84,763	\$87,32,775	\$53,24,211	13.88%	14.00%
Current	1098	\$1,88,66,500	\$2,41,99,914	\$39,46,625	\$49,34,318	15.10%	14.72%
Fully Paid	32145	\$35,13,58,350	\$41,15,86,256	\$4,13,02,025	\$4,78,15,851	11.64%	13.17%
Grand Total	38576	\$43,57,57,075	\$47,30,70,933	\$5,39,81,425	\$5,80,74,380	12.05%	13.33%

BANK LOAN REPORT | OVERVIEW



Summary

Overview

Details

State

All



Grade

All



Good vs Bad Loan

All



Select Measure

Total Funded Amount



Total Loan Application

38.6K

MTD

4.3K

MOM

6.9%

Total Funded Amount

\$435.8M

MTD

\$54.0M

MOM

13.0%

Total Amount Received

\$473.1M

MTD

\$58.1M

MOM

15.8%

Average Interest Rate

12.0%

MTD

12.4%

MOM

3.5%

Average DTI

13.3%

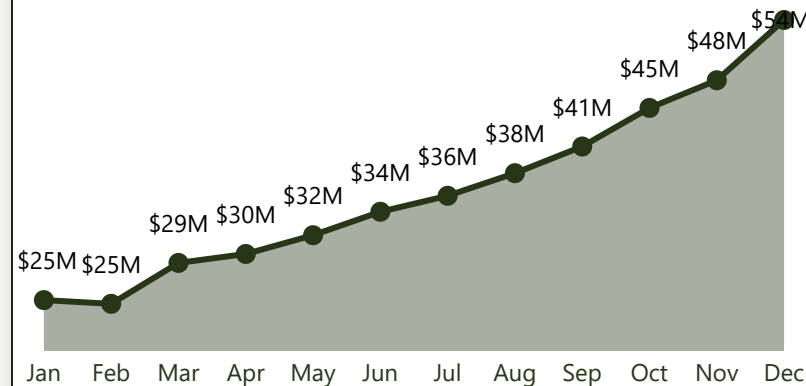
MTD

13.7%

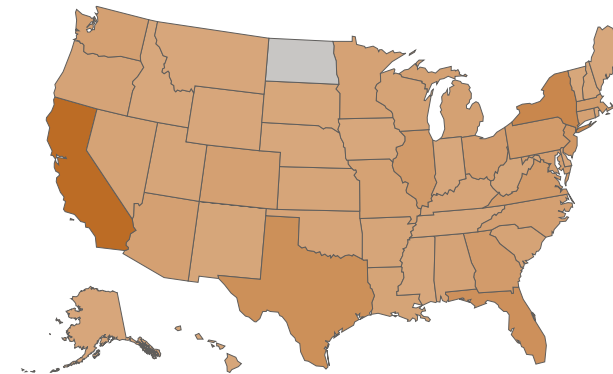
MOM

2.7%

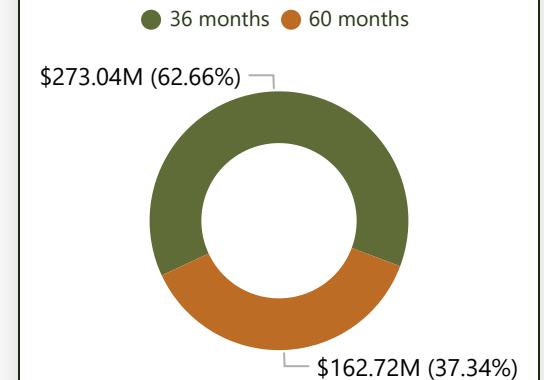
Total Funded Amount by Month



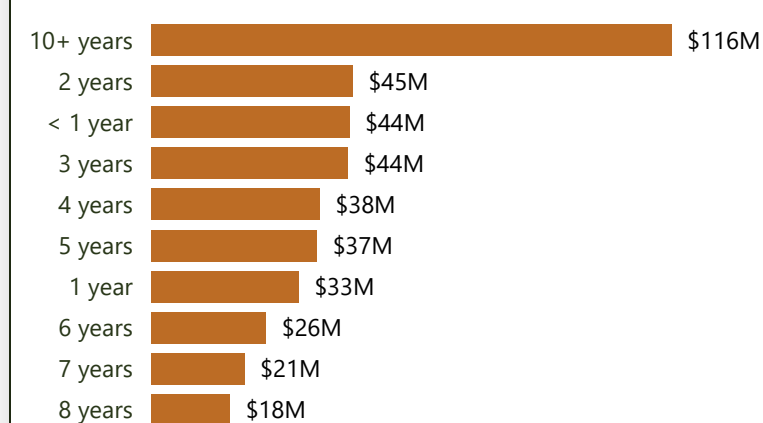
Total Loan Application by State




Total Funded Amount by Term



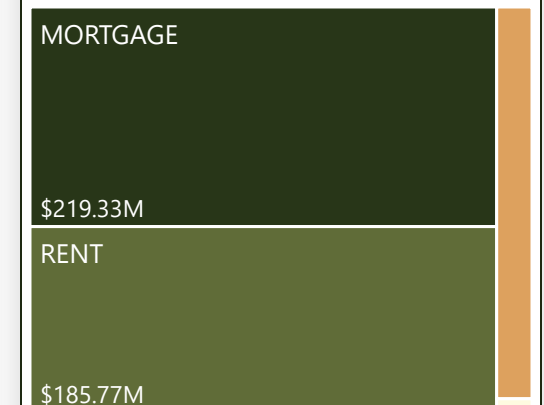
Total Funded Amount by Employee Length



Total Funded Amount by Purpose



Total Funded Amount by Home Ownership





Summary

Overview

Details

State

All

Grade

All

Good vs Bad Loan

All

Select Measure

Total Funded Amount

BANK LOAN REPORT | DETAILS

Total Loan Application

38.6K

MTD

4.3K

MOM

6.9%

Total Funded Amount

\$435.8M

MTD

\$54.0M

MOM

13.0%

Total Amount Received

\$473.1M

MTD

\$58.1M

MOM

15.8%

Average Interest Rate

12.0%

MTD

12.4%

MOM

3.5%

Average DTI

13.3%

MTD

13.7%

MOM

2.7%

Id	Purpose	Home Ownership	Grade	Sub Grade	Issue Date	Total Funded Amount	Sum of Interest Rate	Sum of Installment	Total Amount Received
1077501	credit card	RENT	B	B2	11-12-2021 00:00:00	\$5,000	0.11	162.87	\$5,863
1077430	car	RENT	C	C4	11-02-2021 00:00:00	\$2,500	0.15	59.83	\$1,009
1077175	small business	RENT	C	C5	11-12-2021 00:00:00	\$2,400	0.16	84.33	\$3,006
1076863	other	RENT	C	C1	11-12-2021 00:00:00	\$10,000	0.13	339.31	\$12,232
1075358	other	RENT	B	B5	11-12-2021 00:00:00	\$3,000	0.13	67.79	\$3,513
1075269	wedding	RENT	A	A4	11-12-2021 00:00:00	\$5,000	0.08	156.46	\$5,632
1072053	car	RENT	E	E1	01-01-2021 00:00:00	\$3,000	0.19	109.43	\$3,939
1071795	small business	OWN	F	F2	11-12-2021 00:00:00	\$5,600	0.21	152.39	\$646
1071570	other	RENT	B	B5	11-12-2021 00:00:00	\$5,375	0.13	121.45	\$1,476
1070078	Debt consolidation	OWN	C	C3	11-12-2021 00:00:00	\$6,500	0.15	153.45	\$7,678
1069971	major purchase	MORTGAGE	A	A1	11-12-2021 00:00:00	\$3,600	0.06	109.57	\$3,785
1069908	Debt consolidation	OWN	B	B5	11-12-2021 00:00:00	\$12,000	0.13	402.54	\$13,948
1069866	credit card	RENT	B	B1	11-12-2021 00:00:00	\$3,000	0.10	96.68	\$3,480
1069799	Debt consolidation	MORTGAGE	B	B3	11-12-2021 00:00:00	\$4,000	0.12	132.31	\$4,486
1069759	Debt consolidation	RENT	D	D1	11-12-2021 00:00:00	\$1,000	0.16	35.31	\$1,271
1069742	Debt consolidation	RENT	A	A1	11-12-2021 00:00:00	\$9,200	0.06	280.01	\$9,460
1069740	Debt consolidation	RENT	C	C4	11-12-2021 00:00:00	\$20,250	0.15	484.63	\$27,679
1069710	credit card	OWN	B	B3	11-12-2021 00:00:00	\$10,000	0.12	330.76	\$11,907