

blinkit

India's Last Minute App



Filters

Outlet Location Type

All

Outlet Size

All

Item Type

All



\$1.20M
TOTAL SALES



\$141
AVERAGE SALES



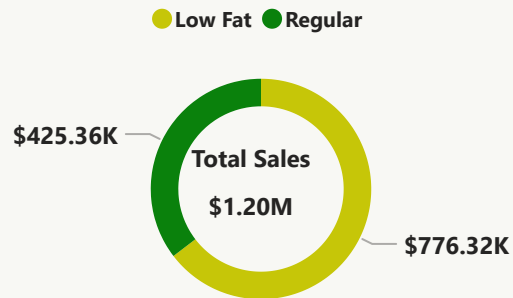
8.523K
NUMBER OF ITEMS



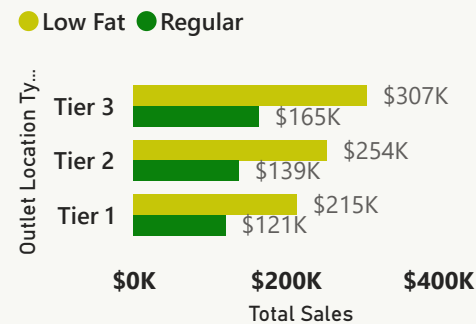
3.9
AVERAGE RATING



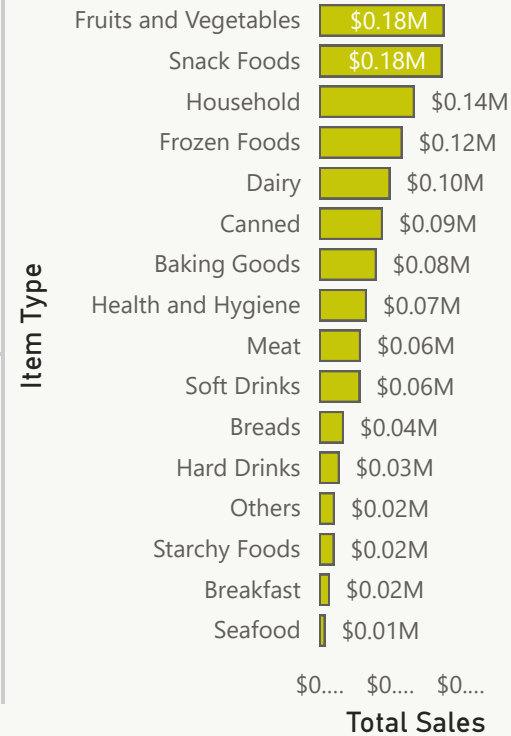
Total Sales by Item Fat Content



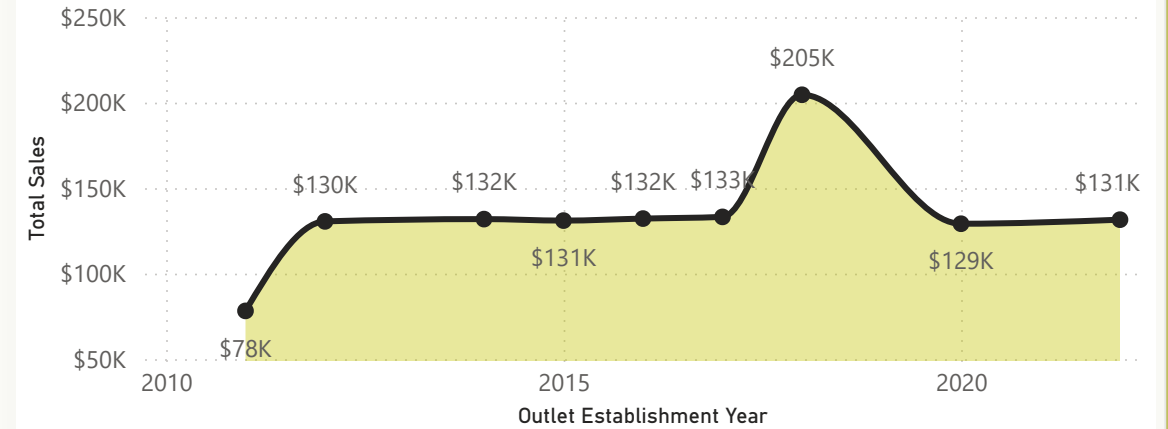
Fat Content by Outlet



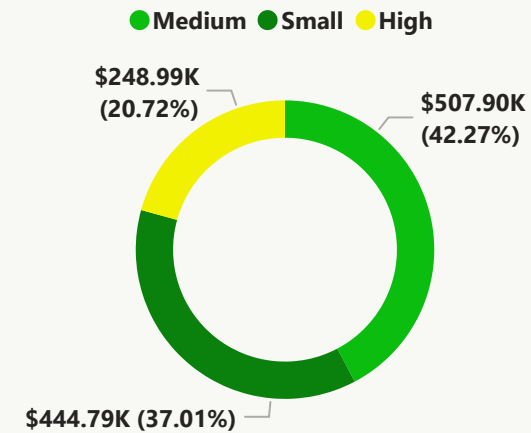
Total Sales by Item Type



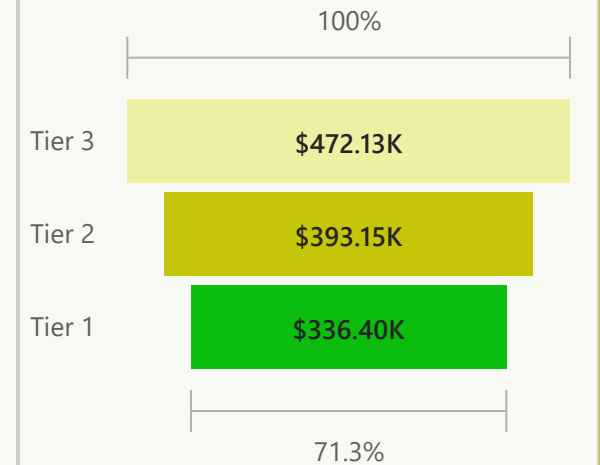
Outlet Establishment



Outlet Size



Outlet Location



Outlet Type	Total Sales	Avg Sales	No. of Items	Avg Rating	Item Visibility
Grocery Store	\$1,51,939.15	\$140	1083	3.9	113.57
Supermarket Type1	\$7,87,549.89	\$141	5577	3.9	338.65
Supermarket Type2	\$1,31,477.78	\$142	928	3.9	56.62
Supermarket Type3	\$1,30,714.67	\$140	935	3.9	54.80