

Credit Card Transaction Report

Q4

Q3

Q2

Q1

F

M

Revenue
55M

Total Interest
8M

Amount
45M

Total Transactions
656K

Week_Start_Date

All

Silver

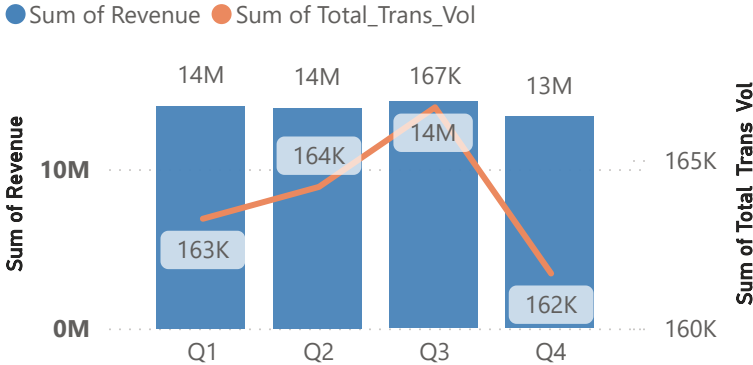
Blue

Gold

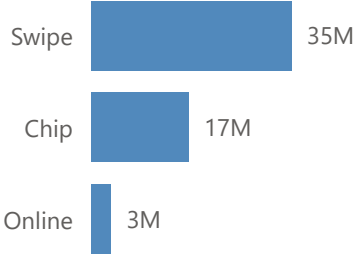
Platinum

Card_Category	Sum of Revenue	Sum of Total_Trans_Amt	Sum of Interest_Earned
Blue	4,61,39,397.74	36957875	64,95,887.74
Silver	55,86,332.28	4586746	8,12,081.28
Gold	24,54,072.16	2024078	3,73,784.16
Platinum	11,35,608.05	953314	1,61,629.05
Total	5,53,15,410.23	44522013	78,43,382.23

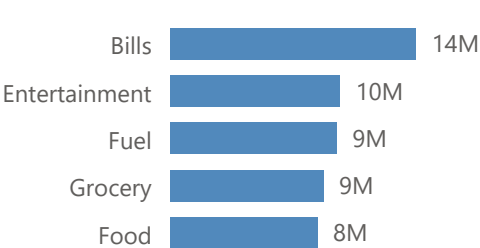
QTR Revenue & Total Trans Count



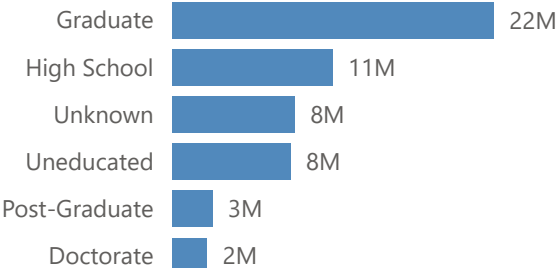
Revenue by Chip Type



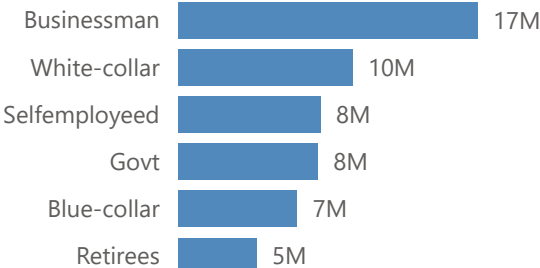
Revenue by Expenditure Type




Revenue by Education Type



Revenue by Job Type



Revenue by Card Type



Credit Card Customer Report

Q4

Q3

Q2

Q1

Week_Start_Date

All

Swipe

Online

Chip

Silver

Blue

Gold

Platinum

Revenue

55M

Total Interest

8M

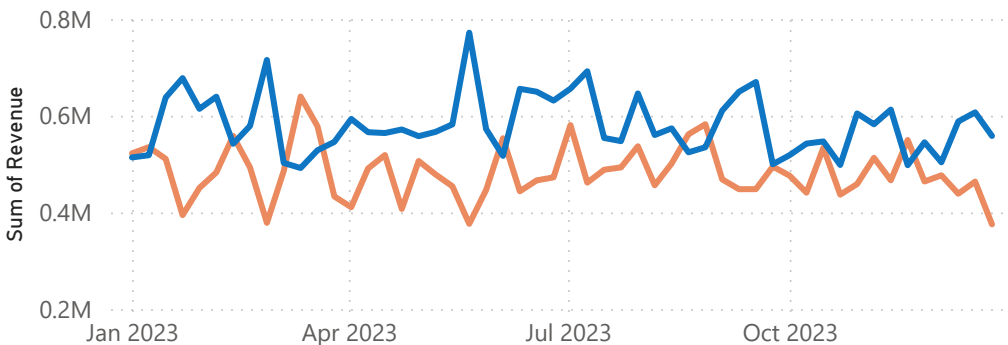
Income

576M

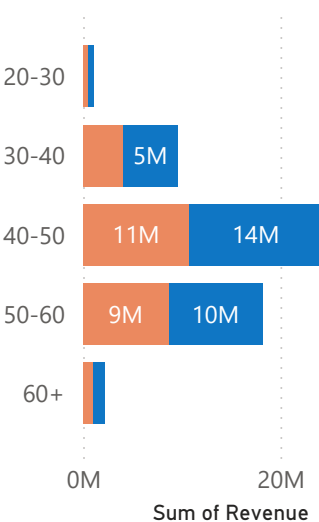
CSS

3.19

Revenue by Week



Revenue by Age Group



M

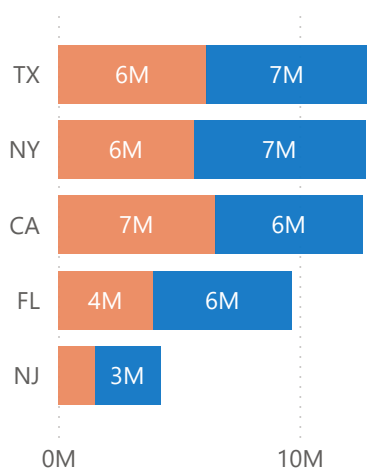
30M

F

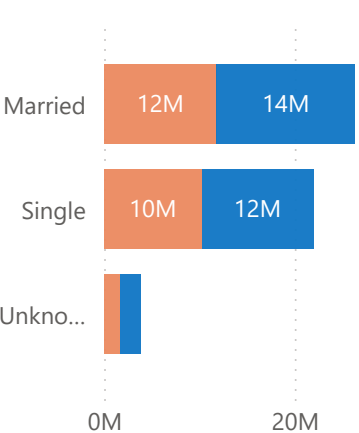
25M

Customer_Job	Sum of Revenue	Sum of Interest_Earned	Sum of Income
Businessman	1,73,87,832.31	25,39,390.31	186959919
White-collar	1,01,14,655.93	14,41,073.93	103930055
Govt	81,11,701.37	11,60,016.37	88773989
Selfemployed	82,61,757.81	11,19,741.81	75313288
Blue-collar	69,04,278.57	9,52,800.57	72262158
Total	5,53,15,410.23	78,43,382.23	575914439

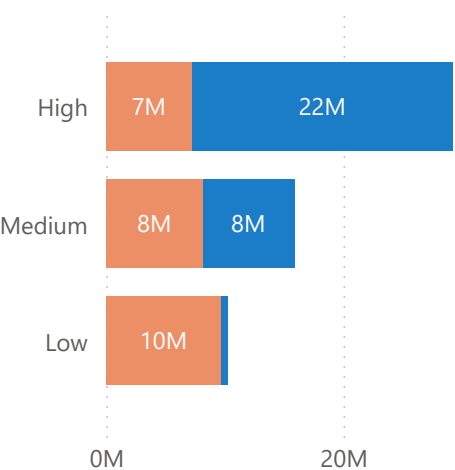
Revenue by Top 5 States



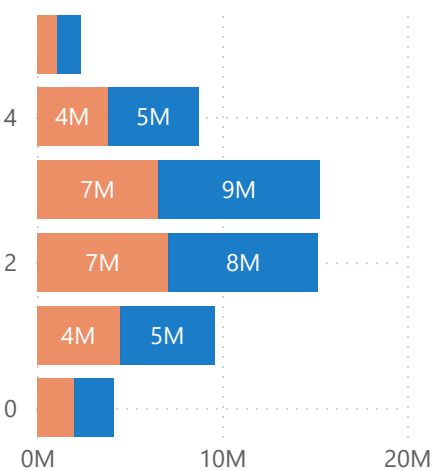
Revenue by Marital Status



Revenue by Income Group



Revenue by Dependent



Revenue by Education Level

