

16.89M

Profit

FINANCIAL DATA ANALYSIS


1.13M

Units Sold

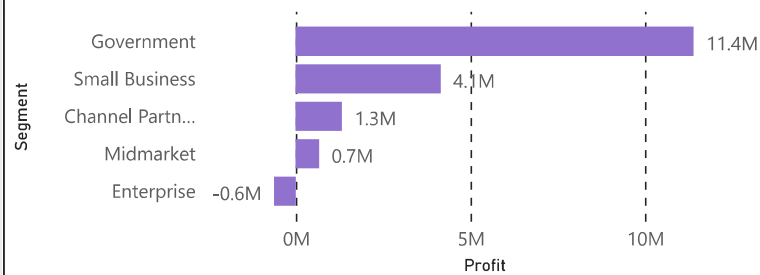
127.93M

Gross Sales

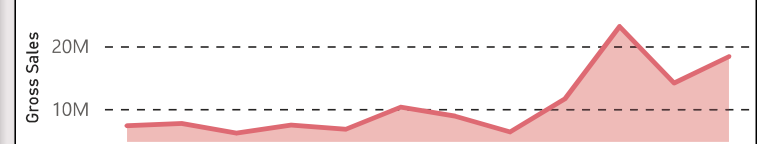
Profit by Country



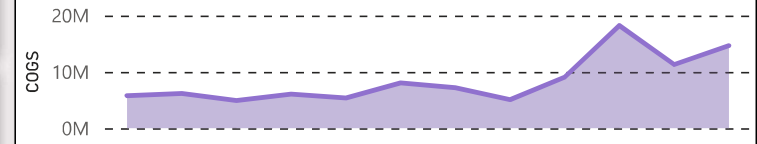
Profit by Segment



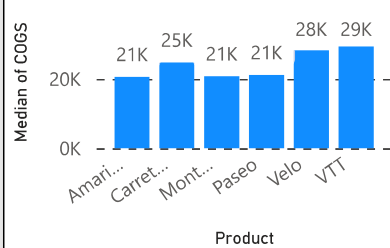
Gross Sales by Month Name



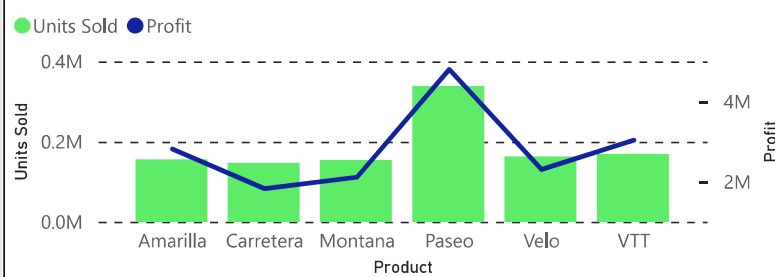
COGS by Month Name



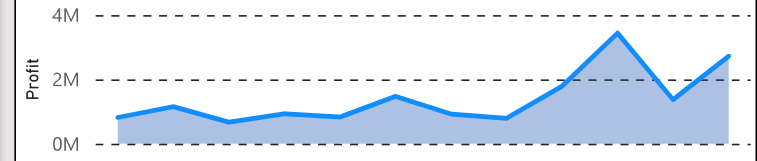
Median of COGS by Product



Units Sold and Profit by Product



Profit by Month Name



Product	January	February	March	April	May	June	July	August	September	October	November	December	Total
Paseo	3,916,093.34	9,136,240.00	47,876,050.00	1,601,253.30	4,031,172.83	6,226,671.81	4,331,175.49	64,795.98	2,225,571.12	3,236,059.99	11,066,052.22	9,298,880.43	47,974,379.95
VTT	71,854.82	3,852,850.00	9,699.56	2,525,769.90	40,737.66	32,039.56	25,720.00	4,318,720.00	4,983,301.08	7,718,803.75	-3,160.45	5,178,878.14	30,346,608.02
Amarilla	-35,162.55	6,232,275.00	1,391,790.00	66,134.40	-32,255.50	1,268,490.03	26,787.54	1,069,916.40	6,357,212.23	6,826,620.89	75,846.75	3,981,191.87	28,141,104.06
Velo	33,366.28	-20,943.75	55,917.36	89,802.30	23,387.31	3,858,623.35	3,333,606.00	71,311.45	11,556.90	10,797,709.31	85,740.28	1,566,676.68	23,059,992.47
Montana	2,939,684.00	7,220.82	35,667.90	3,372,050.50	3,537,733.16	1,155,545.32	44,378.65	1,626,850.90	3,647,226.62	2,660,493.36	55,395.43	78,177.82	21,147,754.88
Carretera	58,392.40	62,347.92	3,815,270.00	24,140.18	39,864.60	1,907,850.75	60,198.00	-46,515.31	53,872.32	3,159,991.72	49,675.27	6,365,525.04	18,268,040.89
Total	8,140,286.68	11,485,547.39	6,698,666.87	9,299,984.57	8,286,400.60	14,737,753.82	9,238,656.68	7,910,664.20	17,867,735.27	34,397,810.02	13,701,102.50	27,173,329.98	1,689,370,226.00