

Credit card Transaction Report

Count of Client_Num by Qtr

Q2

Q3

Q1

Q4

Week_Start_Date

All

Revenue

55M

Total Interest

8M

income

576M

Transaction Count

3.19

Average of Client_Num by Card_Category

Silver

Blue

Gold

Platinum

Gender

M

F

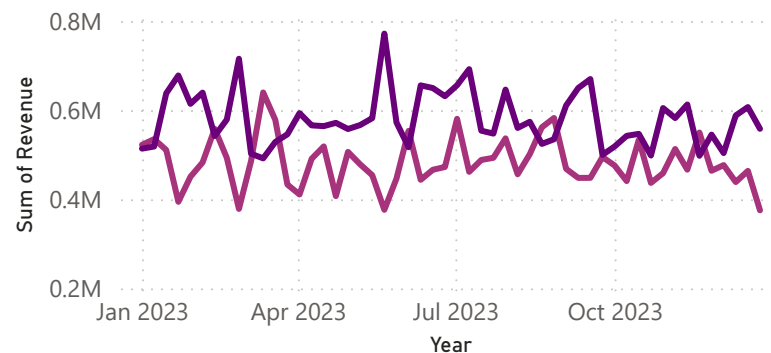
Average of Client_Num by incomegroup

Med

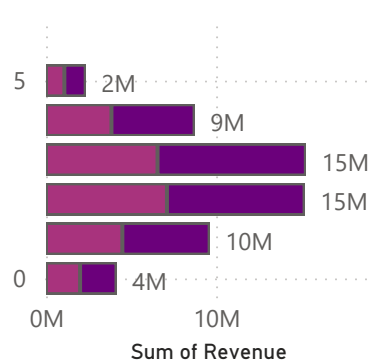
low

High

Revenue by Week



Revenue by Dependent



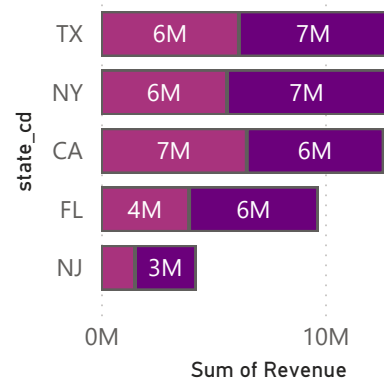
Sum of Revenue	Customer_Job	Sum of Income	Sum of Interest_Earned
1,73,87,832.31	Businessman	186959919	25,39,390.31
1,01,14,655.93	White-collar	103930055	14,41,073.93
82,61,757.81	Selfemployeed	75313288	11,19,741.81
81,11,701.37	Govt	88773989	11,60,016.37
69,04,278.57	Blue-collar	72262158	9,52,800.57
45,35,184.24	Retirees	48675030	6,30,359.24
5,53,15,410.23		575914439	78,43,382.23

Top 5 States

Gender

F

M

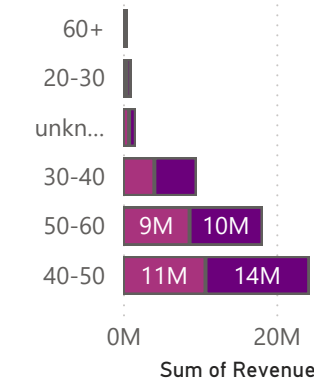


Revenue by Age Group

Ge...

F

M

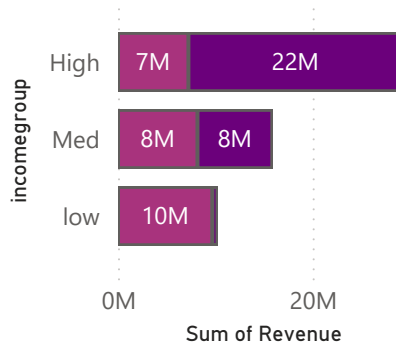


Revenue by Income Group

Gend...

F

M

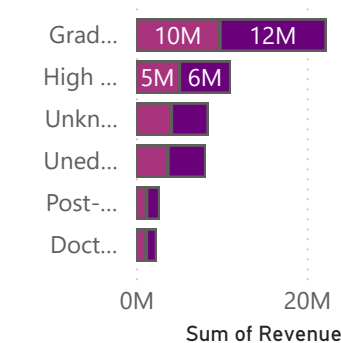


Revenue by Education

Gen...

F

M



Revenue by Marital Status

Gend...

F

M

