

SUPER STORE SALES DASHBOARD

Central

East

South

West

SALES

2M

QUANTITY

22K

PROFIT

175K

AVERAGE SHIPPING DAYS

4

Sales by Category

Office Supplies



0.64M

Technology



0.47M


Furniture



0.45M

Sales by Sub-Category

Phones



0.20M

Chairs



0.18M

Binders



0.17M

Sales by Ship mode

Standard Class



0.33M

Second Class



0.11M

First Class



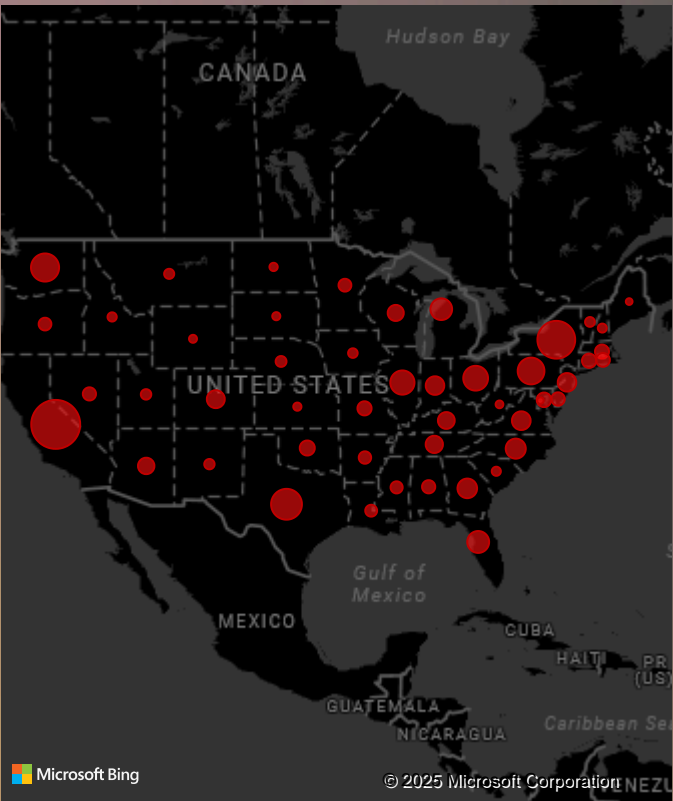
0.08M

Same Day



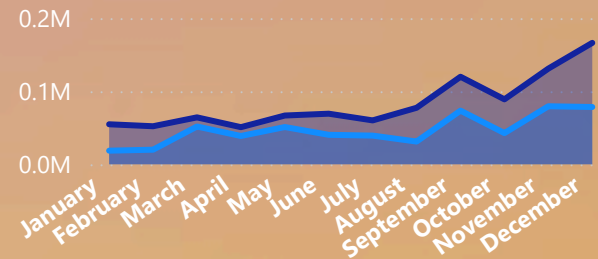
0.03M

Sum of Sales and Sum of Profit by State



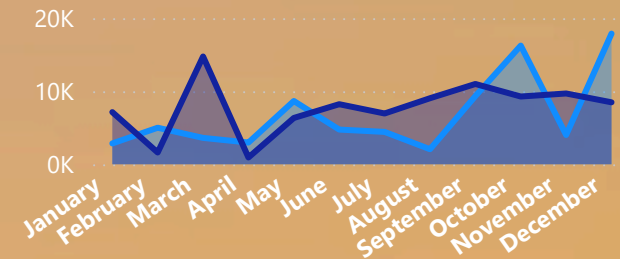
Monthly sales by YoY

Year ● 2019 ● 2020



Sales Profit by YoY

Year ● 2019 ● 2020



Sum of Sales by Segment

Home Office

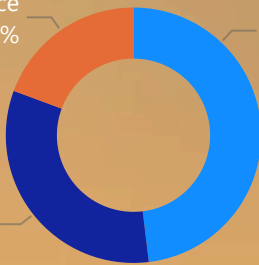
19%

Consumer

48%

Corporate

33%



Sum of Sales by Payment Mode

Cards

22%

COD

43%

Online

35%

