

ED Arrival Information

Expected	Arrival	Acuity	
-	10/12/2023 16:56	3 - Urgent	
Means of arrival	Escorted by	Service	Admission type
Personal Transportation	FAMILY MEMBER	Emergency Medicine	Emergency
Arrival complaint			
HBP			

Chief Complaint

Complaint	Comment
Tachycardia	Pt reports HR 120 today.

ED Treatment Team

Provider	Role	From	To	Phone	Pager
Gupta, Prashant, MD	Attending Provider	10/12/23 1701	10/12/23 1823	318-346-6681	--
Judice, Ricky, RN	Registered Nurse	10/12/23 1702	--	--	--

ED Vitals

Date/Time	Temp	Pulse	Resp	BP	MAP (mmHg)	BP Locatio n	Patient Positio n	SpO2	(RETIR ED) O2 Device (Oxyge n Therap y)	Weight	Who
10/12/23 1802	--	83	15	130/96 ?	107	--	--	95 %	--	--	RJ
10/12/23 1701	97.2 °F (36.2 °C)	90	18	154/96 ?	--	Right arm	--	96 %	--	82.1 kg (181 lb)	CR

ED Notes

ED Notes by Judice, Ricky, RN

10/12/2023 5:03 PM

Author: Judice, Ricky, RN

Service: Emergency Medicine

Author Type: Registered Nurse

Filed: 10/12/2023 5:05 PM

Creation Time: 10/12/2023 5:03 PM

Status: Signed

Editor: Judice, Ricky, RN (Registered Nurse)

Pt ambulated to ed rm 3 from lobby. Aaox4. Pt reports high heart rate at home of 122. Pt states he was getting ready to bbq at the time he noticed his hr getting high. Pt's current hr is 97 in the room. Pt denies any chest pain or SOB. Pt was seen here on Sunday for the same symptoms and told to follow up with pcp which he saw on Tuesday but states he did not talk about the hr or given any new meds. Pt in no distress. On monitors. Wctm^[RJ.1]

Attribution Key

RJ.1 - Judice, Ricky, RN on 10/12/2023 5:03 PM

ED Provider Notes

ED Provider Notes by Gupta, Prashant, MD at 10/12/2023 6:04 PM

Author: Gupta, Prashant, MD Service: Emergency Medicine Author Type: Physician
Filed: 10/12/2023 6:19 PM Creation Time: 10/12/2023 6:04 PM Status: Addendum
Editor: Gupta, Prashant, MD (Physician)
Related Notes: Original Note by Gupta, Prashant, MD (Physician) filed at 10/12/2023 6:13 PM

Encounter Date:[PG.1] 10/12/2023[PG.2]

History[PG.1]

Chief Complaint

Patient presents with:

- Tachycardia
Pt reports HR 120 today.[PG.2]

Pt reports HR 120 today.

The history is provided by the patient.[PG.1]

Palpitations[PG.3]

This is a new problem. The current episode started just prior to arrival. The problem has been waxing and waning. Associated symptoms include shortness of breath. Pertinent negatives include no chest pain and no chest pressure. He has tried nothing for the symptoms. Risk factors include being male, smoking/tobacco exposure and a sedentary lifestyle.[PG.1]

Review of patient's allergies indicates:

No Known Allergies

Past Medical History:

Diagnosis	Date
-----------	------

- CVA (cerebral vascular accident)
- Hyperlipidemia
- Hypertension

Past Surgical History:

Procedure	Laterality	Date
-----------	------------	------

- ADENOIDECTOMY
- COLONOSCOPY
- HERNIA REPAIR
- TONSILLECTOMY

History reviewed. No pertinent family history.

Social History

Tobacco Use

- Smoking status: Former
Current packs/day: 0.00
Average packs/day: 0.3 packs/day for 8.0 years (2.0 ttl pk-yrs)
Types: Cigars, Cigarettes
Start date: 10/19/2014
Quit date: 10/19/2022
Years since quitting: 0.9
- Smokeless tobacco: Never

Substance Use Topics

ED Provider Notes (continued)

ED Provider Notes by Gupta, Prashant, MD at 10/12/2023 6:04 PM (continued)

- Alcohol use: Not Currently
- Drug use: Not Currently^[PG.2]

Review of Systems

Constitutional: Negative.

HENT: Negative.

Eyes: Negative.

Respiratory: Positive for shortness of breath.

Cardiovascular: Positive for palpitations. Negative for chest pain.

Gastrointestinal: Negative.

Endocrine: Negative.

Genitourinary: Negative.

Musculoskeletal: Negative.

Skin: Negative.

Allergic/Immunologic: Negative.

Neurological: Negative.

Hematological: Negative.

Psychiatric/Behavioral: Negative.

All other systems reviewed and are negative.

Physical Exam^[PG.1]

Initial Vitals [10/12/23 1701]

BP	Pulse	Resp	Temp	SpO2
(1) 154/96	90	18	97.2 °F (36.2 °C)	96 %

MAP

..^[PG.2]

Physical Exam

Nursing note and vitals reviewed.

Constitutional: He appears well-developed and well-nourished.

HENT:

Head: Normocephalic and atraumatic.

Eyes: EOM are normal. Pupils are equal, round, and reactive to light.

Neck: Neck supple.

Normal range of motion.

Cardiovascular: Normal rate, regular rhythm and intact distal pulses. Exam reveals no gallop and no friction rub.

Pulmonary/Chest: Breath sounds normal. No respiratory distress. He has no rhonchi. He exhibits no tenderness.

Abdominal: Abdomen is soft. Bowel sounds are normal.

Musculoskeletal:

General: Normal range of motion.

Cervical back: Normal range of motion and neck supple.

Neurological: He is alert and oriented to person, place, and time. He has normal strength. GCS score is 15.

GCS eye subscore is 4. GCS verbal subscore is 5. GCS motor subscore is 6.

Skin: Skin is warm and dry.

ED Provider Notes (continued)

ED Provider Notes by Gupta, Prashant, MD at 10/12/2023 6:04 PM (continued)

Psychiatric: He has a normal mood and affect. His behavior is normal. Judgment and thought content normal.

ED Course

Procedures^[PG.1]

Labs Reviewed

COMPREHENSIVE METABOLIC PANEL - Abnormal;

Notable for the following components:

Result	Value
Potassium Level	3.1 (*)
Glucose Level	136 (*)
Globulin	3.6 (*)

All other components within normal limits

CBC WITH DIFFERENTIAL - Abnormal; Notable for the following components:

RBC	4.56 (*)
Hgb	13.8 (*)
Hct	40.7 (*)

All other components within normal limits

TSH - Normal

CK - Normal

CK-MB - Normal

TROPONIN I - Normal

B-TYPE NATRIURETIC PEPTIDE - Normal

CBC W/ AUTO DIFFERENTIAL

Narrative:

The following orders were created for panel order

CBC auto differential.

Procedure	Abnormality
Status	

CBC with Differential[1017421858] Abnormal
Final result

Please view results for these tests on the individual orders.^[PG.2]

EKG Readings: (Independently Interpreted)

Rhythm:^[PG.1] Normal Sinus Rhythm^[PG.3]. Ectopy:^[PG.1] No Ectopy^[PG.3]. Conduction:^[PG.1] Normal^[PG.3]. Axis:^[PG.1] Left Axis Deviation^[PG.3]. Clinical Impression:^[PG.1] Normal Sinus Rhythm and Left Ventricular Hypertrophy (LDH)^[PG.3] Other Impression:^[PG.1] prolonged QT^[PG.3]

ECG Results

EKG 12-lead (In process)

Result time 10/12/23 17:51:23

In process by Interface, Lab In Hlseven (10/12/23 17:51:23)

Narrative:

Test Reason : R07.9,

ED Provider Notes (continued)

ED Provider Notes by Gupta, Prashant, MD at 10/12/2023 6:04 PM (continued)

Vent. Rate : 083 BPM Atrial Rate : 083 BPM
P-R Int : 206 ms QRS Dur : 118 ms
QT Int : 446 ms P-R-T Axes : 015 -39 040 degrees
QTc Int : 524 ms

Normal sinus rhythm
Possible Left atrial enlargement
Left axis deviation
LVH with QRS widening
Cannot rule out Septal infarct (cited on or before 17-APR-2023)
Prolonged QT
Abnormal ECG
When compared with ECG of 08-OCT-2023 12:58,
Non-specific change in ST segment in Lateral leads

Referred By: AAAREFERR
SELF Confirmed By:

Imaging Results

X-Ray Chest PA And Lateral (Final result)

Result time 10/12/23 17:54:15

Final result by Sachasinh, Rachadip S., MD (10/12/23 17:54:15)

Impression:

Hypoerated lungs otherwise unremarkable

Electronically signed by: Rachadip Sachasinh
Date: 10/12/2023
Time: 17:54

Narrative:

EXAMINATION:
XR CHEST PA AND LATERAL

CLINICAL HISTORY:
Chest Pain;

TECHNIQUE:
PA and lateral views of the chest were performed.

COMPARISON:
10/08/2023

FINDINGS:
The lungs are hypoerated which accentuates the bronchovascular markings but no infiltrate is seen. The heart is normal in appearance. The pulmonary vascularity is unremarkable. No pleural effusion is seen.

ED Provider Notes (continued)

ED Provider Notes by Gupta, Prashant, MD at 10/12/2023 6:04 PM (continued)

Bones and joints show no acute abnormality. Postsurgical changes are seen in the right shoulder

Medications - No data to display^[PG.2]

Medical Decision Making^[PG.1]

Workup here is completely normal. Heart rate has not exceeded 90-100 beats per minute. No chest pain no shortness of breath. Otherwise unremarkable exam. I advised the patient follow up with his primary care physician as well as his cardiologist. We will place a holter monitor here, and have patient follow up with Thomassee^[PG.3]

Amount and/or Complexity of Data Reviewed

Labs: ordered.

Radiology: ordered.

ECG/medicine tests:^[PG.1] ordered^[PG.3].

Clinical Impression:^[PG.1]

Final diagnoses:

[R07.9] Chest pain

[R00.2] Palpitations with regular cardiac rhythm

[R00.2] Palpitations (Primary)

ED Disposition	Condition
Discharge	Stable

ED Prescriptions

None

Follow-up Information

Follow up With	Specialties	Details	Why	Contact Info
Bergeaux, Scott J, MD	Family Medicine	In 3 days	As needed	707 N Montgomery Ave Kaplan LA 70548 337-643-6219 ^[PG.2]

ED Provider Notes (continued)

ED Provider Notes by Gupta, Prashant, MD at 10/12/2023 6:04 PM (continued)

Gupta, Prashant, MD
10/12/23 1813^[PG.4]

Gupta, Prashant, MD
10/12/23 1819
[PG.2]

Electronically signed by Gupta, Prashant, MD at 10/12/2023 6:13 PM

Electronically signed by Gupta, Prashant, MD at 10/12/2023 6:19 PM

Attribution Key

PG.1 - Gupta, Prashant, MD on 10/12/2023 6:04 PM

PG.2 - Gupta, Prashant, MD on 10/12/2023 6:19 PM

PG.3 - Gupta, Prashant, MD on 10/12/2023 6:17 PM

PG.4 - Gupta, Prashant, MD on 10/12/2023 6:13 PM

ED Diagnoses

Diagnosis	Comment	Associated Orders
Final diagnoses		
Chest pain	--	EKG 12-LEAD
Palpitations with regular cardiac rhythm	--	HOLTER MONITOR - 24 HOUR (CUPID ONLY)
Palpitations	--	HOLTER MONITOR - 24 HOUR (CUPID ONLY)

ED Disposition

ED Disposition	Condition	Comment
Discharge	Stable	--

Patient Care Timeline

No data selected in time range

Lab Results

CBC auto differential (Final result)

Result time 10/12/23 17:24:27

Final result

Narrative:

The following orders were created for panel order CBC auto differential.

Procedure	Abnormality	Status
-----	-----	-----
CBC with Differential[1017421858]	Abnormal	Final result

Please view results for these tests on the individual orders.

Comprehensive metabolic panel (Final result)

Collection Time	Result Time	Sodium	Potassium	Chloride	CO2	Glucose	BUN	Creatinine	Calcium	Total Prot	Albumin
10/12/23	10/12/23	139	3.1 ▼	103	25	136 ^	11.0	0.80	9.7	7.4	3.8
17:22:00	17:42:10										

Previous Results

10/08/23	10/08/23	140	3.2 ▼	102	25	123 ^	13.0	1.42 ^	9.9	7.7 ^	4.0
13:34:00	13:56:28										
08/22/23	08/22/23	144	4.0	108 ^	28	86	9.0	0.84	9.4	7.1	3.7
09:06:00	11:51:31										
07/06/23	07/06/23	143	3.9	110 ^	27	103	9.0	0.83	9.8	7.4	3.7
08:32:00	09:21:47										
12/06/22	12/06/22	142	3.9	108 ^	26	89	12.0	0.93	9.4	7.5	3.8
09:02:00	09:48:08										
08/04/22	08/04/22	143	3.7	107	28	91	13.0	0.92	9.1	7.4	3.8
11:53:00	12:15:27										

Collection Time	Result Time	Globulin	A/G Ratio	Bili Total	Alk Phos	ALT	AST	eGFR
10/12/23	10/12/23	3.6 ^	1.1	0.9	69	36	32	>60
17:22:00	17:42:10							

Previous Results

10/08/23	10/08/23	3.7 ^	1.1	1.1	88	63 ^	55 ^	53
13:34:00	13:56:28							
08/22/23	08/22/23	3.4	1.1	0.6	76	35	38 ^	>60
09:06:00	11:51:31							
07/06/23	07/06/23	3.7 ^	1.0 ▼	0.8	80	19	25	>60
08:32:00	09:21:47							
12/06/22	12/06/22	3.7 ^	1.0 ▼	0.6	75	32	27	>60
09:02:00	09:48:08							
08/04/22	08/04/22	3.6 ^	1.1	0.5	97	26	25	
11:53:00	12:15:27							

Final result

Lab Results (continued)

TSH (Final result)

Collection Time	Result Time	TSH
10/12/23	10/12/23	0.531
17:22:00	18:00:57	

Final result

CPK (Final result)

Collection Time	Result Time	Total CK
10/12/23	10/12/23	86
17:22:00	17:42:10	

Previous Results

10/08/23	10/08/23	77
13:34:00	13:56:28	
08/26/21	08/26/21	77
07:45:00	07:45:00	
05/04/21	05/04/21	91
00:57:00	01:24:03	
08/22/20	08/22/20	1,818 ^
18:31:00	19:00:00	
05/12/20	05/12/20	59
10:17:00	10:17:00	

Final result

CK-MB (Final result)

Collection Time	Result Time	CK MB
10/12/23	10/12/23	2.1
17:22:00	18:00:57	

Previous Results

10/08/23	10/08/23	2.0
13:34:00	14:01:48	
05/04/21	05/04/21	2.5
00:57:00	01:30:43	
08/22/20	08/22/20	17.0 ^
18:31:00	19:07:00	

Final result

Troponin I (Final result)

Collection Time	Result Time	Troponin-I
-----------------	-------------	------------

Lab Results (continued)

Time	10/12/23	0.010
17:22:00	17:43:33	

Previous Results

10/08/23	10/08/23	0.031
13:34:00	14:00:48	
05/04/21	05/04/21	<0.01
12:22:00	12:53:22	
05/04/21	05/04/21	<0.01
06:56:00	07:34:29	
05/04/21	05/04/21	<0.01
00:57:00	01:31:44	
08/22/20	08/22/20	<0.01
18:31:00	19:07:00	

Final result

Brain natriuretic peptide (Final result)

Collection Time	Result Time	BNP
10/12/23	10/12/23	22.0
17:22:00	17:48:54	

Previous Results

10/08/23	10/08/23	26.2
13:34:00	14:05:09	
05/04/21	05/04/21	51
00:57:00	01:46:42	

Final result

ⓘ CBC with Differential (Final result)

Collection Time	Result Time	WBC	RBC	Hgb	Hct	MCV	MCH	MCH C	RDW	Platel et	MPV
10/12/23	10/12/23	5.93	4.56	13.8	40.7	89.3	30.3	33.9	12.6	148	9.2
17:22:00	17:24:27		▼	▼	▼						

Previous Results

10/08/23	10/08/23	9.45	5.14	15.8	45.3	88.1	30.7	34.9	12.1	158	9.6
13:34:00	13:40:27										
08/22/23	08/22/23	4.76	4.59	14.1	42.4	92.4	30.7	33.3	12.8	138	10.2
09:06:00	10:51:58		▼								
07/06/23	07/06/23	5.78	4.76	14.6	43.5	91.4	30.7	33.6	13.6	144	10.0
08:32:00	08:58:34										
12/06/22	12/06/22	4.8	4.85	14.5	43.7	90.1	29.9	33.2	13.3	149	9.1
09:02:00	09:24:45										
08/04/22	08/04/22	5.6	4.49	13.2	40.0	89.1	29.4	33.0	13.2	128	9.4
11:53:00	12:05:35		▼	▼	▼					▼	

Collection Time	Result Time	Neutr o Auto	Lymp h %	Mono Auto	Eos Auto	Baso phil Auto	Abs Lymp h	Abs Neutr o	Abs Mono	Abs Eos	Abs Baso
-----------------	-------------	--------------	----------	-----------	----------	----------------	------------	-------------	----------	---------	----------

Lab Results (continued)

10/12/23	10/12/23	70.2	17.9	9.3	1.9	0.5	1.06	4.17	0.55	0.11	0.03
17:22:00	17:24:27										

Previous Results

10/08/23	10/08/23	62.2	25.1	10.1	1.4	0.7	2.37	5.88	0.95	0.13	0.07
13:34:00	13:40:27										
08/22/23	08/22/23	50.6	34.2	10.5	3.2	1.1	1.63	2.41	0.50	0.15	0.05
09:06:00	10:51:58										
07/06/23	07/06/23	66.2	24.4	7.1	1.2	0.9	1.41	3.83	0.41	0.07	0.05
08:32:00	08:58:34										
12/06/22	12/06/22	51.1	34.2	10.6	2.9	0.8	1.65	2.5	0.51	0.14	0.04
09:02:00	09:24:45										
08/04/22	08/04/22	51.5	32.6	11.2	3.4	1.1	1.83	2.9	0.63	0.19	0.06
11:53:00	12:05:35										

Collection Time	Result Time	IG#	IG%	NRBC%
10/12/23	10/12/23	0.01	0.2	0.0
17:22:00	17:24:27			

Previous Results

10/08/23	10/08/23	0.05 ^	0.5	0.0
13:34:00	13:40:27			
08/22/23	08/22/23	0.02	0.4	0.0
09:06:00	10:51:58			
07/06/23	07/06/23	0.01	0.2	0.0
08:32:00	08:58:34			
12/06/22	12/06/22	0.02	0.4	0.0
09:02:00	09:24:45			
08/04/22	08/04/22	0.01	0.2	0.0
11:53:00	12:05:35			

Final result

Imaging Results

X-Ray Chest PA And Lateral (Final result)

Result time 10/12/23 17:54:15

Final result by Sachasinh, Rachadip S., MD (10/12/23 17:54:15)

Impression:

Hypoaerated lungs otherwise unremarkable

Electronically signed by: Rachadip Sachasinh
Date: 10/12/2023
Time: 17:54

Narrative:

EXAMINATION:
XR CHEST PA AND LATERAL

CLINICAL HISTORY:
Chest Pain;

TECHNIQUE:
PA and lateral views of the chest were performed.

Imaging Results (continued)

COMPARISON:
10/08/2023

FINDINGS:

The lungs are hypoaerated which accentuates the bronchovascular markings but no infiltrate is seen. The heart is normal in appearance. The pulmonary vascularity is unremarkable. No pleural effusion is seen. Bones and joints show no acute abnormality. Postsurgical changes are seen in the right shoulder

ECG Results

EKG 12-lead (Final result)

Result time 10/12/23 20:26:20

Final result

Narrative:

Test Reason : R07.9,

Vent. Rate : 083 BPM Atrial Rate : 083 BPM
P-R Int : 206 ms QRS Dur : 118 ms
QT Int : 446 ms P-R-T Axes : 015 -39 040 degrees
QTc Int : 524 ms







Normal sinus rhythm
Possible Left atrial enlargement
Left axis deviation
LVH with QRS widening
Cannot rule out Septal infarct (cited on or before 17-APR-2023)
Prolonged QT
Abnormal ECG
When compared with ECG of 08-OCT-2023 12:58,
Non-specific change in ST segment in Lateral leads
Confirmed by Abboud MD, Lucien (3638) on 10/12/2023 8:26:09 PM

Referred By: AAAREFERR
SELF Confirmed By: Lucien Abboud MD





Medication Administration through 10/16/2023 0004

None

Home Medications

	Taking?	Last Dose	Start Date	End Date	Provider
 amLODIPine (NORVASC) 5 MG tablet Take 1 tablet (5 mg total) by mouth every morning.	--	--	08/07/23	--	Bergeaux, Scott J, MD
 baclofen (LIORESAL) 20 MG tablet	--	--	08/01/22	--	Provider, Historical
 cloNIDine (CATAPRES) 0.1 MG tablet	--	--	04/28/23	--	Provider, Historical
 clopidogrel (PLAVIX) 75 mg tablet Take 1 tablet (75 mg total) by mouth once daily.	--	--	08/07/23	--	Bergeaux, Scott J, MD
 COREG 6.25 mg tablet	--	--	04/20/23	--	Provider, Historical
 hydrALAZINE (APRESOLINE) 25 MG tablet	--	--	10/06/23	--	Provider, Historical

Home Medications (continued)

	Taking?	Last Dose	Start Date	End Date	Provider
 HYDROcodone-acetaminophen (NORCO) 10-325 mg per tablet	--	--	08/01/22	--	Provider, Historical
 losartan (COZAAR) 50 MG tablet	--	--	07/06/23	--	Provider, Historical
 memantine (NAMENDA) 5 MG Tab	--	--	05/16/23	--	Provider, Historical
 potassium chloride (KLOR-CON) 8 MEQ TbSR TAKE 1 TABLET BY MOUTH TWICE DAILY Notes: Requesting 1 year supply	--	--	07/24/23	--	Bergeaux, Scott J, MD

Medication Documentation Review Audit

Reviewed by Ramsey, Candace, RN (Registered Nurse) on 10/12/23 at 1704

Medication	Order	Taking?	Sig	Documenting Provider	Last Dose	Status
amLODIPine (NORVASC) 5 MG tablet	9793935 17		Take 1 tablet (5 mg total) by mouth every morning.	Bergeaux, Scott J, MD		Active
baclofen (LIORESAL) 20 MG tablet	8271777 55			Provider, Historical		Active
cloNIDine (CATAPRES) 0.1 MG tablet	9366278 70		Take 0.1 mg by mouth 2 (two) times daily as needed.	Provider, Historical		Active
clopidogrel (PLAVIX) 75 mg tablet	9793935 18		Take 1 tablet (75 mg total) by mouth once daily.	Bergeaux, Scott J, MD		Active
COREG 6.25 mg tablet	9366278 69		Take 6.25 mg by mouth 2 (two) times daily.	Provider, Historical		Active
hydrALAZINE (APRESOLINE) 25 MG tablet	1015142 878		Take 25 mg by mouth 3 (three) times daily.	Provider, Historical		Active
HYDROcodone-acetaminophen (NORCO) 10-325 mg per tablet	8271777 57			Provider, Historical		Active
losartan (COZAAR) 50 MG tablet	1015142 879		Take 100 mg by mouth.	Provider, Historical		Active
memantine (NAMENDA) 5 MG Tab	9366278 71		Take 5 mg by mouth 2 (two) times a day.	Provider, Historical		Active
potassium chloride (KLOR-CON) 8 MEQ TbSR	9793935 09		TAKE 1 TABLET BY MOUTH TWICE DAILY	Bergeaux, Scott J, MD		Active

Reviewed by Ramsey, Candace, RN (Registered Nurse) on 10/12/23 at 1704

Medication	Order	Taking?	Sig	Documenting Provider	Last Dose	Status
amLODIPine (NORVASC) 5 MG tablet	9793935 17		Take 1 tablet (5 mg total) by mouth every morning.	Bergeaux, Scott J, MD		Active
baclofen (LIORESAL) 20 MG tablet	8271777 55			Provider, Historical		Active

Medication Documentation Review Audit (continued)

cloNIDine (CATAPRES) 0.1 MG tablet	9366278 70	Take 0.1 mg by mouth 2 (two) times daily as needed.	Provider, Historical	Active
clopidogrel (PLAVIX) 75 mg tablet	9793935 18	Take 1 tablet (75 mg total) by mouth once daily.	Bergeaux, Scott J, MD	Active
COREG 6.25 mg tablet	9366278 69	Take 6.25 mg by mouth 2 (two) times daily.	Provider, Historical	Active
hydrALAZINE (APRESOLINE) 25 MG tablet	1015142 878	Take 25 mg by mouth 3 (three) times daily.	Provider, Historical	Active
HYDROcodone-acetaminophen (NORCO) 10-325 mg per tablet	8271777 57		Provider, Historical	Active
losartan (COZAAR) 50 MG tablet	1015142 879	Take 100 mg by mouth.	Provider, Historical	Active
memantine (NAMENDA) 5 MG Tab	9366278 71	Take 5 mg by mouth 2 (two) times a day.	Provider, Historical	Active
potassium chloride (KLOR-CON) 8 MEQ TbSR	9793935 09	TAKE 1 TABLET BY MOUTH TWICE DAILY	Bergeaux, Scott J, MD	Active

ED ADT Orders (From admission, onward)

None

ED Medication Orders (From admission, onward)

None

ED Imaging Orders (From admission, onward)

Start	Ordered	Status	Ordering Provider
10/12/23 1710	10/12/23 1709	X-Ray Chest PA And Lateral 1 time imaging	Final result GUPTA, PRASHANT

ED Micro, Lab, POCT (From admission, onward)

Start	Ordered	Status	Ordering Provider
10/12/23 1709	10/12/23 1709	Troponin I STAT	Final result GUPTA, PRASHANT
10/12/23 1709	10/12/23 1709	Brain natriuretic peptide STAT	Final result GUPTA, PRASHANT
10/12/23 1708	10/12/23 1709	TSH STAT	Final result GUPTA, PRASHANT
10/12/23 1708	10/12/23 1709	CPK STAT	Final result GUPTA, PRASHANT
10/12/23 1708	10/12/23 1709	CK-MB STAT	Final result GUPTA, PRASHANT
10/12/23 1707	10/12/23 1709	CBC auto differential STAT	Final result GUPTA, PRASHANT
10/12/23 1707	10/12/23 1709	Comprehensive metabolic panel STAT	Final result GUPTA, PRASHANT
10/12/23 1707	10/12/23 1709	CBC with Differential PROCEDURE ONCE	Final result GUPTA, PRASHANT

ED All Other Orders (From admission, onward)

Start	Ordered	Status	Ordering Provider
10/13/23 0800	10/12/23 1812	Holter monitor -- 24 hour Once	Canceled GUPTA, PRASHANT
Question	Answer	Comment	
Release to	Immediate		

ED All Other Orders (continued) (From admission, onward)

Start	Ordered	patient		Status	Ordering Provider
		Diagnosis	Palpitations with regular cardiac rhythm		
10/12/23 1817	10/12/23 1817	Holter monitor - 24 hour		In process	GUPTA, PRASHANT
		Once			
		Question	Answer	Comment	
		Release to patient	Immediate		
		Diagnosis	Palpitations		
10/12/23 1707	10/12/23 1709	Vital signs		Canceled	GUPTA, PRASHANT
		Every 15 min			
10/12/23 1707	10/12/23 1709	Cardiac Monitoring - Adult		Canceled	GUPTA, PRASHANT
		Continuous			
		Comments: Notify Physician If:			
		Question	Answer	Comment	
		HR>=	120/min		
		HR<=	50/min		
		PVC>=	10/min		
		ST Segment	Baseline = No Elevation or Depression.		
		Notify MD for changes from baseline			
		Indications for Telemetry:	Class III		
10/12/23 1707	10/12/23 1709	Pulse Oximetry Continuous		Canceled	GUPTA, PRASHANT
		Continuous			
10/12/23 1707	10/12/23 1709	Diet NPO		Canceled	GUPTA, PRASHANT
		Diet effective now			
10/12/23 1707	10/12/23 1709	EKG 12-lead		Final result	GUPTA, PRASHANT
		Once			
		Comments: Do not perform if previously done during this visit/ triage			
		Question: Chest pain	Diagnosis Answer:		

Code, Iso, Restraint (From admission, onward)

None

ED Prescriptions

None

ED Discharge Orders (From admission, onward)

None