




Category

Accessories

Clothing

Bikes

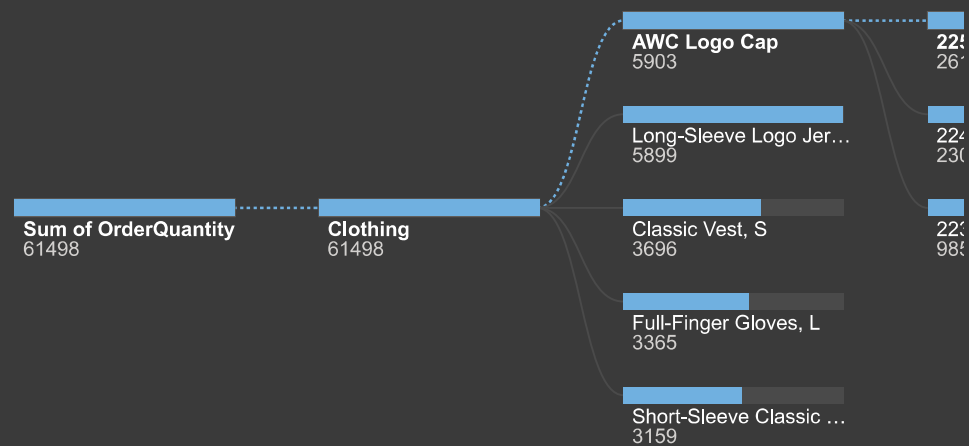
Components



Category x  
Clothing

EnglishProductID x  
AWC Logo Cap

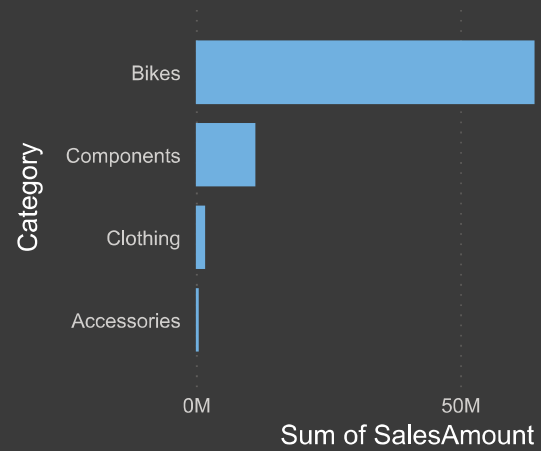
Price x  
Prc



Sum of SalesAmount by Country



Sum of SalesAmount by Category



Category

Accessories

Bikes

Clothing

Components



Category	SalesAmount average per Category
Accessories	5,39,106.09
Bikes	6,40,69,033.16
Clothing	17,14,056.05
Components	1,12,26,374.90
<b>Total</b>	<b>1,93,87,142.55</b>



# Sales Dashboard

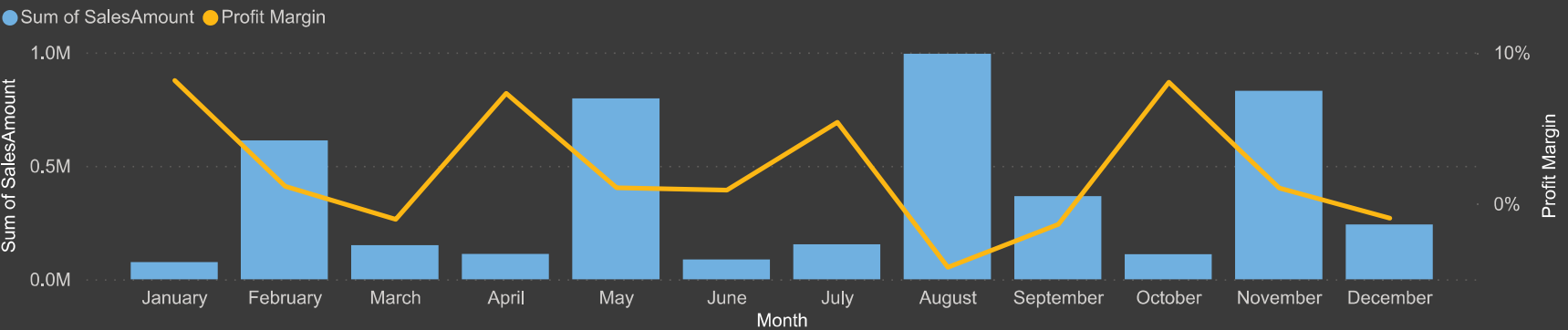
Year

- Select all
- 2017
- 2018
- 2019
- 2020

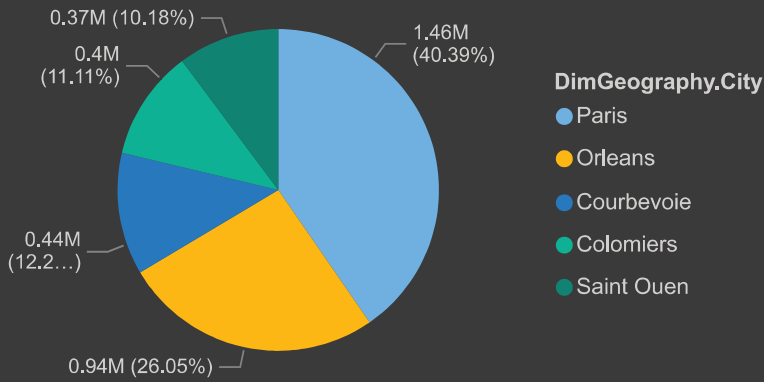
Co...

- Select all
- Australia
- Canada
- France
- Germany
- United Kingdom

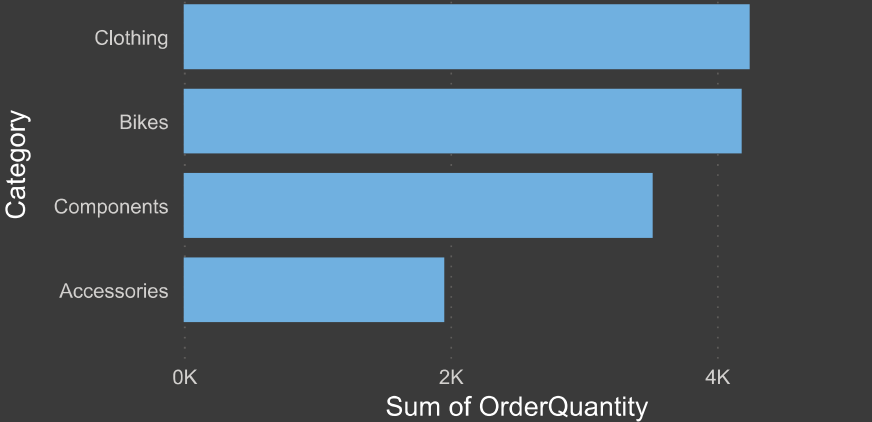
Sum of SalesAmount and Profit Margin by Month



Sum of SalesAmount by DimGeography.City



Sum of OrderQuantity by Category



what was the profit in year 2020 for usa



21.09K  
Profit