

# Credit Card Report

IncomeGroup

High

Low

Total Clients

10.11K

Lost of Clients

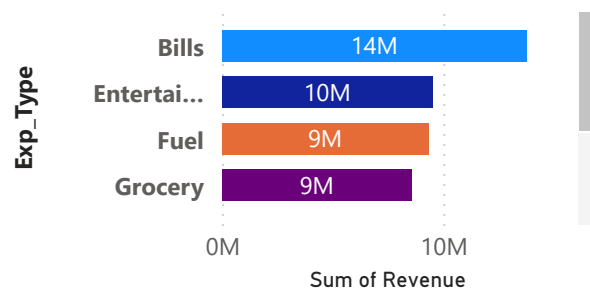
-12.8%

Total Revenue

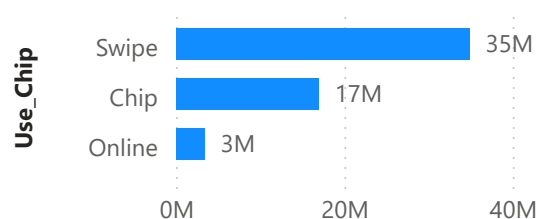
55.32M

Sum of Revenue by Exp\_Type and Exp\_Type

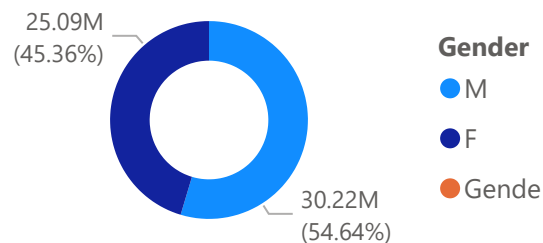
Exp\_Type Bills Entertainment Fuel



Sum of Revenue by Use\_Chip

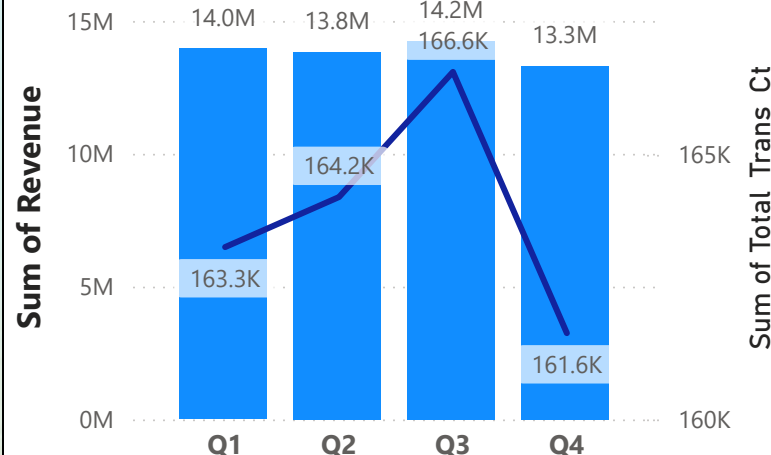


Sum of Revenue by Gender

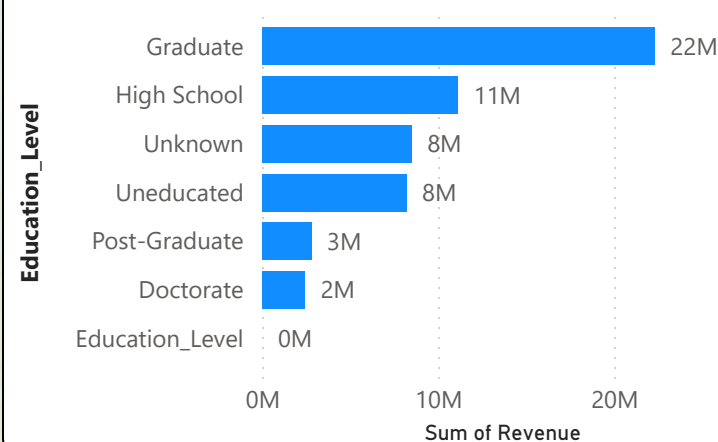


Sum of Revenue and Sum of Total\_Trans\_Ct by Qtr

Sum of Revenue Sum of Total\_Trans\_Ct

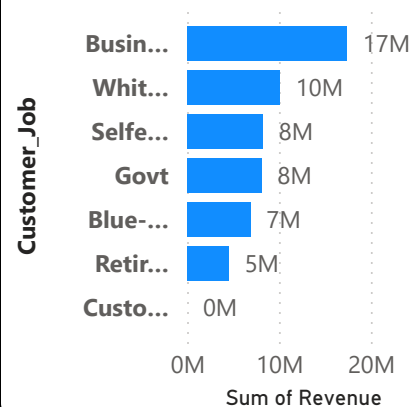


Sum of Revenue by Education\_Level



Qtr	Sum of Total_Trans_Ct	Sum of Revenue	Card_Cat egory	Sum of Interest_Earned	Sum of Total_Trans_Amt
Q3	147813	11,876,578.30	Blue	1,699,758.30	9500995
Q2	146168	11,549,851.35	Blue	1,607,480.35	9263981
Q1	143695	11,541,522.13	Blue	1,605,061.13	9256996
Q4	143662	11,171,445.96	Blue	1,583,587.96	8935903
Q3	12598	1,460,226.78	Silver	211,842.78	1201179
Q4	12719	1,423,124.96	Silver	203,810.96	1168029
Q1	12151	1,377,691.94	Silver	198,784.94	1130487
Q2	11131	1,325,288.60	Silver	197,642.60	1087051
Q3	4818	689,420.61	Gold	104,168.61	571122
Q1	4922	682,717.79	Gold	106,244.79	561268
Q2	4418	566,887.22	Gold	86,038.22	466887
Total	655651	55,315,410.23		7,843,382.23	44522013

Sum of Revenue by Customer\_Job



Sum of Income by AgeGroup

