



Overall



Vehicle Type



Revenue



Cancellation




Ratings

Date

19-07-2024



30-07-2024



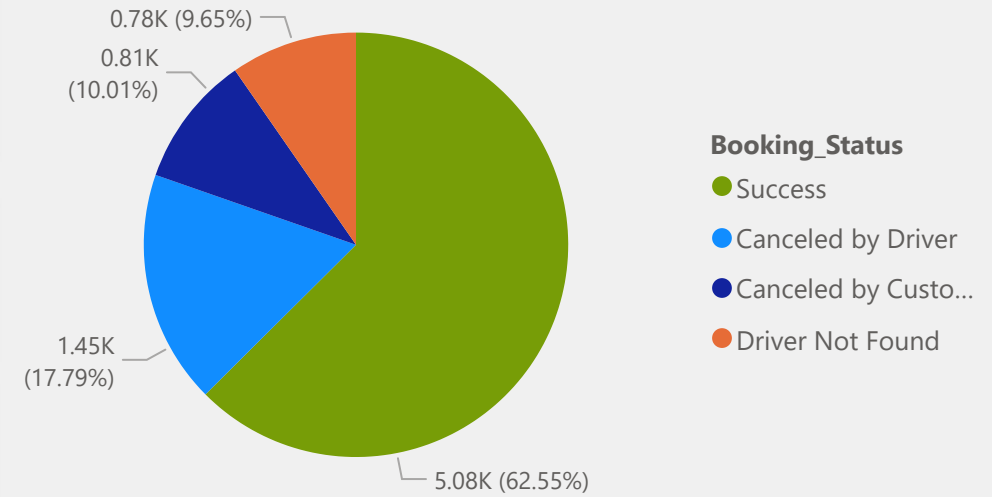
Total Bookings

8123

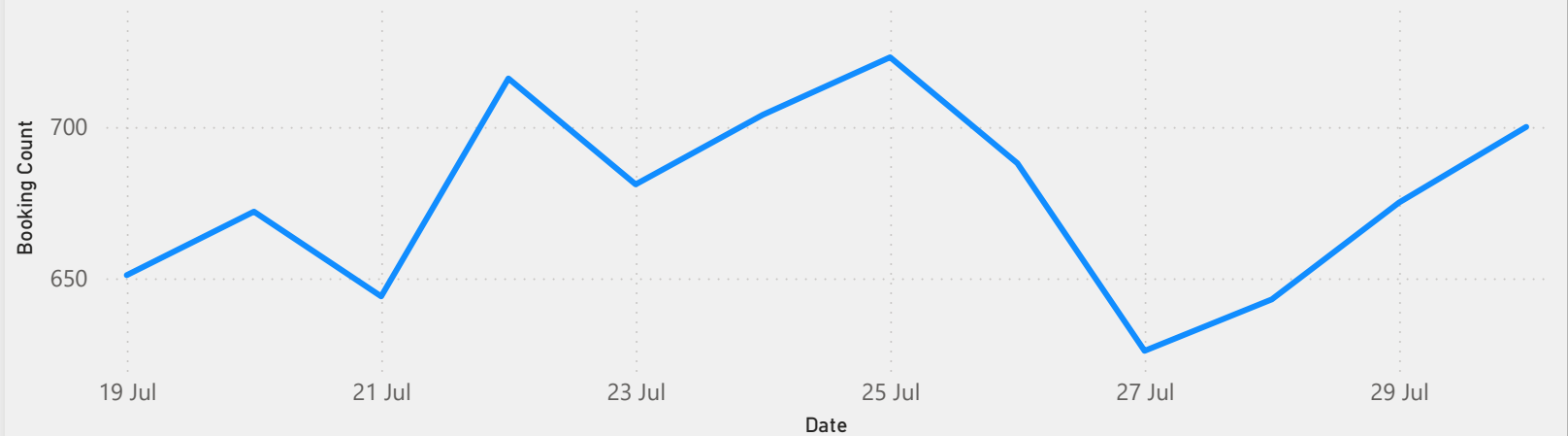
Total Booking Value

3M

Booking Status Breakdown



Ride Volume Over Time





Overall



Vehicle Type



Revenue



Cancellation



Ratings

Date

19-07-2024



30-07-2024



Vehicle Type	Total Booking Value	Success Booking Value	Avg. Distance Travelled	Total Distance Travelled
Prime Sedan	710K	464K	24.29	19K
Prime SUV	1M	381K	25.04	18K
Prime Plus	1M	369K	24.84	16K
Mini	636K	388K	25.08	18K
Auto	641K	402K	9.84	7311
Bike	587K	391K	26.74	20K
E-Bike	641K	394K	25....	19K

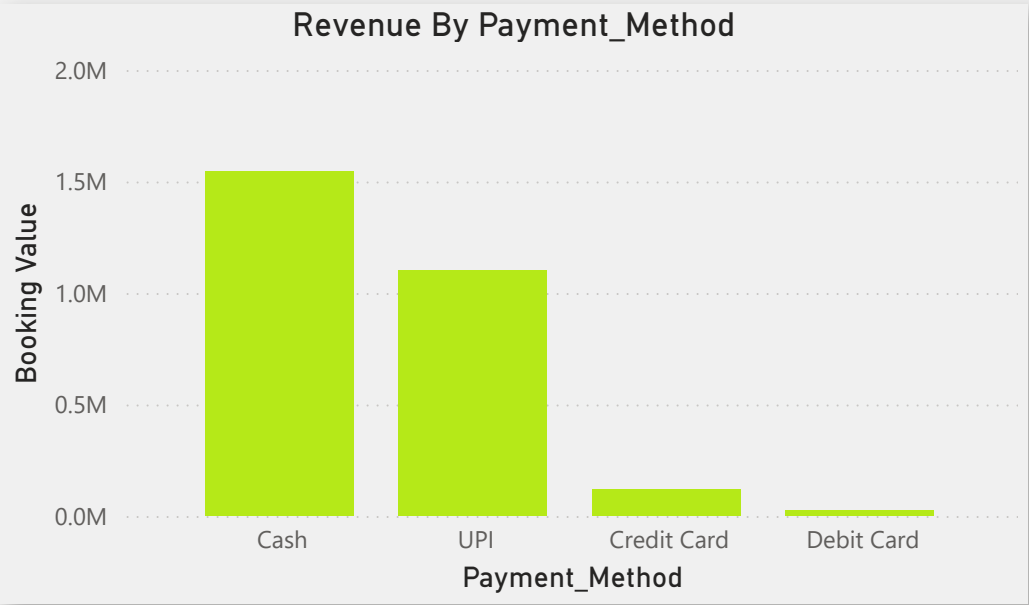
Overall

Vehicle Type

Revenue

Cancellation

Ratings



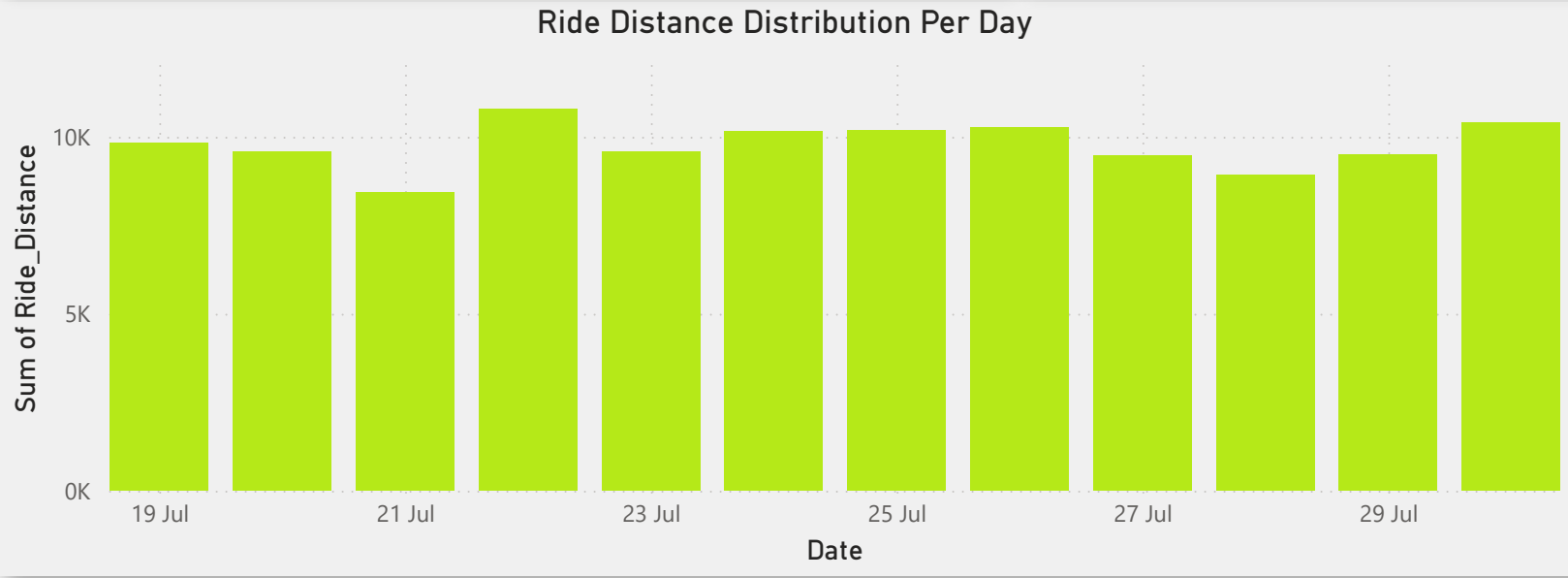
Date

19-07-2024

30-07-2024

Top 5 Customer

Customer_ID	Sum of Booking_Value
CID836942	3757
CID159544	2998
CID211966	2994
CID120072	2991
CID970390	2989
Total	15729





Overall



Vehicle Type



Revenue



Cancellation




Ratings

Date

19-07-2024



30-07-2024



Total Bookings

8123

Successful Bookings

5081

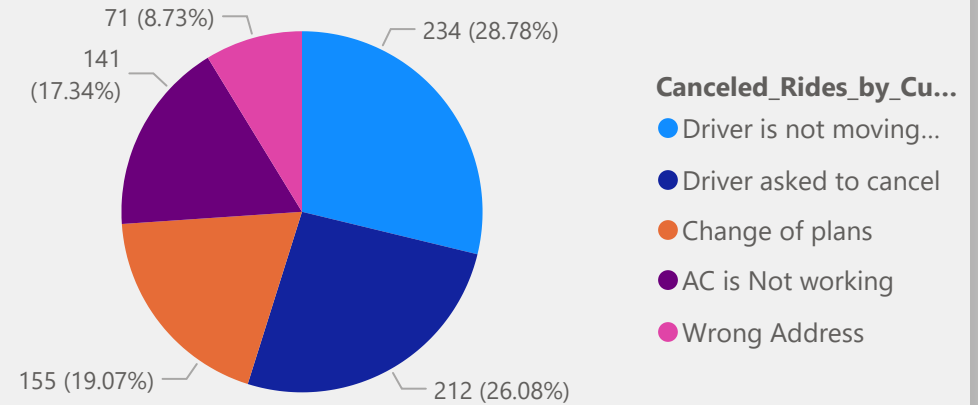
Cancelled Bookings

2258

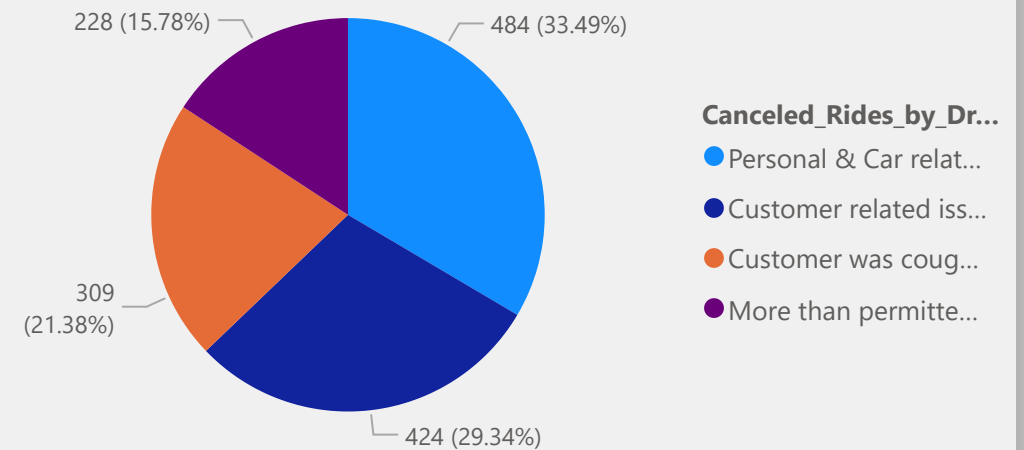
Cancellation Rate

27.80

Cancelled Rides By Customers



Cncelled Rides By Drivers





Overall



Vehicle Type



Revenue



Cancellation



Ratings

### Driver Ratings

Prime Sedan	Prime SUV	Prime Plus	Mini	Auto	Bike	E-Bike
4.00	4.00	4.01	3.99	3.99	3.99	4.00

### Customer Ratings

Prime Sedan	Prime SUV	Prime Plus	Mini	Auto	Bike	E-Bike
4.00	4.00	4.01	3.99	3.99	3.99	4.00