



ALA 225 > ALA 225

Home

Announcements

Assignments

Discussions

Grades

People

Pages

Files

Syllabus

Outcomes

Quizzes

Modules

Conferences

Collaborations

Chat

U-M Course Manager

Media Gallery

TEST Media Gallery

TEST My Media

New Analytics

Canvas Course Manager

ALA225 001 SU 2020

Most component commented previously: Look in Add Non UM User Service center wireframes

Gradebook Tools

Canvas Gradebook
Trim the gradebook from Canvas

Third Party Gradebook
Trim the gradebook from a third party to correct format

Users

Add U-M Users
Add U-M users to your available sections

Add Non-UM Users
Enroll non-UM users to your available sections

Sections

Merge Sections
Combine sections taught by yourself or others into the Canvas site for easier management

Add Sections
Add sections through csv files into you own course

Need Help?

Visit [Canvas Course Manager Feature Page](#)

Contact [ITS Service Center](#)

Call 734-764-HELP (4357)



ALA 225 > ALA 225

Home

Announcements

Assignments

Discussions

Grades

People

Pages

Files

Syllabus

Outcomes

Quizzes

Modules

Conferences

Collaborations

Chat

U-M Course
Manager

Media Gallery

TEST Media Gallery

TEST My Media

New Analytics

Canvas Course Manager > Add Sections

Add Multiple Sections

Upload your csv file

[csv file example](#)



BROWSE FILES

Need Help?

Visit
[Canvas Course Manager
Feature Page](#)

Contact
[ITS Service Center](#)

Call
734-764-HELP (4357)

- M
-
-
-
-
-
-
-
-
-
-
-

ALA 225 > ALA 225

- Home
- Announcements
- Assignments
- Discussions
- Grades
- People
- Pages
- Files
- Syllabus
- Outcomes
- Quizzes
- Modules

- Conferences
- Collaborations
- Chat
- U-M Course Manager
- Media Gallery
- TEST Media Gallery
- TEST My Media
- New Analytics

Canvas Course Manager > Add Sections

Add Multiple Sections

Upload your csv file

	id	name
17	1234test	section 001
	invalid section id	
21	253627	se
		invalid section name

Construct as table with column and row. Also make sure that the messages: Rely on something other than color are focusable. Are standalone informative ("1234test is an invalid section id")

[csv file example](#)

Oops, there are errors in your file!

BROWSE FILES AGAIN

Need Help?
Visit [Canvas Course Manager Feature Page](#)
Contact [ITS Service Center](#)
Call 734-764-HELP (4357)

M

ALA 225 > ALA 225

Home

Announcements

Assignments

Discussions

Grades

People

Pages

Files

Syllabus

Outcomes

Quizzes

Modules

Conferences

Collaborations

Chat

U-M Course Manager

Media Gallery

TEST Media Gallery

TEST My Media

New Analytics

Canvas Course Manager > Add Sections

Add Multiple Sections

Upload your csv file

[csv file example](#)

	id	name
17	1234test	section 001
	invalid section id	
21	253627	

	id	name
1	123456	ALA 225 Summer Section 001
	only number	course name term section number



Oops, there are errors in your file!

BROWSE FILES AGAIN

Need Help?

Visit
[Canvas Course Manager Feature Page](#)

Contact
[ITS Service Center](#)

Call
734-764-HELP (4357)



ALA 225 > ALA 225

Home

Announcements

Assignments

Discussions

Grades

People

Pages

Files

Syllabus

Outcomes

Quizzes

Modules

Conferences

Collaborations

Chat

U-M Course Manager

Media Gallery

TEST Media Gallery

TEST My Media

New Analytics

Canvas Course Manager > Add Sections

Add Multiple Sections

Upload your csv file

[csv file example](#)

	id	name
1	123475	Summer Section 001
2	253627	Summer Section 002
3	234276	Summer Section 003
4	253627	Summer Section 004
5	253627	Summer Section 005



Your file is valid!
If this is the right file you want to upload,
click confirm

CONFIRM

Need Help?

Visit
[Canvas Course Manager Feature Page](#)

Contact
[ITS Service Center](#)

Call
734-764-HELP (4357)

- M
-
-
-
-
-
-
-
-
-
-
-
-
-
-
-
-
-
-
-
-
-

ALA 225 > ALA 225

Home

Announcements

Assignments

Discussions

Grades

People

Pages

Files

Syllabus

Outcomes

Quizzes

Modules

Conferences

Collaborations

Chat

U-M Course Manager

Media Gallery

TEST Media Gallery

TEST My Media

New Analytics

Canvas Course Manager > Add Sections

Add Multiple Sections



New sections have been added!
This may take several minutes to process.

ADD SECTIONS AGAIN

See your sections in
Canvas Setting














Need Help?

Visit
[Canvas Course Manager
Feature Page](#)

Contact
[ITS Service Center](#)

Call
734-764-HELP (4357)

M



ALA 225 > ALA 225

Home

Announcements

Assignments

Discussions

Grades

People

Pages

Files

Syllabus

Outcomes

Quizzes

Modules

Conferences

Collaborations

Chat

U-M Course Manager

Media Gallery

TEST Media Gallery

TEST My Media

New Analytics

Course Details

Sections

Navigation

Apps

Feature Options

Course Sections

5/6 test (3 Users)

5/18 (1 User)

Section 002 (1 User, SIS ID: 12345-ccmS401218)

Section 003 (2 Users, SIS ID: 23456-ccmS401218)



Section 004 (1 User, SIS ID: 34567-ccmS401218)



section 005 (0 Users)


Section 006 (0 Users)


Add a New Section:*



+ Section



















Share to Commons

Student View

Course Statistics

Course Calendar

Conclude this Course

Delete this Course

Copy this Course

Import Course Content

Export Course Content

Reset Course Content

Validate Links in Content