

**Nama : Putri Wahdaniyah Iskandar**  
**NIM : 2009106077**  
**Praktikum : Pemograman Mobile**

## **POSTTEST 2**

### **1. Pseudocode MainPage:**

```
import 'package:flutter/material.dart';

class MainPage extends StatelessWidget {
  const MainPage({Key? key}) : super(key: key);

  @override
  Widget build(BuildContext context) {
    var lebar = MediaQuery.of(context).size.width;
    return Scaffold(
      appBar: AppBar(
        leading: Icon(Icons.home),
        title: Text("HAIR STYLE SALON PUTRI"),
        flexibleSpace: Container(
          decoration: BoxDecoration(
            gradient: LinearGradient(
              begin: Alignment.topLeft,
              end: Alignment.bottomCenter,
              colors: <Color>[Colors.red, Colors.pink],
            ),
          ),
        ),
      ),
      backgroundColor: Color.fromARGB(255, 240, 238, 238),
      body: ListView(
        children: [
          Column(
            crossAxisAlignment: CrossAxisAlignment.center,
            children: [
              Container(
                width: 300,
                height: 250,
                margin: EdgeInsets.only(top: 61),
                decoration: BoxDecoration(
                  image: DecorationImage(
                    image: AssetImage("assets/hair2.jpg"),
                  ),
                ),
              ),
              Container(
                width: 300,
                height: 250,
                margin: EdgeInsets.only(top: 61),
                decoration: BoxDecoration(
                  image: DecorationImage(
                    image: AssetImage("assets/hair3.jpg"),
                  ),
                ),
              ),
            ],
          ),
        ],
      ),
    );
  }
}
```

```

),
Text(
  "Hair Style Salon ",
  style: TextStyle(
    fontSize: 30,
    fontWeight: FontWeight.bold,
    color: Colors.black,
  ),
),
Text(
  "Welcome to My Store",
  textAlign: TextAlign.center,
),
SizedBox(
  height: 25,
),
Row(
  mainAxisAlignment: MainAxisAlignment.spaceAround,
  children: [
    Container(
      width: 250,
      height: 150,
      margin: EdgeInsets.only(right: 10),
      decoration: BoxDecoration(
        image: DecorationImage(
          image: AssetImage("assets/hair.jpg"),
        ),
      ),
    ),
    Container(
      width: 250,
      height: 150,
      margin: EdgeInsets.only(right: 10),
      decoration: BoxDecoration(
        image: DecorationImage(
          image: AssetImage("assets/hair1.jpg"),
        ),
      ),
    ),
    Container(
      width: 250,
      height: 150,
      margin: EdgeInsets.only(right: 10),
      decoration: BoxDecoration(
        image: DecorationImage(
          image: AssetImage("assets/head.jpg"),
        ),
      ),
    ),
  ],
),
Column(
  crossAxisAlignment: CrossAxisAlignment.center,
  children: [
    SizeContainer(isActive: true, size: "Color Hair"),
    SizeContainer(isActive: true, size: "Cut Hair"),
    SizeContainer(isActive: true, size: "CreamBath"),
  ],
),

```

```

        SizeContainer(isActive: true, size: "Wash Hair"),
        SizeContainer(isActive: true, size: "Mask Hair"),
    ],
),
],
),
MyButton()
],
),
],
),
);
}
}

```

```

class SizeContainer extends StatelessWidget {
  const SizeContainer({Key? key, this.isActive = false, required this.size})
    : super(key: key);

```

```

  final bool isActive;
  final String size;

```

```

  @override
  Widget build(BuildContext context) {
    return Container(
      width: 85,
      height: 60,
      alignment: Alignment.center,
      decoration: BoxDecoration(
        color: isActive ? Colors.pink : Colors.pink,
        borderRadius: BorderRadius.circular(6),
        border: Border.all(
          width: 1,
          color: Colors.black,
        ),
      ),
      child: Text(
        size,
        style: TextStyle(
          fontSize: 15,
          fontWeight: FontWeight.bold,
          color: isActive ? Colors.white : Colors.white,
        ),
      ),
    );
  }
}

```

```

class MyButton extends StatelessWidget {
  const MyButton({Key? key}) : super(key: key);

```

```

  @override
  Widget build(BuildContext context) {
    return Container(
      width: 220,

```

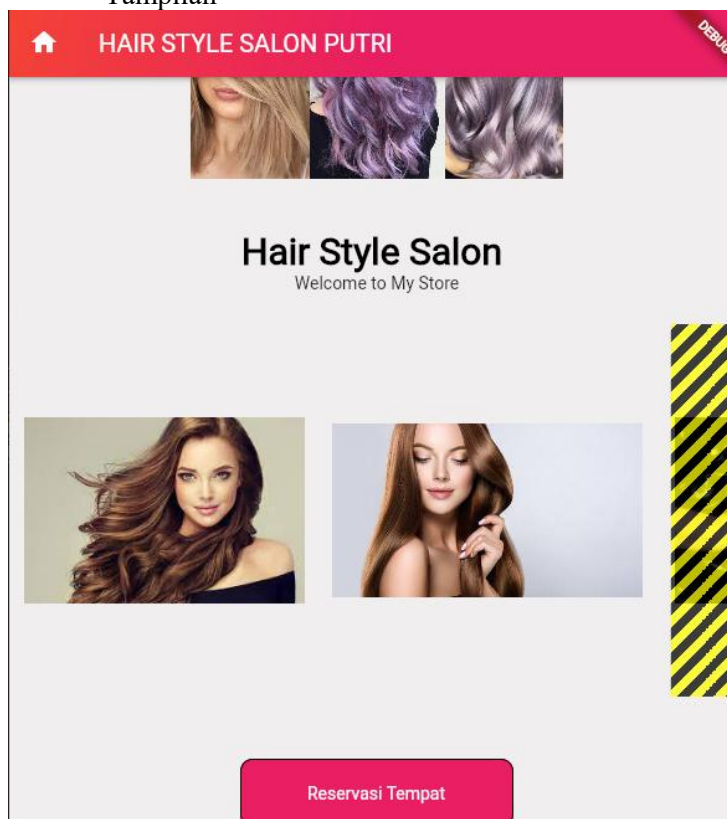
```

height: 55,
margin: EdgeInsets.only(top: 50),
alignment: Alignment.center,
decoration: BoxDecoration(
  color: Colors.pink,
  borderRadius: BorderRadius.circular(10),
  border: Border.all(
    width: 1,
    color: Colors.black,
  )),
child: Text(
  "Reservasi Tempat",
  style: TextStyle(
    color: Colors.white,
  ),
),
);
}
}

```

## 2. Output

Tampilan




- Pada program kali ini menggunakan Assets untuk menampilkan Gambar pada website yang ingin kita buat, lalu ada juga row dan column, lalu program ini juga menggunakan list view untuk menjadi scrollable.


- Program ini menggunakan appBar yang memiliki Icon Home dan menggunakan color gradient dari perpaduan warna pink dan ungu




- Tampilan Ini menggunakan fungsi Column untuk menampilkan gambar dengan slide ke bawah



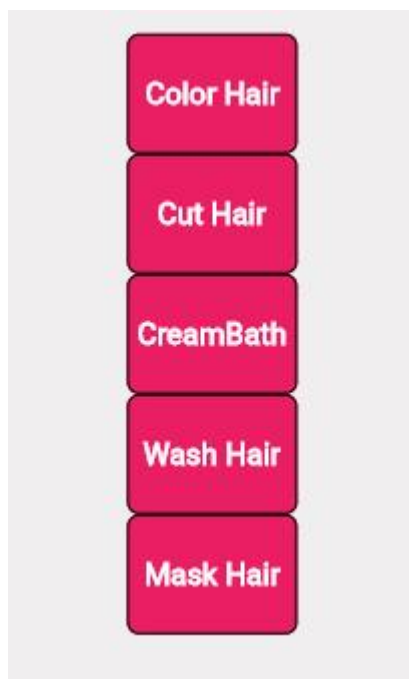
- Tampilan ini menggunakan text style



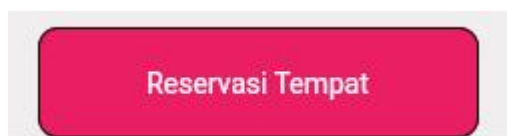
- Tampilan Ini menggunakan row untuk menampilkan gambar ke samping



- Tampilan ini menggunakan Button untuk bisa memilih treatment apa yang di inginkan



- Pada gambar ini juga menerapkan button atau tombol agar customer bisa memesan tempat terlebih dahulu



➤ SS Flutter Clean

```
[posttest2_putriwahdaniyahiskandar_077] flutter clean
Deleting build... 180ms
Deleting .dart_tool... 30ms
Deleting .packages... 2ms
Deleting Generated.xcconfig... 1ms
Deleting flutter_export_environment.sh... 1ms
exit code 0
```