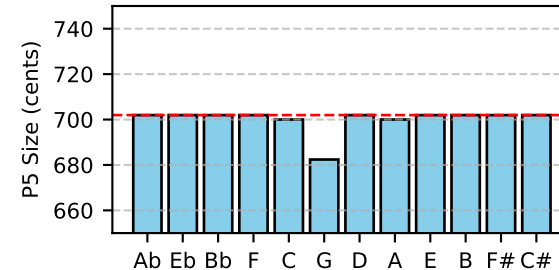
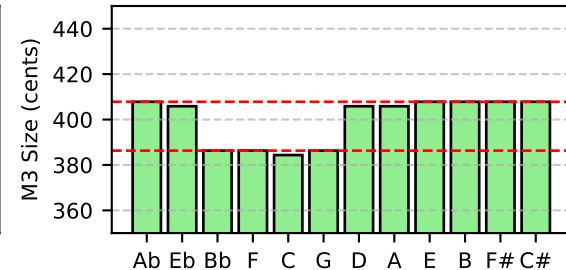


WTC - All Ratios - Loss: -0.0124

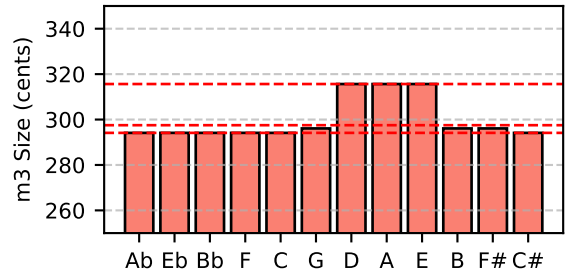
P5 (701.96)



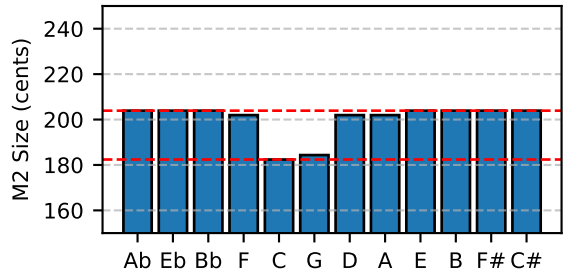
M3 (386.31,407.82)



m3 (315.64,297.51,294.13)



M2 (203.91,182.4)



m2 (111.73,104.96,133.24,92.18,90.22,70.1)

