

# Where should I move to as a teacher?

State

All

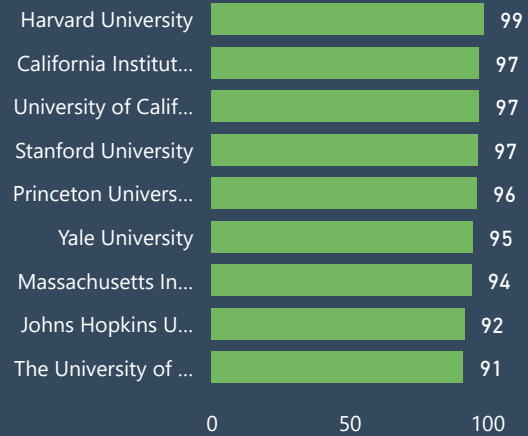
County

All

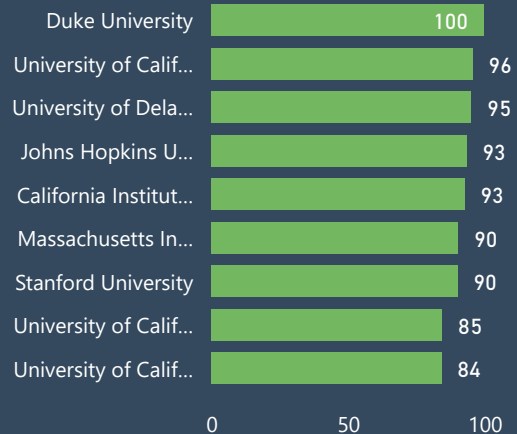
Year

Multiple selections

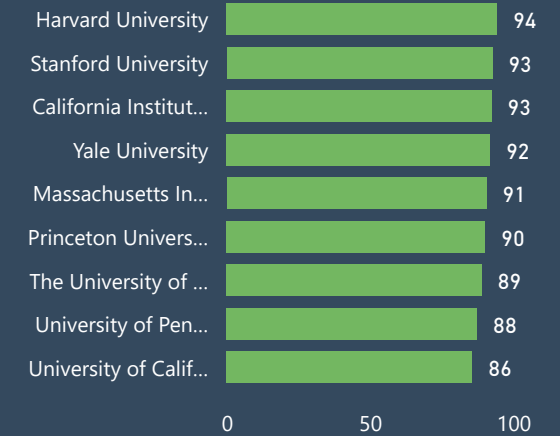
Research



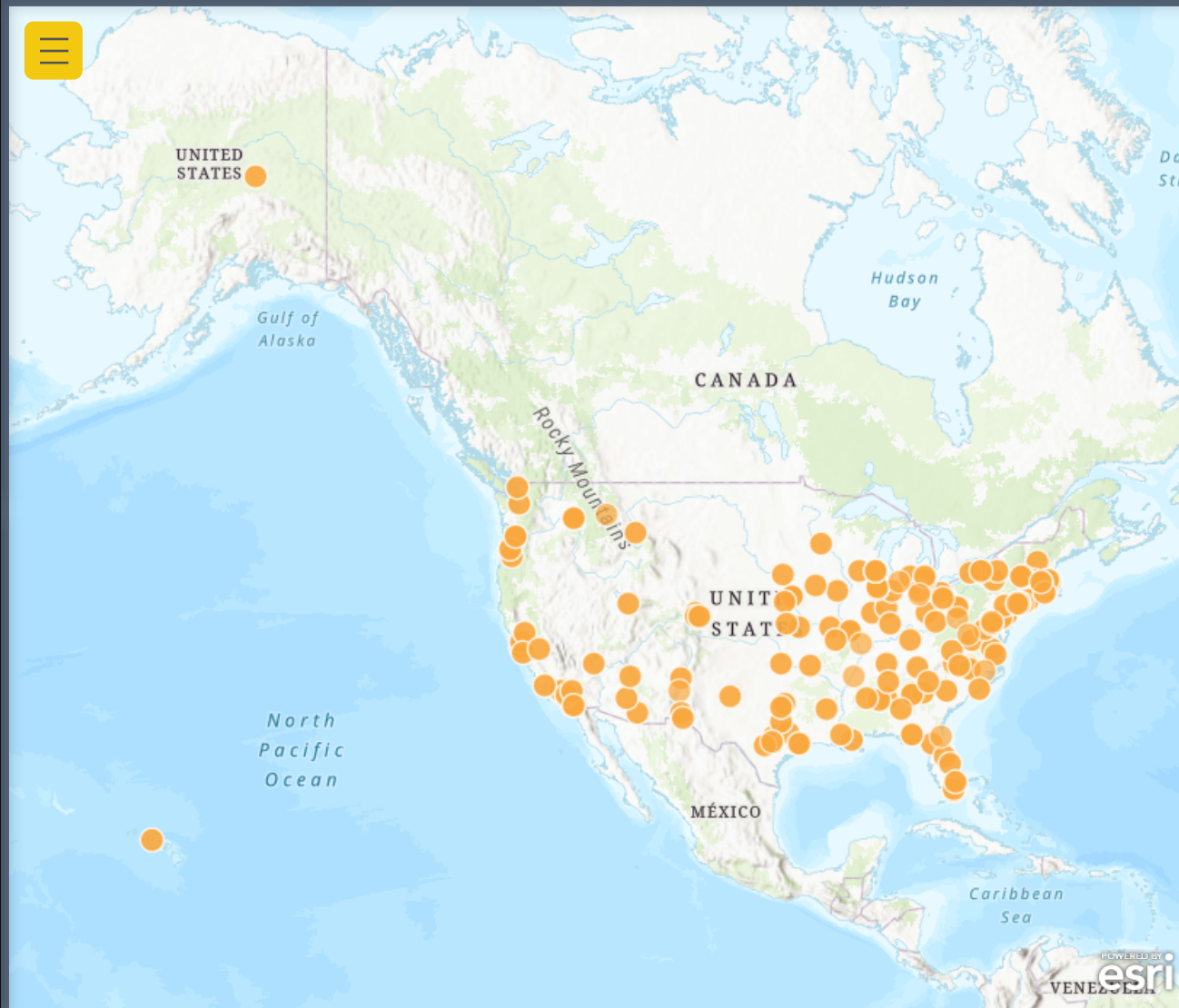
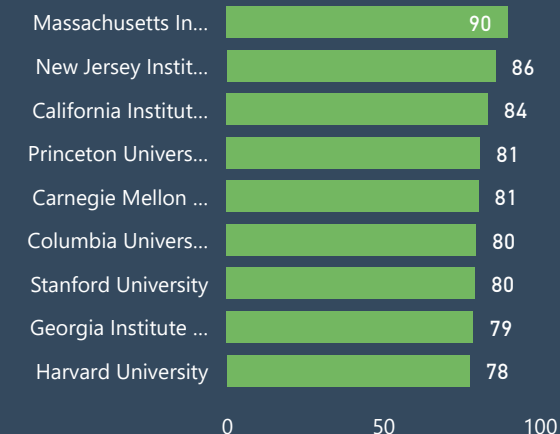
Income



Teaching



International



State

All

County

All

Where should I move to as a teacher?

Median Sale Price Range

10000100000

Property type

All

Year

Multiple selections

State	County	Price (AVG_PPSF)	Property type	Median Sale Price	Year
AL	Lee	376,86	All Residential	100000	2020
IN	Monroe	4.518,45	Single Family Residential	100000	2021
NY	Monroe	4.518,45	Single Family Residential	100000	2021
VA	Montgomery	864,55	All Residential	90000	2020
VA	Montgomery	864,55	Single Family Residential	90000	2020
OK	Payne	737,82	All Residential	100000	2020
AR	Washington	936,57	All Residential	48000	2020
RI	Washington	936,57	All Residential	48000	2020
MI	Wayne	623,83	Multi-Family (2-4 Unit)	50000	2021

Total4.518,45



# Where should I move to as a teacher?

Median Sale Price Range

10000

10000000

Property type

All



State	County	city	name	Research	Citations	Teaching	Income	International	Property type	Price (AVG_PPSF)	Median Sale Price	Year
MA	Middlesex	Cambridge	Massachusetts Institute of Technology	94,40	99,70	90,70	90,40	90,00	All Residential	151,99	3000000	2021
MA	Middlesex	Cambridge	Massachusetts Institute of Technology	94,40	99,70	90,70	90,40	90,00	All Residential	189,01	3500000	2021
MA	Middlesex	Cambridge	Massachusetts Institute of Technology	94,40	99,70	90,70	90,40	90,00	All Residential	2.289,58	4100000	2021
MA	Middlesex	Cambridge	Massachusetts Institute of Technology	94,40	99,70	90,70	90,40	90,00	All Residential	3.586,19	7050000	2021
MA	Middlesex	Cambridge	Massachusetts Institute of Technology	94,40	99,70	90,70	90,40	90,00	Condo/Co-op	151,99	1414500	2021
MA	Middlesex	Cambridge	Massachusetts Institute of Technology	94,40	99,70	90,70	90,40	90,00	Condo/Co-op	2.289,58	2420000	2021
MA	Middlesex	Cambridge	Massachusetts Institute of Technology	94,40	99,70	90,70	90,40	90,00	Condo/Co-op	189,01	2600000	2021
MA	Middlesex	Cambridge	Massachusetts Institute of Technology	94,40	99,70	90,70	90,40	90,00	Condo/Co-op	3.586,19	4900000	2021
MA	Middlesex	Cambridge	Massachusetts Institute of Technology	94,40	99,70	90,70	90,40	90,00	Multi-Family (2-4 Unit)	151,99	2525000	2021
MA	Middlesex	Cambridge	Massachusetts Institute of Technology	94,40	99,70	90,70	90,40	90,00	Multi-Family (2-4 Unit)	189,01	3650000	2021
MA	Middlesex	Cambridge	Massachusetts Institute of Technology	94,40	99,70	90,70	90,40	90,00	Multi-Family (2-4 Unit)	2.289,58	4600000	2021
MA	Middlesex	Cambridge	Massachusetts Institute of Technology	94,40	99,70	90,70	90,40	90,00	Multi-Family (2-4 Unit)	3.586,19	8675000	2021
MA	Middlesex	Cambridge	Massachusetts Institute of Technology	94,40	99,70	90,70	90,40	90,00	Single Family Residential	151,99	3699000	2021
MA	Middlesex	Cambridge	Massachusetts Institute of Technology	94,40	99,70	90,70	90,40	90,00	Single Family Residential	189,01	4040000	2021
MA	Middlesex	Cambridge	Massachusetts Institute of Technology	94,40	99,70	90,70	90,40	90,00	Single Family Residential	2.289,58	4350000	2021
MA	Middlesex	Cambridge	Massachusetts Institute of Technology	94,40	99,70	90,70	90,40	90,00	Single Family Residential	3.586,19	6178875	2021
Total				98,80	99,90	94,40	99,70	90,00		5.443,19		

## For single teacher:

For best research score and cheapest housing:

Harvard university + Condo/Co-op  
University of California + Condo/Co-op  
California IT+ Condo/Co-op

For best teaching score and cheapest housing:

Harvard University + Condo/Co-op  
California IT + Condo/Co-op  
Stanford University + Condo/Co-op

For best international + cheapest housing: (for teacher outside USA)

MIT + Condo/Co-op  
New Jersey IT + Condo/Co-op  
California IT + Condo/Co-op

## For teacher with family:

For best income and biggest house:

Duke University + Townhouse  
University of California + Townhouse  
University of Delaware + Multi Family