

Credit Card Transaction Report

Q4 Q3 Q2 Q1

week_start_date
All

Revenue

55M

Amount

8M

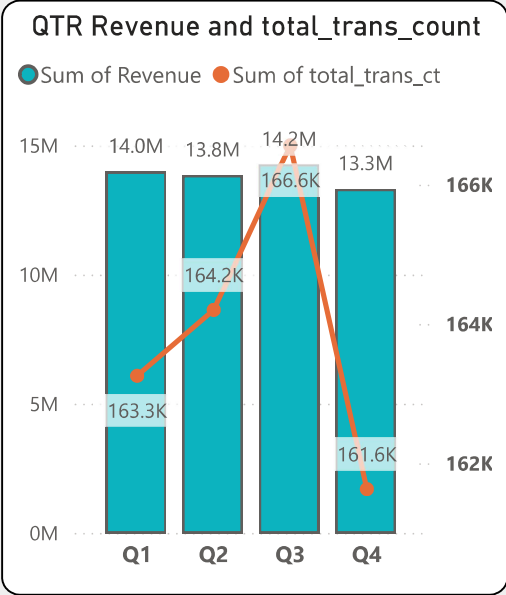
Count

656K

Total interest

45M

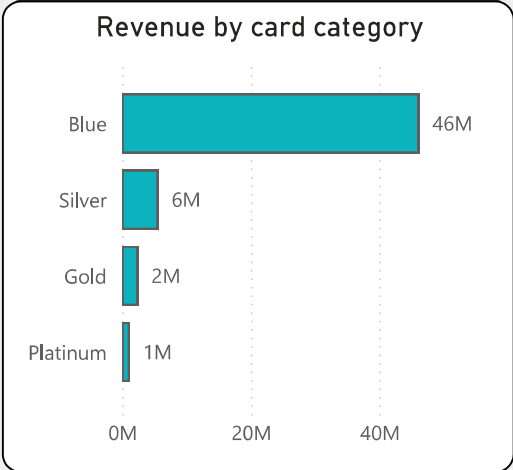
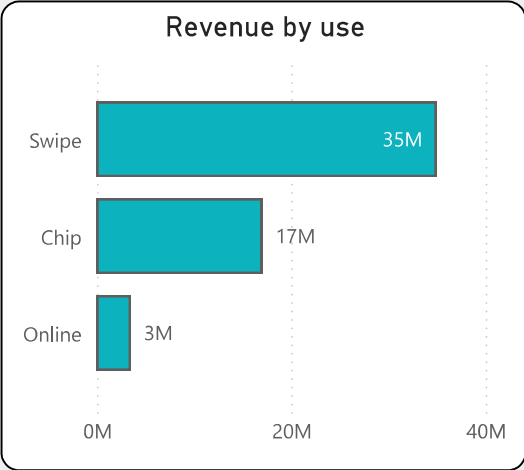
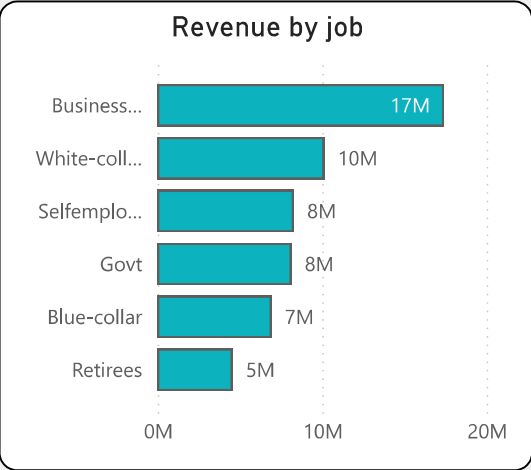
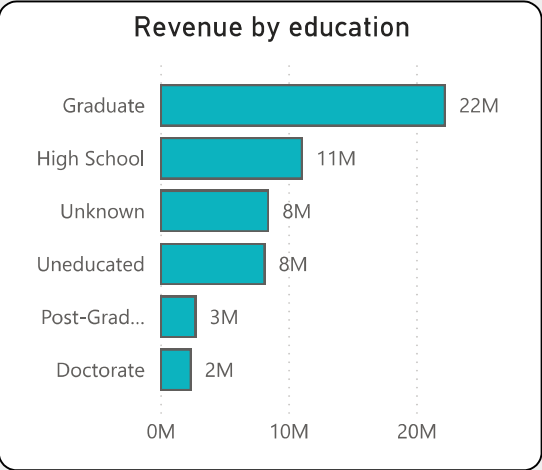
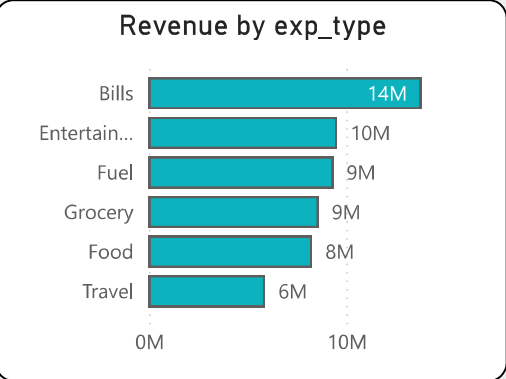
Sum of Revenue	card_category	Sum of total_trans_amt	Sum of interest_earned
46139398	Blue	36957875	6495888
2454072	Gold	2024078	373784
1135608	Platinum	953314	161629
5586332	Silver	4586746	812081
55315410		44522013	7843382



F M

Silver Blue Gold Platinum

Med Low High



Credit Card Customer Report

Q4

Q3

Q2

Q1

week_start_date

All

Revenue

55M

Amount

8M

Income

576M

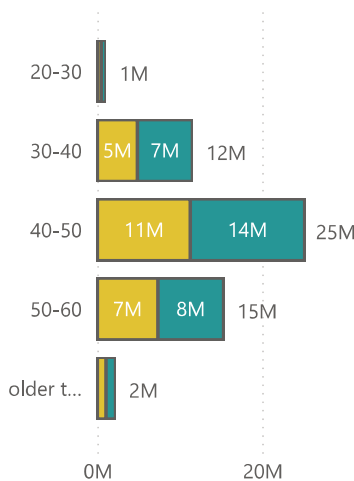
css

3.19

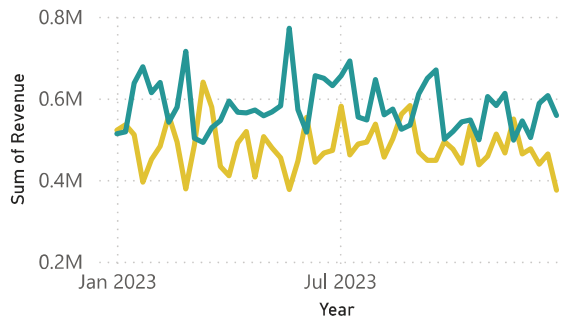
customer_job Sum of interest_earned Sum of Revenue Sum of income

Blue-collar	952801	6904279	72262158
Businessman	2539390	17387832	186959919
Govt	1160016	8111701	88773989
Retirees	630359	4535184	48675030
Selfemployeed	1119742	8261758	75313288
White-collar	1441074	10114656	103930055
Total	7843382	55315410	575914439

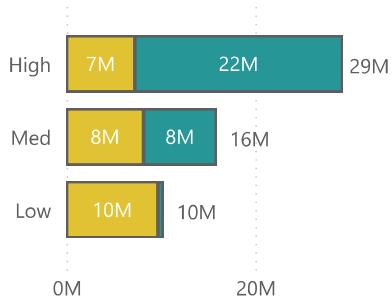
Revenue by age group



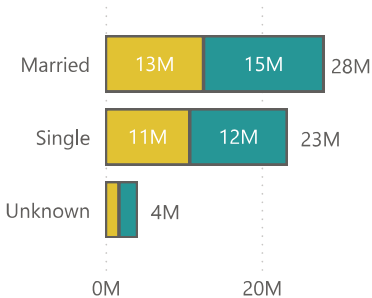
Revenue by week



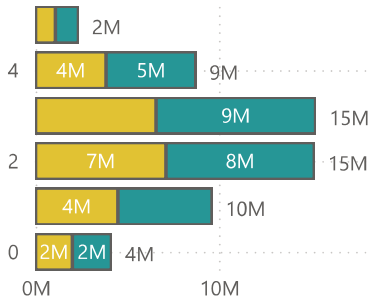
Revenue by income grp



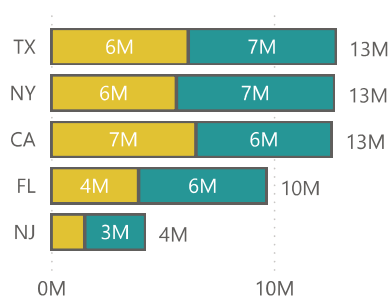
Revenue by marital status



Revenue by dependent



Revenue by state



Revenue by education

