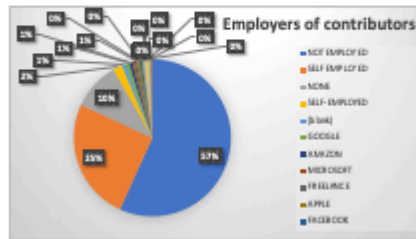


Top 20 Employers

Employer	Count of transacti	Sum of contributi	Avg of contributi
NOT EMPLOYED	97829	\$ 3,344,823.89	\$ 34.19
SELF EMPLOYED	43302	\$ 1,631,394.62	\$ 37.67
NONE	17001	\$ 502,223.21	\$ 29.54
SELF-EMPLOYED	3248	\$ 124,705.47	\$ 38.39
(blank)	1382	\$ 120,022.91	\$ 86.85
GOOGLE	1197	\$ 114,549.87	\$ 95.70
AMAZON	1189	\$ 56,240.48	\$ 47.30
MICROSOFT	754	\$ 46,599.09	\$ 61.80
FREELANCE	937	\$ 35,633.94	\$ 38.03
APPLE	662	\$ 31,923.20	\$ 48.22
FACEBOOK	443	\$ 31,574.19	\$ 71.27
USPS	744	\$ 24,160.96	\$ 32.47
UCLA	432	\$ 19,896.90	\$ 46.06
STATE OF CALIFORNIA	366	\$ 18,947.30	\$ 51.77
KAISER PERMANENTE	522	\$ 18,865.55	\$ 36.14
WALMART	746	\$ 18,399.94	\$ 24.66
IBM	479	\$ 18,113.12	\$ 37.81
UNIVERSITY OF MICHIGAN	360	\$ 17,018.43	\$ 47.27
LOCKHEED MARTIN	307	\$ 15,532.92	\$ 50.60
UNIVERSITY OF WASHINGTON	388	\$ 15,235.80	\$ 39.27

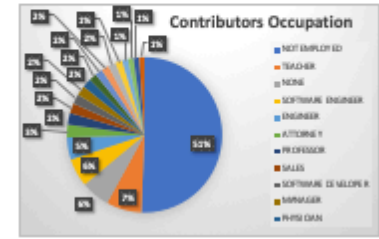


Summary Notes

- The major contributions are from unemployed, self-employed and not declared employers, and unemployed people contribute over 50% transactions and total amount.
- Big tech companies like Google, Amazon, Microsoft are the second major employers of contributors.
- The third significant contributors employers group is universities.

Top 20 Occupations

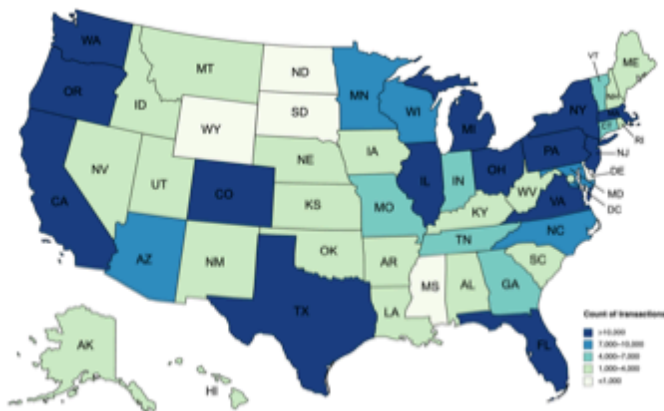
Occupation	Count of transactions	Sum of contribution	Avg of contribution
NOT EMPLOYED	99639	\$ 3,404,610.08	\$ 34.17
TEACHER	14466	\$ 430,507.35	\$ 29.76
NONE	11786	\$ 337,283.95	\$ 28.62
SOFTWARE ENGINEER	11563	\$ 736,884.59	\$ 63.73
ENGINEER	9068	\$ 434,462.70	\$ 47.91
ATTORNEY	5290	\$ 251,388.57	\$ 47.52
PROFESSOR	4750	\$ 209,642.74	\$ 44.14
SALES	4065	\$ 128,648.73	\$ 31.65
SOFTWARE DEVELOPER	4016	\$ 203,622.20	\$ 50.70
MANAGER	3963	\$ 127,153.86	\$ 32.09
PHYSICIAN	3754	\$ 230,871.98	\$ 61.50
CONSULTANT	3115	\$ 134,538.46	\$ 43.19
REGISTERED NURSE	3092	\$ 96,162.17	\$ 31.10
STUDENT	3088	\$ 83,030.15	\$ 26.89
SELF EMPLOYED	3067	\$ 107,675.45	\$ 35.11
ARTIST	2852	\$ 119,370.74	\$ 41.86
WRITER	2423	\$ 97,075.20	\$ 40.06
RN	2333	\$ 66,578.75	\$ 28.54
LAWYER	2308	\$ 107,604.10	\$ 46.62
DESIGNER	2135	\$ 73,568.48	\$ 34.46



Summary Notes

- Unemployed people is the No.1 contributors, they make the most transactions and contributed the largest sum of money.
- Education workers (teacher, professor, student) and IT workers (software engineers/developers) are the second and third major occupations of contributors, which are in accord with the distribution of employers.

States of Contributors



Summary Notes

- There 14 states that are extremely positively in contributing, these states have contributed over 10,000 transactions in March, 2020.
- CA is the NO.1 ranking in all states, CA contributes over 100,000 transactions in one month.
- West coast states and states around the Great Lakes are the major contributors in transactions.

Rate over Time

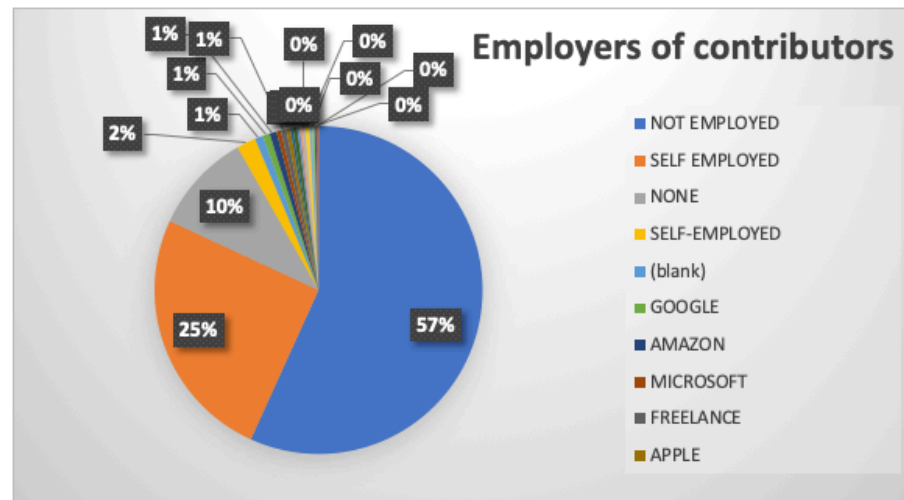


Summary Notes

- 3/2 to 3/4 is the first peak in making contributions, and there is a second peak from 3/14 to 3/15.
- For the two peaks, the count of transactions are not far away, but amount of first peak (3/14) is much higher than the second one (3/15).
- The major contributions are located in the first half month, and the curve gradually calm down after 3/16.

Top 20 Employers

Employer	Count of transactions	Sum of contributions	Avg of contribution
NOT EMPLOYED	97829	\$ 3,344,823.89	\$ 34.19
SELF EMPLOYED	43302	\$ 1,631,394.62	\$ 37.67
NONE	17001	\$ 502,223.21	\$ 29.54
SELF-EMPLOYED	3248	\$ 124,705.47	\$ 38.39
(blank)	1382	\$ 120,022.91	\$ 86.85
GOOGLE	1197	\$ 114,549.87	\$ 95.70
AMAZON	1189	\$ 56,240.48	\$ 47.30
MICROSOFT	754	\$ 46,599.09	\$ 61.80
FREELANCE	937	\$ 35,633.94	\$ 38.03
APPLE	662	\$ 31,923.20	\$ 48.22
FACEBOOK	443	\$ 31,574.19	\$ 71.27
USPS	744	\$ 24,160.96	\$ 32.47
UCLA	432	\$ 19,896.90	\$ 46.06
STATE OF CALIFORNIA	366	\$ 18,947.30	\$ 51.77
KAISER PERMANENTE	522	\$ 18,865.55	\$ 36.14
WALMART	746	\$ 18,399.94	\$ 24.66
IBM	479	\$ 18,113.12	\$ 37.81
UNIVERSITY OF MICHIGAN	360	\$ 17,018.43	\$ 47.27
LOCKHEED MARTIN	307	\$ 15,532.92	\$ 50.60
UNIVERSITY OF WASHINGTON	388	\$ 15,235.80	\$ 39.27

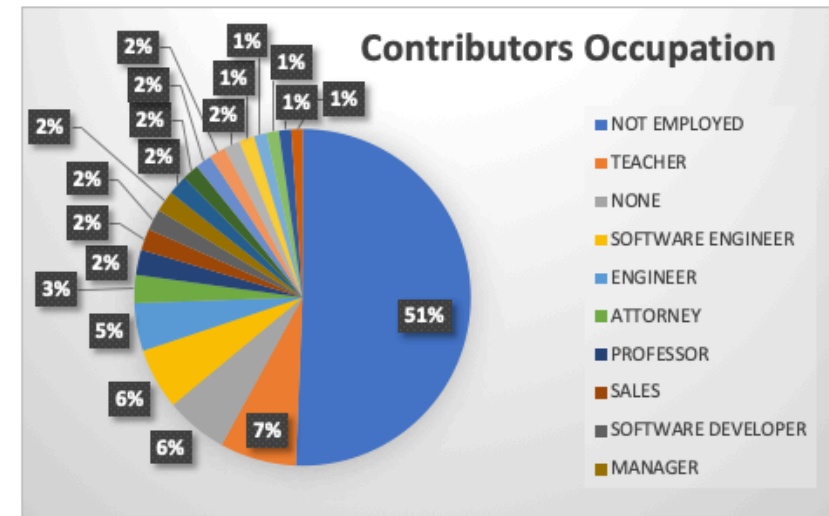


Summary Notes

- The major contributions are from unemployed, self-employed and not declared employers, and unemployed people contribute over 50% transactions and total amount.
- Big tech companies like Google, Amazon, Microsoft are the second major employers of contributors.
- The third significant contributors employers group is universities.

Top 20 Occupations

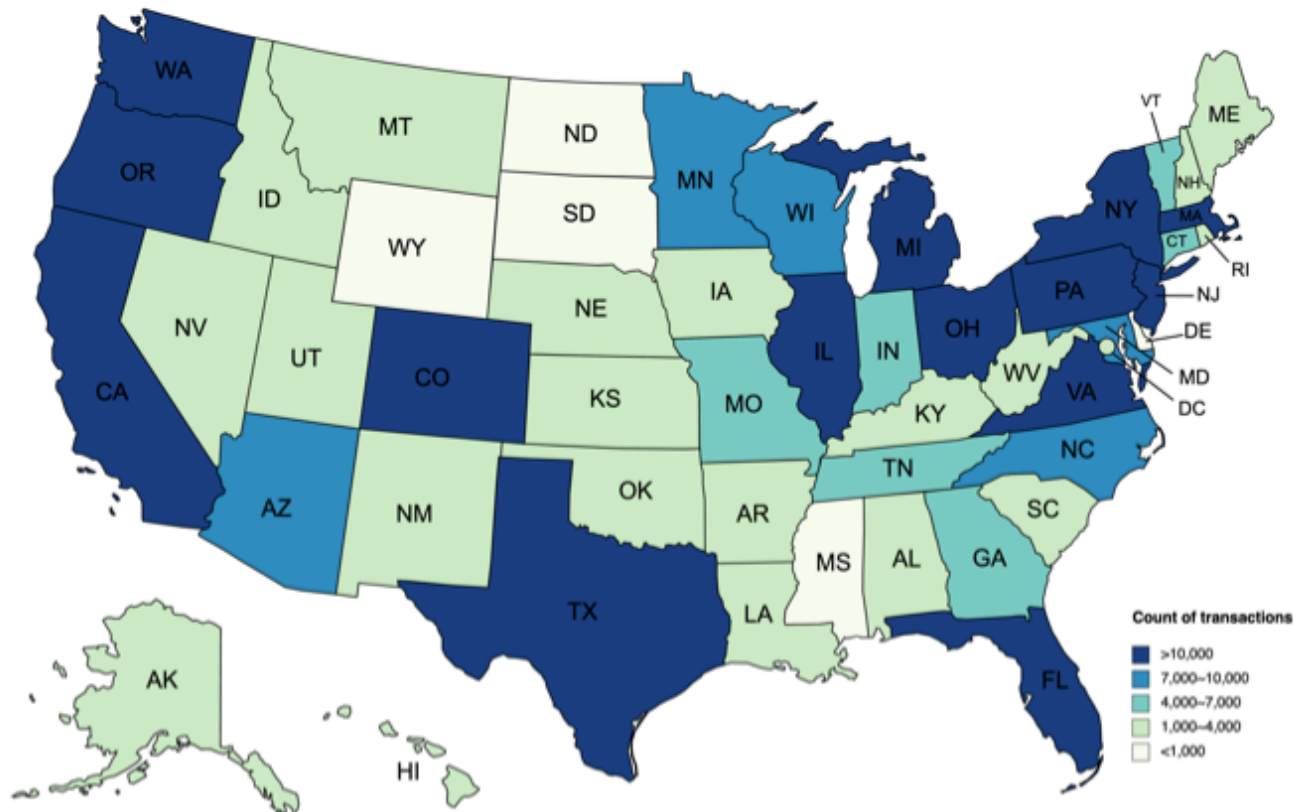
Occupation	Count of transactions	Sum of contribution	Avg of contribution
NOT EMPLOYED	99639	\$ 3,404,610.08	\$ 34.17
TEACHER	14466	\$ 430,507.35	\$ 29.76
NONE	11786	\$ 337,283.95	\$ 28.62
SOFTWARE ENGINEER	11563	\$ 736,884.59	\$ 63.73
ENGINEER	9068	\$ 434,462.70	\$ 47.91
ATTORNEY	5290	\$ 251,388.57	\$ 47.52
PROFESSOR	4750	\$ 209,642.74	\$ 44.14
SALES	4065	\$ 128,648.73	\$ 31.65
SOFTWARE DEVELOPER	4016	\$ 203,622.20	\$ 50.70
MANAGER	3963	\$ 127,153.86	\$ 32.09
PHYSICIAN	3754	\$ 230,871.98	\$ 61.50
CONSULTANT	3115	\$ 134,538.46	\$ 43.19
REGISTERED NURSE	3092	\$ 96,162.17	\$ 31.10
STUDENT	3088	\$ 83,030.15	\$ 26.89
SELF EMPLOYED	3067	\$ 107,675.45	\$ 35.11
ARTIST	2852	\$ 119,370.74	\$ 41.86
WRITER	2423	\$ 97,075.20	\$ 40.06
RN	2333	\$ 66,578.75	\$ 28.54
LAWYER	2308	\$ 107,604.10	\$ 46.62
DESIGNER	2135	\$ 73,568.48	\$ 34.46



Summary Notes

- Unemployed people is the No.1 contributors, they make the most transactions and contributed the largest sum of money.
- Education workers (teacher, professor, student) and IT workers (software engineers/developers) are the second and third major occupations of contributors, which are in accord with the distribution of employers.

States of Contributors



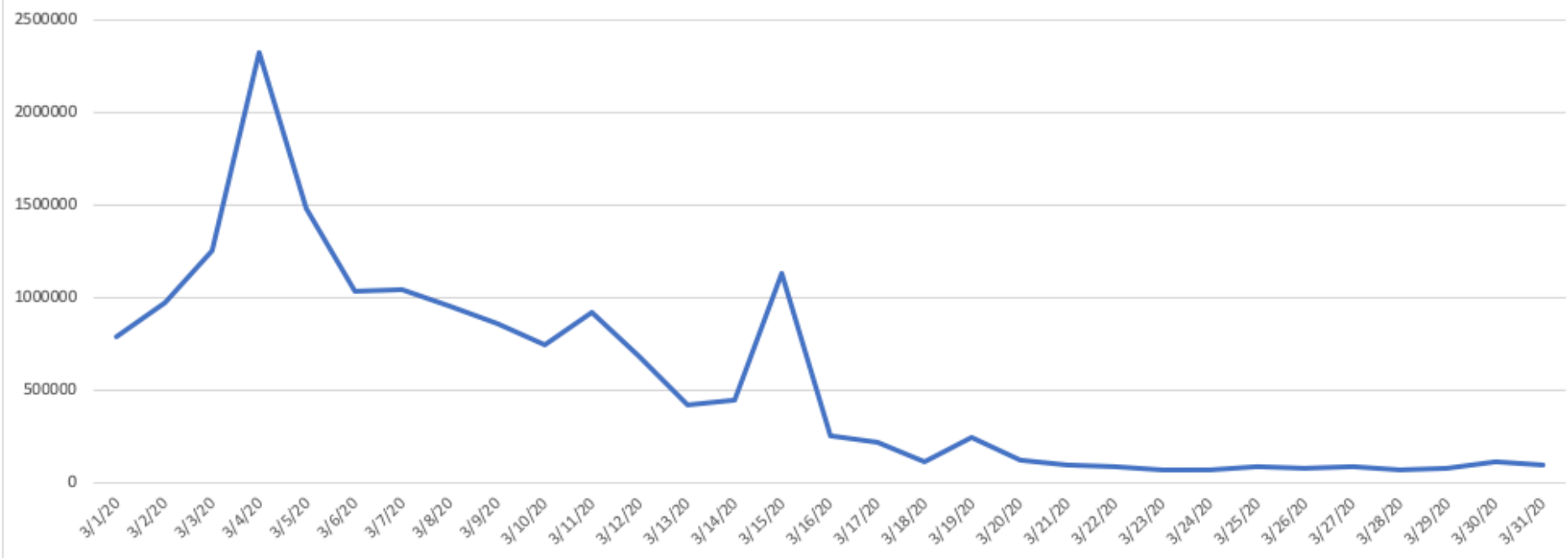
Summary Notes

- There 14 states that are extremely positively in contributing, these states have contributed over 10,000 transctions in March, 2020.
- CA is the NO.1 ranking in all states, CA contributes over 100,000 transctions in one month.
- West coast states and states around the Great Lakes are the major contributors in transctions.

Transactions of each day



Contribution Amount of each day



Summary Notes

- $3/2$ to $3/4$ is the first peak in making contributions, and there is a second peak from $3/14$ to $3/15$.
- For the two peaks, the count of transactions are not far away, but amount of first peak ($3/14$) is much higher than the second one ($3/15$).
- The major contributions are located in the first half month, and the curve gradually calm down after $3/16$.