

使用方法

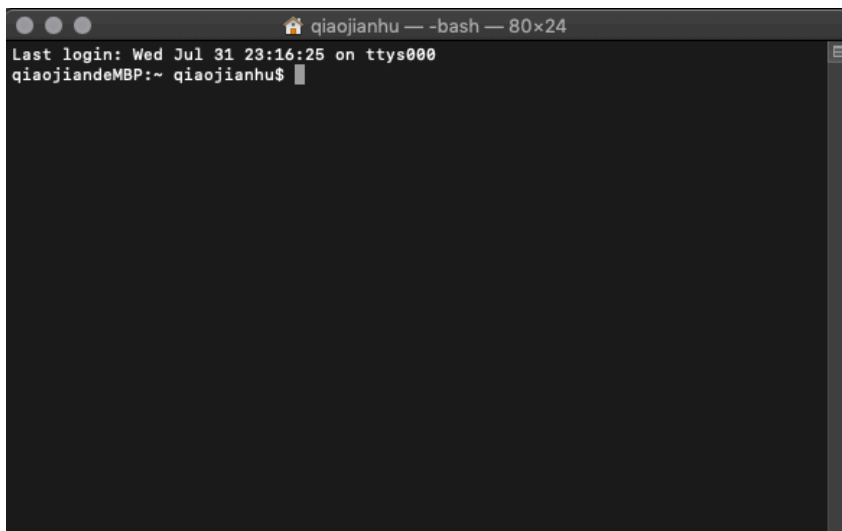
要先安装JDK 1.8: <https://www.oracle.com/technetwork/java/javase/downloads/jdk8-downloads-2133151.html>

解压文件

然后打开终端 (terminal)



进入以下画面



输入 cd 并把answerChecker.jar拖入终端窗口，并删去终端中answerChecker.jar

下图是输入cd并将文件拖入窗口后



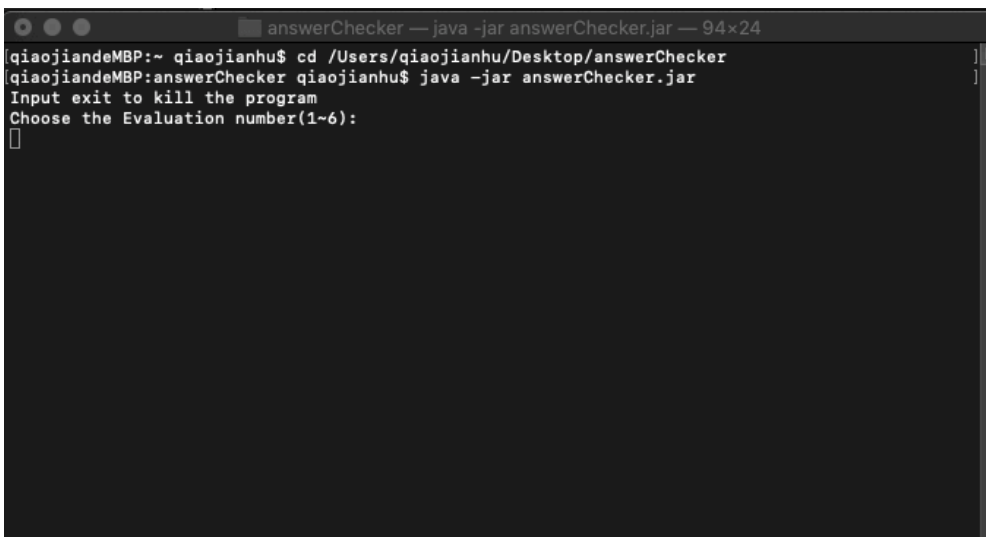
删去最后面 answerChecker.jar



```
qiaojiandeMBP:~ qiaojianhu$ cd /Users/qiaojianhu/Desktop/answerChecker
```

然后按回车

输入java -jar answerChecker.jar 再按回车进入程序

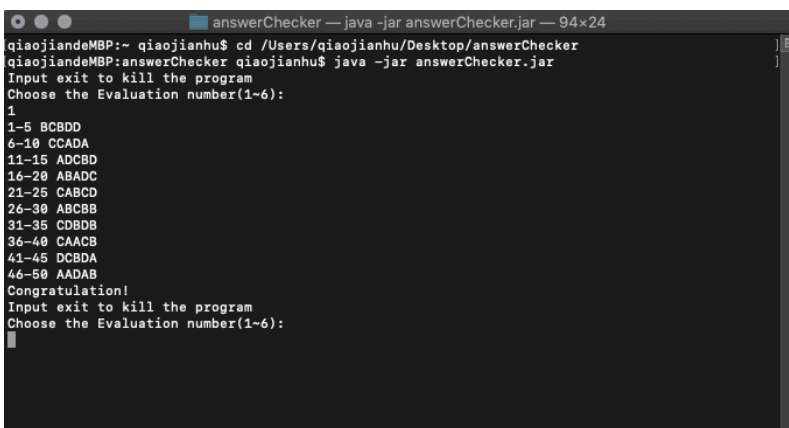


```
qiaojiandeMBP:~ qiaojianhu$ cd /Users/qiaojianhu/Desktop/answerChecker
qiaojiandeMBP:answerChecker qiaojianhu$ java -jar answerChecker.jar
Input exit to kill the program
Choose the Evaluation number(1~6):

```

输入evaluation的number后回车

把答案复制进去就能出结果（可以不包含前面的1-5之类的数字）



```
qiaojiandeMBP:~ qiaojianhu$ cd /Users/qiaojianhu/Desktop/answerChecker
qiaojiandeMBP:answerChecker qiaojianhu$ java -jar answerChecker.jar
Input exit to kill the program
Choose the Evaluation number(1~6):
1
1-5 BCBDD
6-10 CCADA
11-15 ADCBD
16-20 ABADC
21-25 CABCD
26-30 ABCBB
31-35 CDBDB
36-40 CAACB
41-45 DCBDA
46-50 AADAB
Congratulation!
Input exit to kill the program
Choose the Evaluation number(1~6):

```

（例子 选择evaluation1然后复制答案）

