

Male Pop

25.61M

Female Pop

24.80M

Century

All

Year

All

Gender

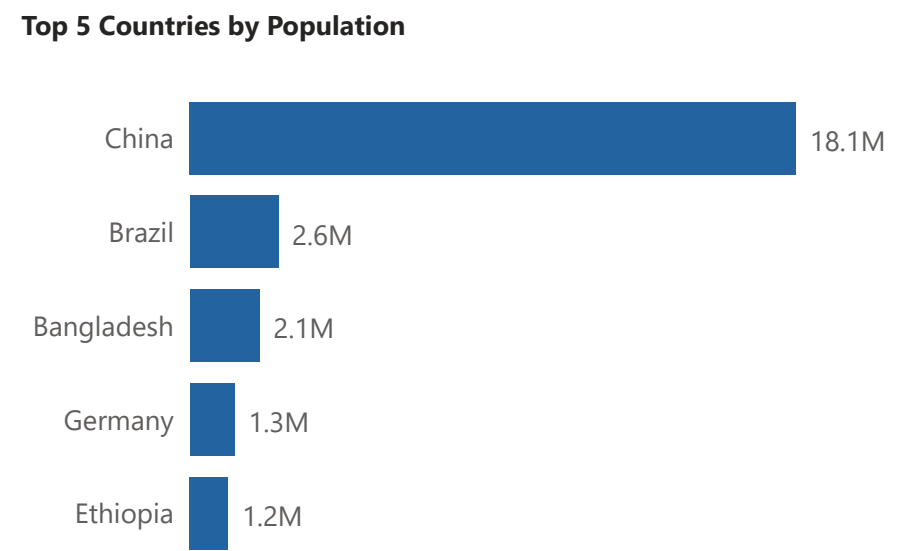
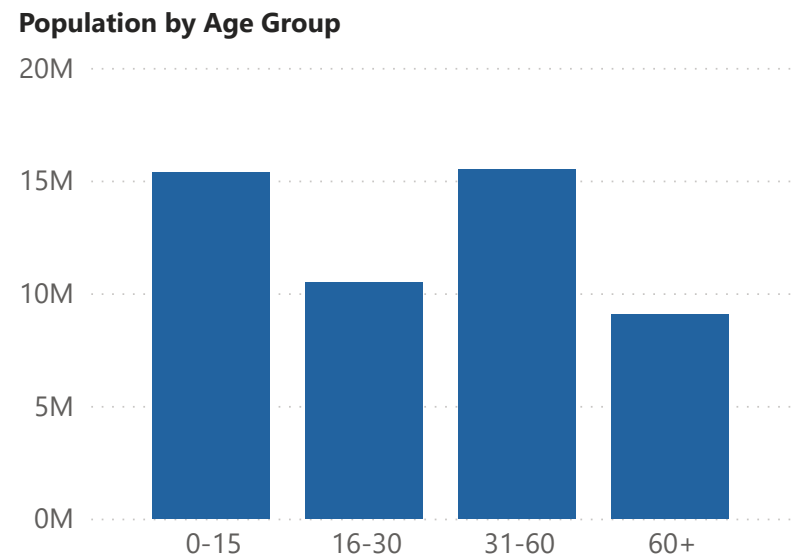
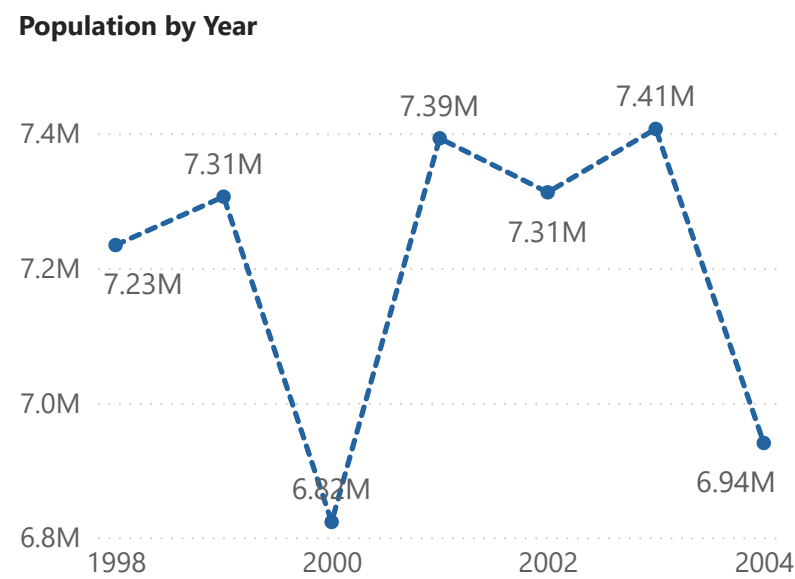
All

Region

All

Age Group

All



Year	Total_Pop	Total_Pop_LY	Growth_Yearly
1998	7.23M		0.00%
1999	7.31M	7.23M	0.99%
2000	6.82M	7.31M	-6.61%
2001	7.39M	6.82M	8.35%
2002	7.31M	7.39M	-1.08%
2003	7.41M	7.31M	1.29%
2004	6.94M	7.41M	-6.30%

Year	Total_Pop	Total_Pop_Same_Period_LY	Growth_Same_Period_LY
▣ 1998	7,234,196.60		0.00%
1	2,331,432.27		0.00%
2	1,233,371.95		0.00%
3	2,418,656.72		0.00%
4	1,250,735.66		0.00%
▣ 1999	7,306,015.40	7,234,196.60	0.99%
1	2,354,060.23	2,331,432.27	0.97%
2	1,232,153.37	1,233,371.95	-0.10%
3	2,461,177.44	2,418,656.72	1.76%
4	1,258,624.36	1,250,735.66	0.63%
⊕ 2000	6,823,190.00	7,306,015.40	-6.61%
⊕ 2001	7,392,648.46	6,823,190.00	8.35%
⊕ 2002	7,312,472.76	7,392,648.46	-1.08%
⊕ 2003	7,406,649.54	7,312,472.76	1.29%
Total	50,415,570.17	43,475,172.75	15.96%

