

Drawing Tools

Lines

Multi-Lines

Polygon

Circles

Dimensions

Grids

Hardware

Copy

Move

Rotate

Scale

Array

Line Functions

Continuous Line
Ctrl-1

Trim Endpoint
Ctrl-5

Point-to-Point
Ctrl-2

Break Line
Ctrl-6

Trim Intersection
Ctrl-3

Move Endpoint
Ctrl-7

Break & Trim Intersection
Ctrl-4

+

Category:

Building Floor Plan

+

Attribute:

Building Floor Plan

+

Layer:

Walls - Interior - 2 x 4's with 1/2" Sheetrock Both Sides

Line Style

Color:

Style:

Solid

Width:

100.00

Units:

Inches

Arrowheads

Style:

Size:

2.25

Size Units:

Inches

Placement:

Continuous

Spacing:

20.00'

Spacing Units:

Feet

Line Text

☐
Add Text to Line

Line Text:

Hydronics

Font:

Calibri (Body)

Font Size:

999

Font Units:

Inches

Spacing:

20.00'

Spacing Units:

Inches

T

T

B

I

U

☐
Conditions

Line less than
4'-0"
text in middle.

Line less than
2'-0"
no text.

Fill Colors & Patterns

Foreground:

Opacity:

100%

None

Background:

Opacity:

100%

Drawing Pattern:

Clear

Save Copy As

Save

**Layers**
✕

Layer Name:

Layer Order#:

Save

Clear

Delete

Drawing Layers
Project Layers
Symbol Layers

Order	Layer Name	# Elements	
0001	Title Block - Floor Plan	10	▲
0002	Title Block - Roof Plan	10	
0003	Text - Assigned Room Numbers	452	
0004	Text - Assigned Room Names	452	
0005	Text - Roof Area Square Footage	452	
0006	Text - Roof ID's	10	
0007	HVAC - Air Handling Units (Rooftop)	23	
0008	HVAC - Exhaust Fans (Rooftop)	52	
0009	HVAC - Split Units (Rooftop)	9	
0010	PLMG - Drains (Rooftop)	34	
0011	PLMG - Vents (Rooftop)	76	
0012	Roof Details	1,154	▼
0013	Roof Areas	10	
0014	EQUIP - Office Equipment	22	
0015	Doors	581	
0016	Windows	310	
0017	Details	3,082	
0018	Flooring	184	
0019	Walls	8,796	
0020	Space	289	
0021	Area Perimeter	4	
0022	Structure Perimeter	3	
0023	Aerial - Roof Plan	1	

**Total Elements in Drawing =**
**14,052**

**Layer Control**

On/Off

Selectable

Shadow

Lock/Unlock

All On/Off

Freeze Layer

Move To Order#

Unused Layers

Merge Layers


Attributes

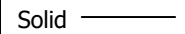
Attribute Name: Walls - Blue Heavy Line

Category: Building Floor Plan


Layer: Walls - Interior - 2 x 4's with 1/2" Sheetrock Both Sides

Line Style


Color: 

Style: Solid 


Width: 100.00


Units: Inches 

Arrowheads


Style: 

Size: 2.25

Size Units: Inches 

Placement: Continuous 


Spacing: 20.00'


Spacing Units: Feet 


Line Text

☐ Add Text to Line


Line Text: Hydronics


Font: Calibri (Body) 


Font Size: 999 


Font Units: Inches 


Spacing: 20.00'


Spacing Units: Inches 














☐ Conditions


Line less than 4'-0" text in middle.



Line less than 2'-0" no text.


Fill Colors & Patterns


Foreground: 

Opacity:  100% 

Background: 

Opacity:  100% 

 None

 Drawing Pattern:

Clear

Save Copy As

Save

Category Name Here

Attribute Name	Layer Name
Attribute Name Here	Layer Name Here
Attribute Name Here	Layer Name Here
Attribute Name Here	Layer Name Here
Attribute Name Here	Layer Name Here
Attribute Name Here	Layer Name Here
Attribute Name Here	Layer Name Here
Attribute Name Here	Layer Name Here
Attribute Name Here	Layer Name Here
Attribute Name Here	Layer Name Here
Attribute Name Here	Layer Name Here
Attribute Name Here	Layer Name Here
Attribute Name Here	Layer Name Here
Attribute Name Here	Layer Name Here
Attribute Name Here	Layer Name Here
Attribute Name Here	Layer Name Here
Attribute Name Here	Layer Name Here
Attribute Name Here	Layer Name Here
Attribute Name Here	Layer Name Here
Attribute Name Here	Layer Name Here
Attribute Name Here	Layer Name Here

Category Name Here

Attribute Name	Layer Name
Attribute Name Here	Layer Name Here
Attribute Name Here	Layer Name Here
Attribute Name Here	Layer Name Here
Attribute Name Here	Layer Name Here
Attribute Name Here	Layer Name Here
Attribute Name Here	Layer Name Here
Attribute Name Here	Layer Name Here
Attribute Name Here	Layer Name Here
Attribute Name Here	Layer Name Here
Attribute Name Here	Layer Name Here
Attribute Name Here	Layer Name Here
Attribute Name Here	Layer Name Here
Attribute Name Here	Layer Name Here
Attribute Name Here	Layer Name Here
Attribute Name Here	Layer Name Here
Attribute Name Here	Layer Name Here
Attribute Name Here	Layer Name Here
Attribute Name Here	Layer Name Here
Attribute Name Here	Layer Name Here
Attribute Name Here	Layer Name Here

Category Name Here

Category Name Here

Delete

Scale: 1" = 32.91'

12/20/2024



Maps

Create New Map

Map Name: Floor Plan - Assigned Room Names and Numbers

Add Map Name

Publish Map

Delete

Rename

Copy to Drawings

Copy as New Map

Clear ALL

Maps

● Map Name Here

● Map Name Here

● Map Name Here

● Map Name Here

● Map Name Here

● Map Name Here

● Map Name Here

● Map Name Here

● Map Name Here

● Map Name Here

● Map Name Here

Create New Layer

Add Layer

Move To Order#

Remove Layer

Layer Control

On/Off

Selectable

Shadow

Lock/Unlock

All On/Off

Freeze Layer

Default Layer Order:

☒ By Order #

☐ Alphabetic

Map Layers

001

Layer Name Here

002

Layer Name Here

003

Layer Name Here

004

Layer Name Here

005

Layer Name Here

006

Layer Name Here

007

Layer Name Here

008

Layer Name Here

009

Layer Name Here

010

Layer Name Here

011

Layer Name Here

012

Layer Name Here

013

Layer Name Here

014

Layer Name Here

015

Layer Name Here

016

Layer Name Here

017

Layer Name Here

018

Layer Name Here

019

Layer Name Here

Save

Drawings

Drawing Name: Jefferson Elementary School

Save

Delete

Archive

Rename

Copy As

New

Open

Delete Category

Rename Category

Category Fields

New Category

Address

Publish

Floor Plans

Drawing Name	Address	Levels	Square Foot
Drawing Name Here	123456 Street Name, City Name Here, State, Zip Code	3	364,159 sf
Drawing Name Here	123456 Street Name, City Name Here, State, Zip Code	3	364,159 sf
Drawing Name Here	123456 Street Name, City Name Here, State, Zip Code	3	364,159 sf
Drawing Name Here	123456 Street Name, City Name Here, State, Zip Code	3	364,159 sf
Drawing Name Here	123456 Street Name, City Name Here, State, Zip Code	3	364,159 sf
Drawing Name Here	123456 Street Name, City Name Here, State, Zip Code	3	364,159 sf
Drawing Name Here	123456 Street Name, City Name Here, State, Zip Code	3	364,159 sf
Drawing Name Here	123456 Street Name, City Name Here, State, Zip Code	3	364,159 sf
Drawing Name Here	123456 Street Name, City Name Here, State, Zip Code	3	364,159 sf
Total =			3,641,590 sf

Site Plans

Drawing Name	Address	Acreage
Drawing Name Here	123456 Street Name, City Name Here, State, Zip Code	64.35 Acres
Drawing Name Here	123456 Street Name, City Name Here, State, Zip Code	64.35 Acres
Drawing Name Here	123456 Street Name, City Name Here, State, Zip Code	64.35 Acres
Total =		193.05 Acres

Archive

Drawing Name	Archived By	Date Archived
Drawing Name Here	Person's Full Name Here	12:00 pm 12/15/2024