

Levers

% of 2018 spend for 2022



% of budget for carbon offsets



2018 spending on IWT: \$ 2,224,135

1 MTS CO2 GHG carbon offset price (\$CA/metric ton)



0.0002 MTS CO2 per economy seat mile

0.1 MTS CO2 per 1 US \$ spent

1.24 \$CA per 1 \$US

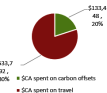
3500 Mean round trip miles

1700 Mean round trip cost, in \$CA

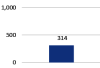
2022 Total IWT spending



2022 IWT spending



Round trips purchased



Outcomes



2022 Net MTS CO2 GHG sequestered

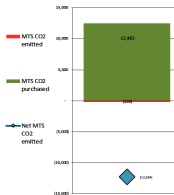
12,264



Relationship score, 2022 (1-100 scale)

53

GHGs emitted versus offset



Goal: Keep above

2000 MTS CO2

Goal met?



Goal: Keep above

50

Goal met?

