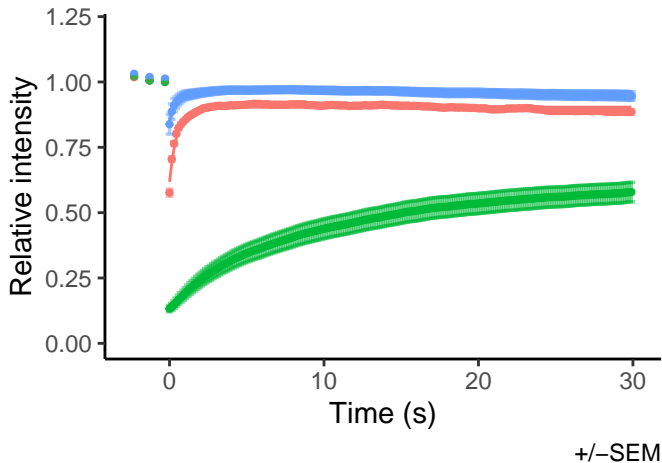


Average FRAP

Single exp fit

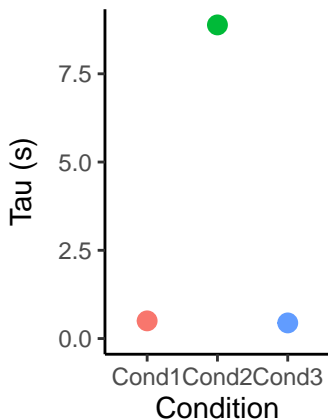


Conditions:

- GFP woPEG (n = 30)
- GFPPEG25 (n = 30)
- GFPPEG25washout (n = 36)

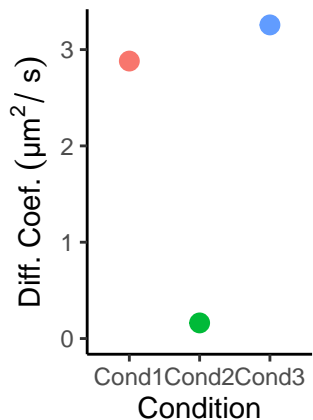
TAU

Single exp fit



Diffusion coefficient

Single exp fit



Conditions:

- GFP woPEG (n = 30)
- GFPPEG25 (n = 30)
- GFPPEG25washout (n = 36)