

# Font Awesome Quarto Extension

This extension allows you to use font-awesome icons in your Quarto HTML and PDF documents. It provides an `{{< fa >}}` shortcode:

- Mandatory `<icon-name>`:














```
{{< fa <icon-name> >}}
```


- Optional `<group>`, `<size=...>`, `<title=...>` and `<label = ...>`:

```
{{< fa <group> <icon-name> <size=...> <title=...> <label=...>}}
```

- `group` defaults to `solid`.
- `size` usage is detailed in <https://github.com/quarto-ext/fontawesome#sizing-icons>
- `title` is used only in HTML format to set the `title` attribute on the `<i>` element.
- `label` is used only in HTML format to set `aria-label` attribute. If unset, the `icon-name` is used.

For example:

Shortcode	Icon
<code>{{&lt; fa thumbs-up &gt;}}</code>	
<code>{{&lt; fa solid thumbs-up &gt;}}</code>	
<code>{{&lt; fa regular thumbs-up &gt;}}</code>	
<code>{{&lt; fa folder &gt;}}</code>	
<code>{{&lt; fa regular folder &gt;}}</code>	
<code>{{&lt; fa heart &gt;}}</code>	
<code>{{&lt; fa regular heart &gt;}}</code>	
<code>{{&lt; fa chess-pawn &gt;}}</code>	
<code>{{&lt; fa brands bluetooth &gt;}}</code>	
<code>{{&lt; fa brands twitter size=2x1 &gt;}}</code>	
<code>{{&lt; fa brands github size=5x &gt;}}</code>	
<code>{{&lt; fa battery-half size=Huge &gt;}}</code>	
<code>{{&lt; fa envelope title="An envelope" &gt;}}</code>	

Shortcode	Icon
<code>{{&lt; fa envelope title="An envelope" label="custom aria-label" &gt;}}</code> (HTML only)	

Note that the icon sets are currently not perfectly interchangeable across formats:




















































- html uses FontAwesome 6.7.2 from <<https://github.com/FortAwesome/Font-Awesome>>
- pdf uses the [fontawesome6](#) package, based on FontAwesome 6.7.2 too.
- Other formats are currently not supported, but PRs are always welcome!










## Available Icons Reference

Below is a comprehensive list of available Font Awesome 6.7.2 icons organized by category.



















### Solid Icons (Default)

These icons work without specifying a group:













Icon	Name	Icon	Name	Icon	Name
	house		heart		star
	user		check		xmark
	magnifying-glass		envelope		phone
	calendar		clock		location-dot
	camera		file		folder
	trash		download		upload
	pencil		pen		print
	share		link		lock
	bell		gear		wrench
	plus		minus		circle-info
	circle-question		triangle-exclamation		ban
	thumbs-up		thumbs-down		comment
	book		bookmark		flag
	globe		cloud		fire
	bolt		sun		moon
	music		image		video
	shopping-cart		credit-card		gift

Icon	Name	Icon	Name	Icon	Name
	truck		plane		car
	laptop		mobile		tablet
	database		server		wifi







## Arrows & Navigation

Icon	Name	Icon	Name	Icon	Name
	arrow-up		arrow-down		arrow-left
	arrow-right		chevron-up		chevron-down
	chevron-left		chevron-right		angles-up
	angles-down		angles-left		angles-right
	circle-arrow-up		circle-arrow-down		circle-arrow-left
	circle-arrow-right		rotate		rotate-right










## User & People

Icon	Name	Icon	Name	Icon	Name
	user		users		user-plus
	user-minus		user-check		user-xmark
	user-gear		user-tie		user-group
	user-graduate		user-doctor		user-nurse

























## Charts & Data

Icon	Name	Icon	Name	Icon	Name
	chart-line		chart-bar		chart-pie
	chart-area		chart-column		chart-simple

## Tech & Code

Icon	Name	Icon	Name	Icon	Name
	code		terminal		bug
	laptop-code		code-branch		code-commit
	code-merge		code-pull-request		cube

## Brands (use brands group)

Icon	Name	Icon	Name	Icon	Name
	github		gitlab		twitter
	facebook		linkedin		youtube
	instagram		reddit		discord
	slack		python		java
	js		react		node-js
	docker		apple		windows
	linux		android		chrome
	firefox		microsoft		google

## Complete Icon List

For a complete searchable list of all 2,000+ icons, visit the [Font Awesome Icon Gallery](#).

### Usage tips:

- Most icons work without a group prefix: `< fa icon-name >`
- Brand icons require the **brands** group: `< fa brands icon-name >`
- Regular icons can use the **regular** group: `< fa regular icon-name >`
- Solid icons (default) can optionally use **solid** group: `< fa solid icon-name >`