



# Formação Power Bi Analyst

Desafio de Projeto da DIO

## Relatório de vendas

Período

01/09/2013



01/12/2014



118,73 Mi

Soma de Sales

118,43

Média de Sale Price

1,13 Mi

Soma de Units Sold

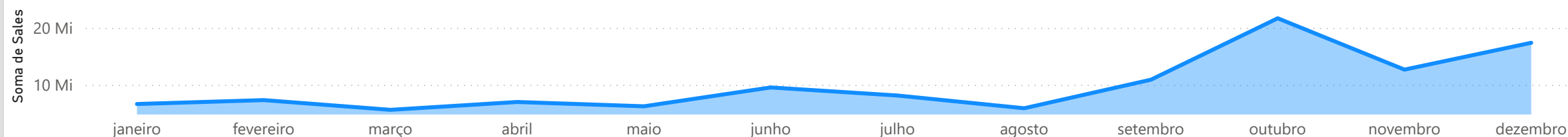
9,21 Mi

Soma de Discounts

101,83 Mi

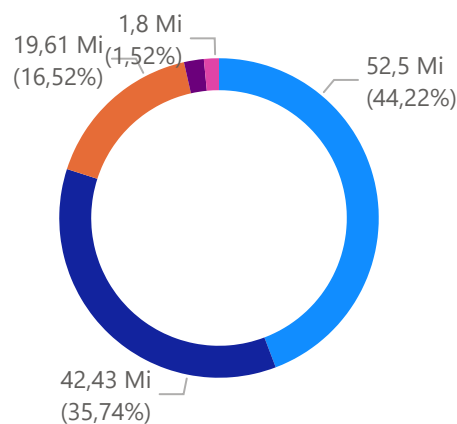
Soma de COGS

### Vendas por Mês



### Vendas por Segmento

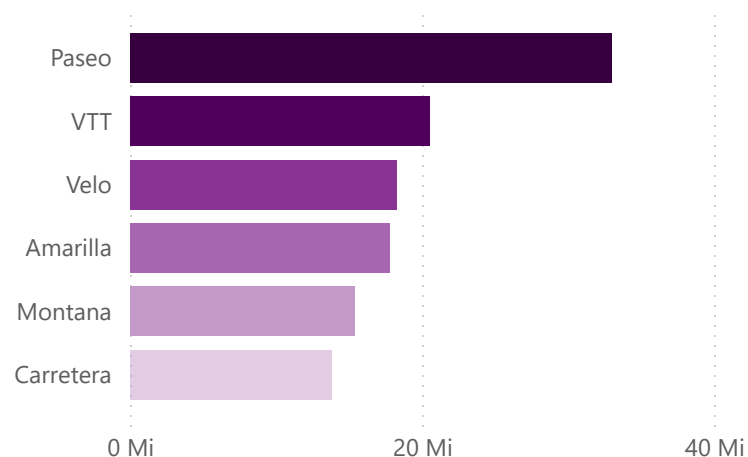
BARRAS



Segment

- Government
- Small Business
- Enterprise
- Midmarket
- Channel Part...

### Vendas por Produto



### Venda por País

TREEMP



## Relatório de Lucro Detalhado

2013

2014

Ano

2014

Country

**Soma de Profit**  
16.893.702,26

2013

3.878.464,51

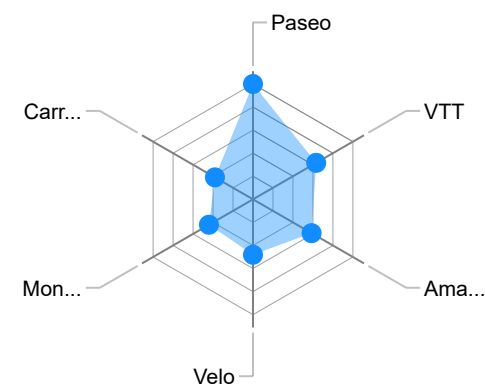
**2014**

13.015.237,75

Canada  
2.725.557,11France  
2.969.688,61Germany  
2.562.169,35Mexico  
2.314.852,85United States of Ameri...  
2.442.969,84

## Lucro por Produto

Axis ● Soma de Profit



## Lucro por Segmento

Government

Small Business

## Lucro por Trimestre

● Aumentar ● Diminuir ● Total

