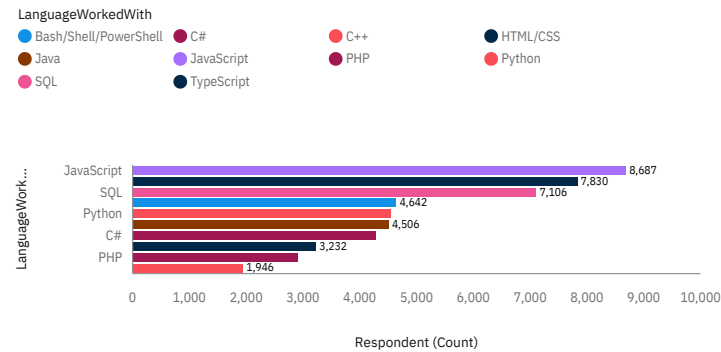
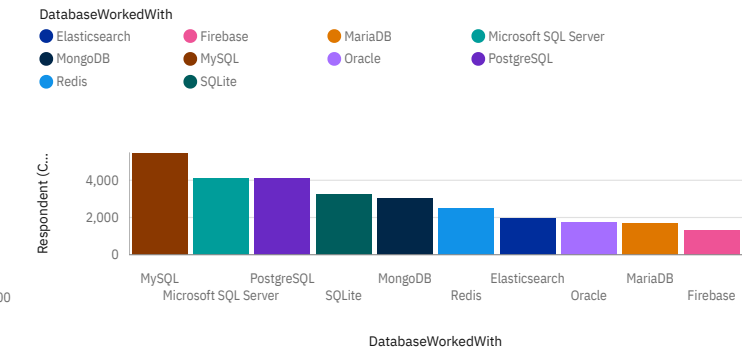


Current Technology Usage

Top 10 LanguageWorkedWith

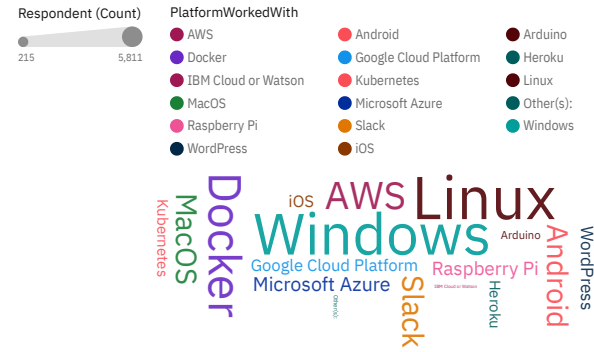


1 Top 10 DatabaseWorkedWith

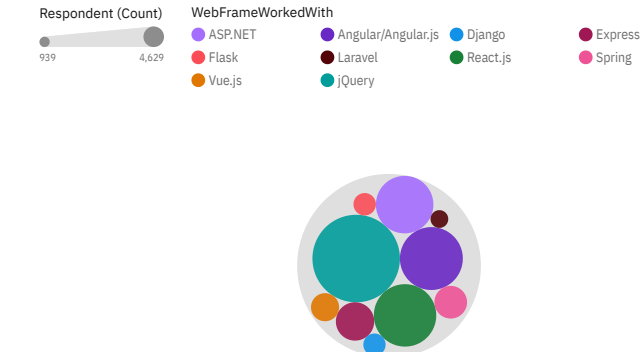


2

PlatformWorkedWith



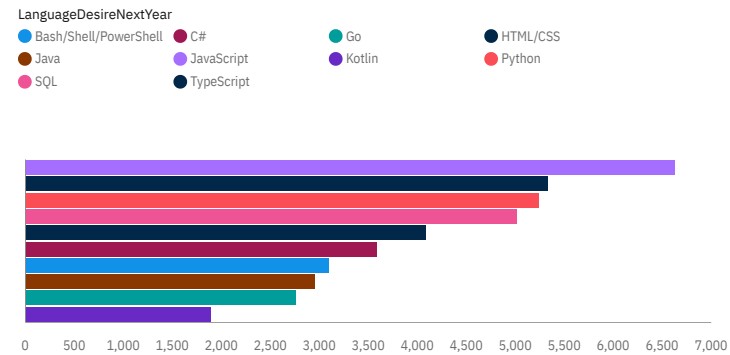
3 Top 10 WebFrameWorkedWith



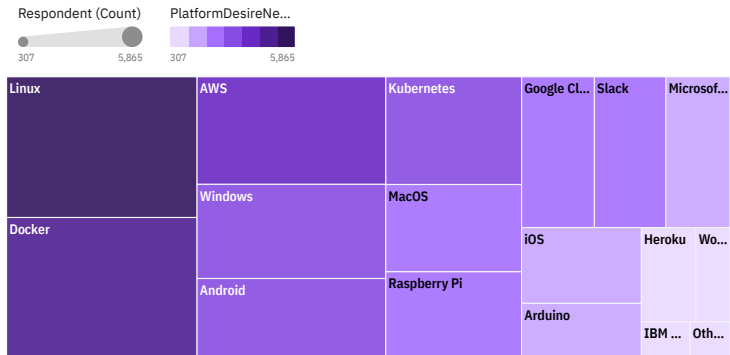
4

Future Technology Trend

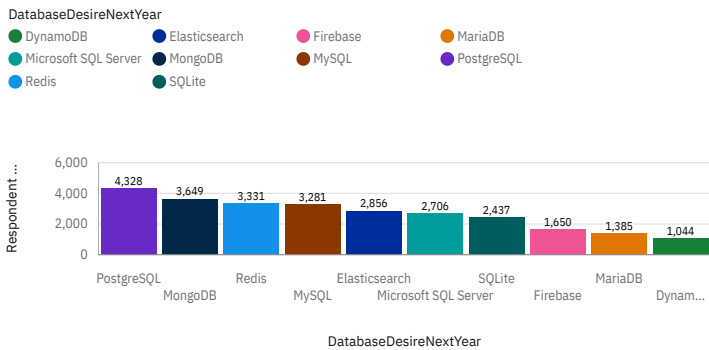
Top 10 LanguageDesireNextYear



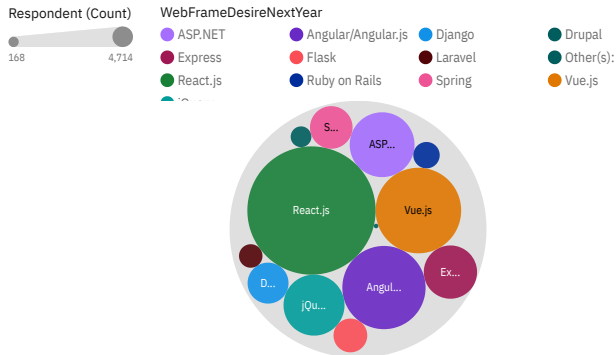
PlatformDesireNextYear



Top 10 DatabaseDesireNextYear

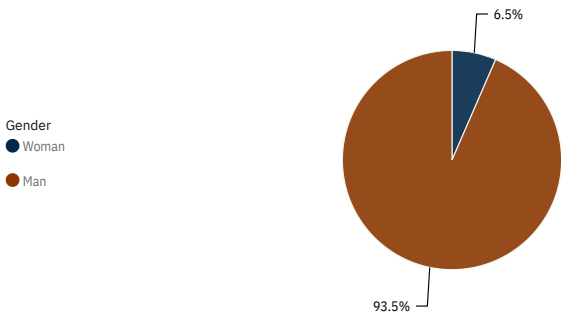


Top 10 WebFrameDesireNextYear

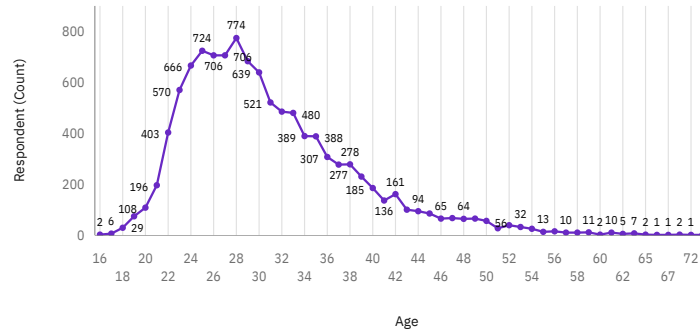


Demographics

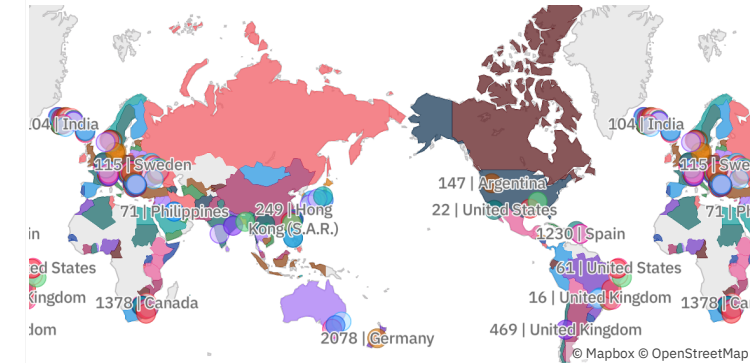
Respondent classified by Gender



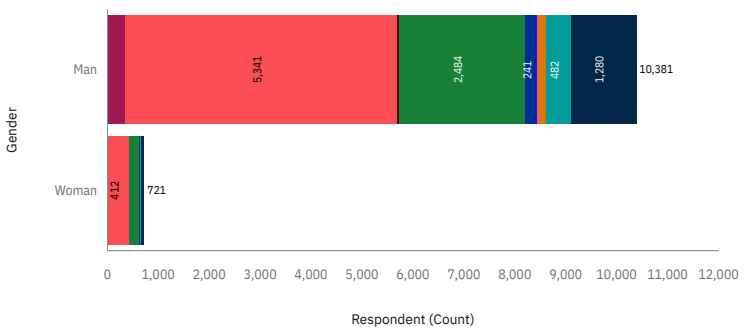
Respondent Count by Age



Respondent Count for Countries



Respondent Count by Gender, classified by Formal Education Level



Filter(s) applied to the visualization(s):**Widget 1**

LanguageWorkedWith Excludes: (no value)
Respondent Top 10

Widget 2

DatabaseWorkedWith Excludes: (no value)
Respondent Top 10

Widget 3

PlatformWorkedWith Excludes: (no value)

Widget 4

WebFrameWorkedWith Excludes: (no value)
Respondent Top 10

Widget 5

LanguageDesireNextYear Excludes: (no value)
Respondent Top 10

Widget 6

DatabaseDesireNextYear Excludes: (no value)
Respondent Top 10

Widget 7

PlatformDesireNextYear Excludes: (no value)

Widget 8

WebFrameDesireNextYear Excludes: (no value)

Widget 9

Gender Includes: Woman, Man

Widget 10

Gender Includes: Woman, Man

Widget 11

Gender Includes: Woman, Man

Widget 12

EdLevel Excludes: (no value)
Gender Includes: Woman, Man