

**FPT ACADEMY INTERNATIONAL**  
**FPT – APTECH COMPUTER EDUCATION**

**KeansBurg Park**

<b>Center Name</b>	FPT – Aptech – HCM2 Address: 590 Cach Mang Thang Tam, District 3, Ho Chi Minh City		
<b>Instructor</b>	Ms. Le Mong Thuy		
<b>Class</b>	T1.2205.M0		
<b>Group</b>	6		
<b>Group members</b>	<b>Name</b>	<b>Student ID</b>	
	Ngô Quốc Việt	Student1381856	
	Phí Quang Đức	Student1385146	
	Lương Thanh Hợp	Student1381858	
<b>Duration</b>	<b>Start date</b>	19 <sup>th</sup> August 2022	
	<b>End date</b>	19 <sup>th</sup> September 2022	

**This is to certify that**

**Mr.:**

Ngô Quốc Việt

---

Phí Quang Đức

---

Lương Thanh Hợp

---

**has successfully designed & developed**

eProject: KeansBurg Park website

---

**Submitted by:**

Ngô Quốc Việt

---

**Date of issue:** 19<sup>th</sup> September 2022

**Authorized Signature:**

---

# TABLE OF CONTENTS

<b>FPT – APTECH COMPUTER EDUCATION.....</b>	<b>1</b>
<b>TABLE OF CONTENTS.....</b>	<b>2</b>
<b>ACKNOWLEDGMENT .....</b>	<b>3</b>
<b>SYNOPSIS .....</b>	<b>3</b>
<b>PROBLEM DEFINITION .....</b>	<b>3</b>
<b>CUSTOMER'S REQUIREMENTS SPECIFICATIONS (CRS).....</b>	<b>4</b>
<i>Business/Project Objective .....</i>	<i>4</i>
<i>Hardware/ Software Requirements .....</i>	<i>5</i>
<b>SCOPE OF THE WORK (IN BRIEF) .....</b>	<b>6</b>
<i>Architecture and design of the system .....</i>	<i>7</i>
<i>Diagram of the website .....</i>	<i>8</i>
<b>TASK SHEET REVIEW 1.....</b>	<b>9</b>
<b>SITE MAP .....</b>	<b>10</b>
<b>MOCK OF THE WEBSITE .....</b>	<i>Error! Bookmark not defined.1</i>
1. <i>Homepage.....</i>	<i>111</i>
2. <i>Introduce.....</i>	<i>Error! Bookmark not defined.2</i>
3. <i>Ticket.....</i>	<i>Error! Bookmark not defined.3</i>
4. <i>Service .....</i>	<i>14</i>
5. <i>About Us .....</i>	<i>165</i>
6. <i>Contact US.....</i>	<i>166</i>
7. <i>Sign In/ Sign Up.....</i>	<i>167</i>
<b>TASK SHEET REVIEW 2.....</b>	<b>18</b>
<b>WEBSITE DESCRIPTION.....</b>	<i>Error! Bookmark not defined.9</i>
<b>RESPONSIVE .....</b>	<b>28</b>
<b>JAVASCRIPT DESCRIPTION .....</b>	<b>30</b>
<b>TASK SHEET REVIEW 3.....</b>	<b>47</b>

## **ACKNOWLEDGMENT**

On behalf of team members. I would like to thank everyone who supported my team to successfully complete this eProject report. Especially, our teacher, she has supported us a lot since we started studying at FPT Aptech. With this eProject, she guided us very meticulously, enthusiastically and strictly. With her guidance, we were able to successfully complete this project. Besides, I also want to thank all the team members, each of whom worked hard to complete the eProject in earnest during the month of working together. Finally, our group would like to say thank you to my classmates and family for sharing and creating for the group the best environment to focus on the project, motivating the members to achieve their goals.

## **SYNOPSIS**

Keansburg Park is now prime focus of the city and nation. It is made by Gottlieb groups of companies. The development of this park took 5 years to get their desired finished product. It has become nation pride now. The area of theme park is about 45 acre land. The Management has put all the efforts to keep the attractions operational. The Keansburg Park management wants you to develop the website of the park which should include describing all the attraction of the park and also allow the user to book the ticket online.

## **PROBLEM DEFINITION**

The Web site is to be created based on the following requirements.

- 1) The website must be designed with beautiful color combination with all the required links defined properly. Also all the section of the website must be defined properly.
- 2) Different Zones and attraction, Restaurants, Entertainment, Tickets and Prices, Gallery should be presented.
- 3) Prices value must be show the differences as per the day (like weekend or weekday or family pack).
- 4) About us, Contact Us, Disclaimer must be included.
- 5) Creating an account facility can also be added.
- 6) Dummy procedure for booking the ticket can be added.
- 7) Navigation of the project must be made smooth.
- 8) Visitor reviews and ratings should be captured.
- 9) Gallery can be added for viewing different images.
- 10) Site map, Gallery, about us, Queries link, Contact us link must be added.
- 11) About Us and Contact Us: This menu option should display Email id, address, and contact number of the organization who is developing the system.

# **CUSTOMER'S REQUIREMENTS SPECIFICATIONS (CRS)**

**Client:** KeansBurg Park

**Business/Project Objective:**

The company advertises by distributing the pamphlets, advertising on television and so on. Due to rapid development in internet field, the company decides to launch a website where people will get all the information about the services available with them easily.

The website is to be developed for the Windows Platform using HTML5, JavaScript and Geolocation. The site should work well in all leading browsers including Chrome, IE, Firefox etc.

**Input to the system:**

- Creating an account facility.
- Booking ticket on website.
- Visitor reviews and ratings.

**Output from the system:**

- Display based on: Different Zones and attraction, Restaurants, Entertainment, Tickets and Prices, Gallery...
- Display results for register account.
- Display ticket information by price, days, combo packages...
- Display the map of park.
- Display information at footer: About us, Contact us.

**Process:**

- Validate data input from users.
- Booking ticket.

**Expected delivery date:** 19-September-2022.

**List of deliverables:**

- Document Word, PDF.
- User Guide.

- Source code.

## **Hardware/ Software Requirements:**

### **◆ For developer**

#### **Hardware**

- Intel Pentium 4 processor or higher
- 01 Gigabytes of RAM or higher

#### **Software**

- Windows 7 OS or higher
- Adobe Dreamweaver
- Web browsers such as IE, Chrome or Firefox are supporting HTML5, CSS3 and Javascript.

### **◆ For web users**

#### **Hardware**

- Intel Pentium 4 processor or higher
- 512 Megabytes of RAM or higher

#### **Software**

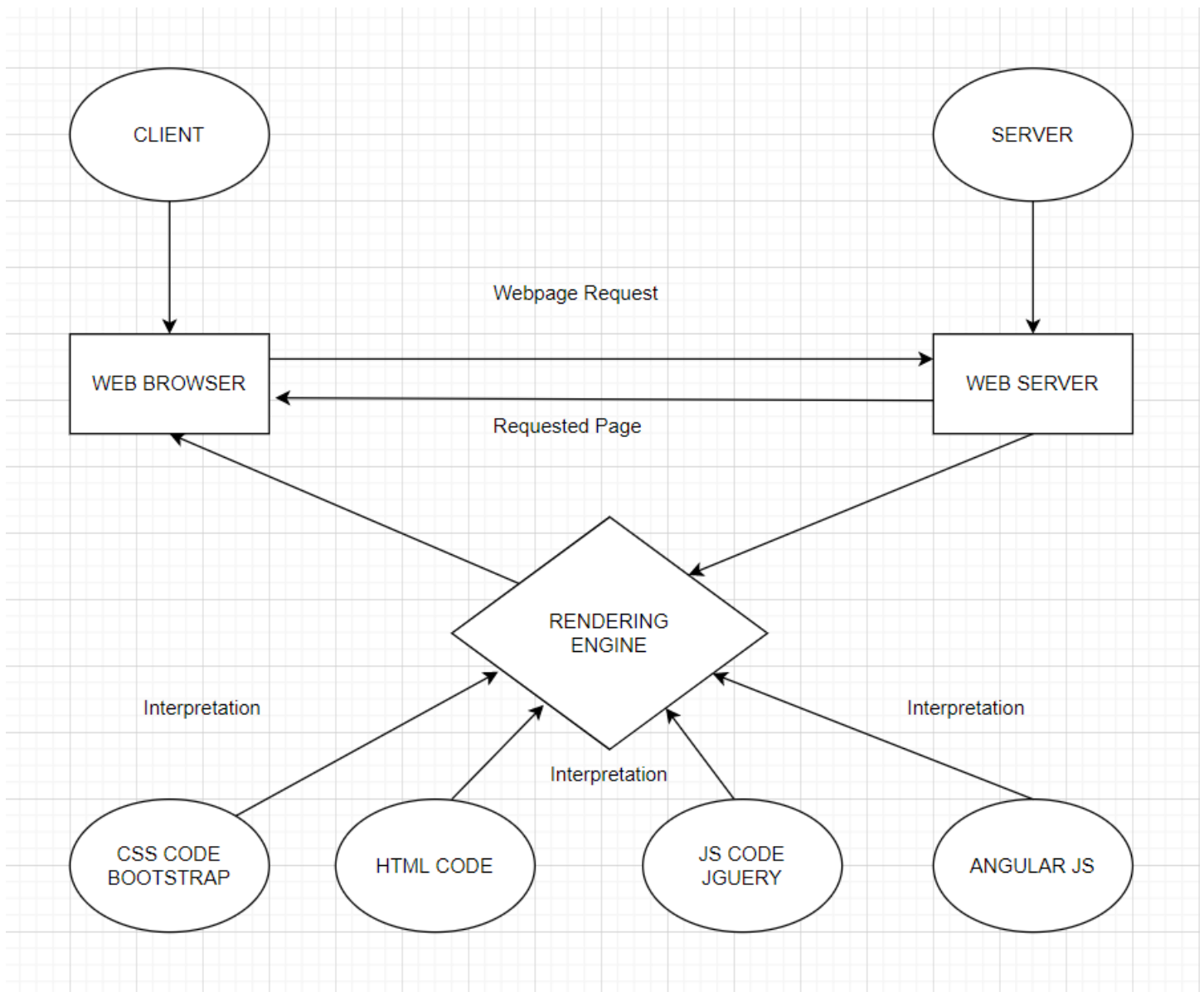
- Windows XP OS or higher
- Web browsers such as IE, Chrome or Firefox are supporting HTML5, CSS3 and Javascript.

## SCOPE OF THE WORK (IN BRIEF)

After a long and detailed discussion, our group has decided to create a website contain the following webpages:

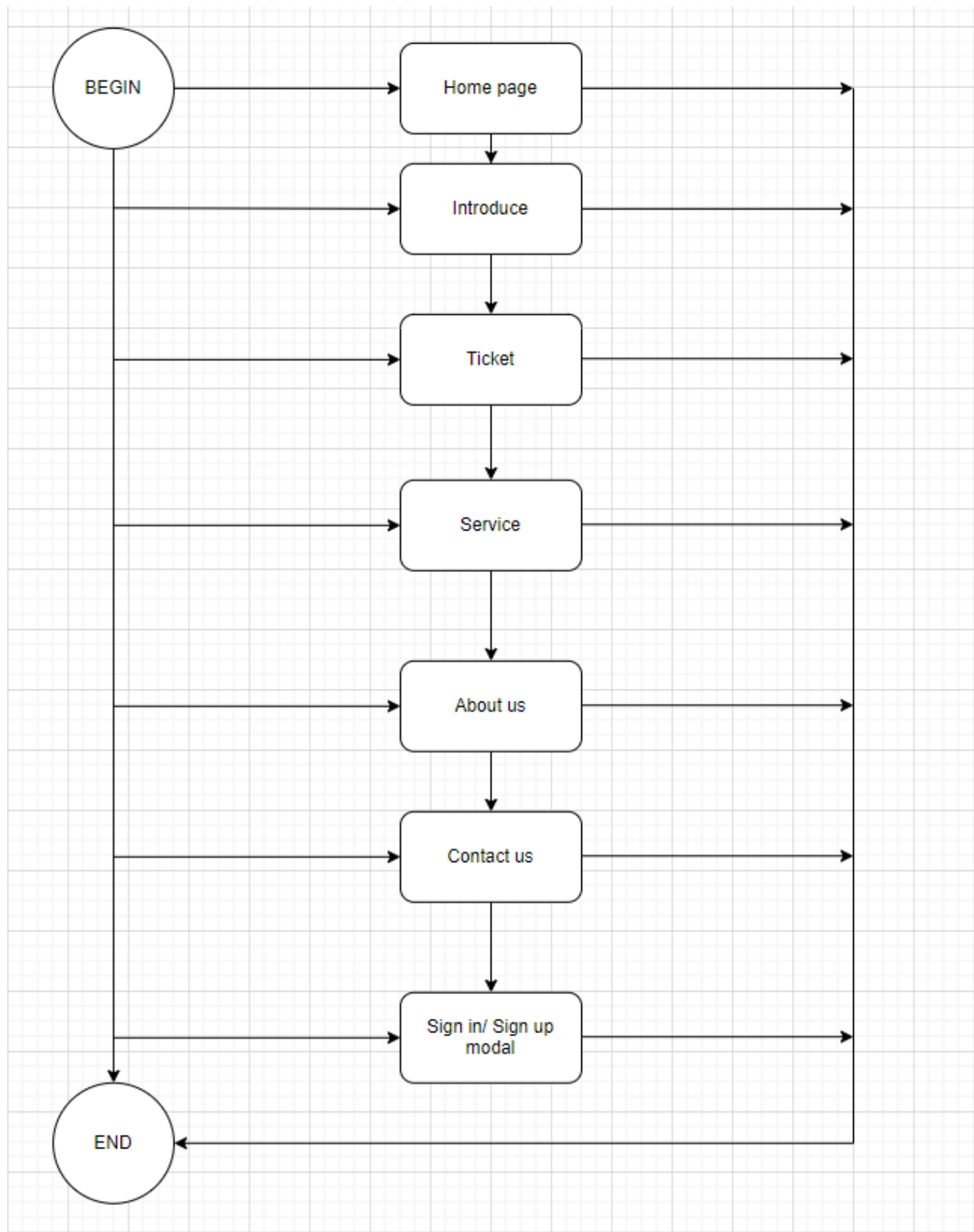
1. **Homepage:** Display events information and introduce KeansBurg Park.
2. **Introduce:** Display more introduce park like history, rides and attractions, ...
3. **Ticket:** Visitor can find information of ticket ( package, days price), procedure for booking the ticket can be added.
4. **Service:** Displays gallery, events, news, the map of park, restaurants and eateries...
5. **About Us:** Display the information of the company and about us
6. **Contact Us:** Display the address of the company, Map and allow customers to request any information they want to KeansBurg Park.
7. **Sign In/ Sign Up:** Allow users sign up or sign in to the website.

## ARCHITECTURE AND DESIGN OF THE SYSTEM



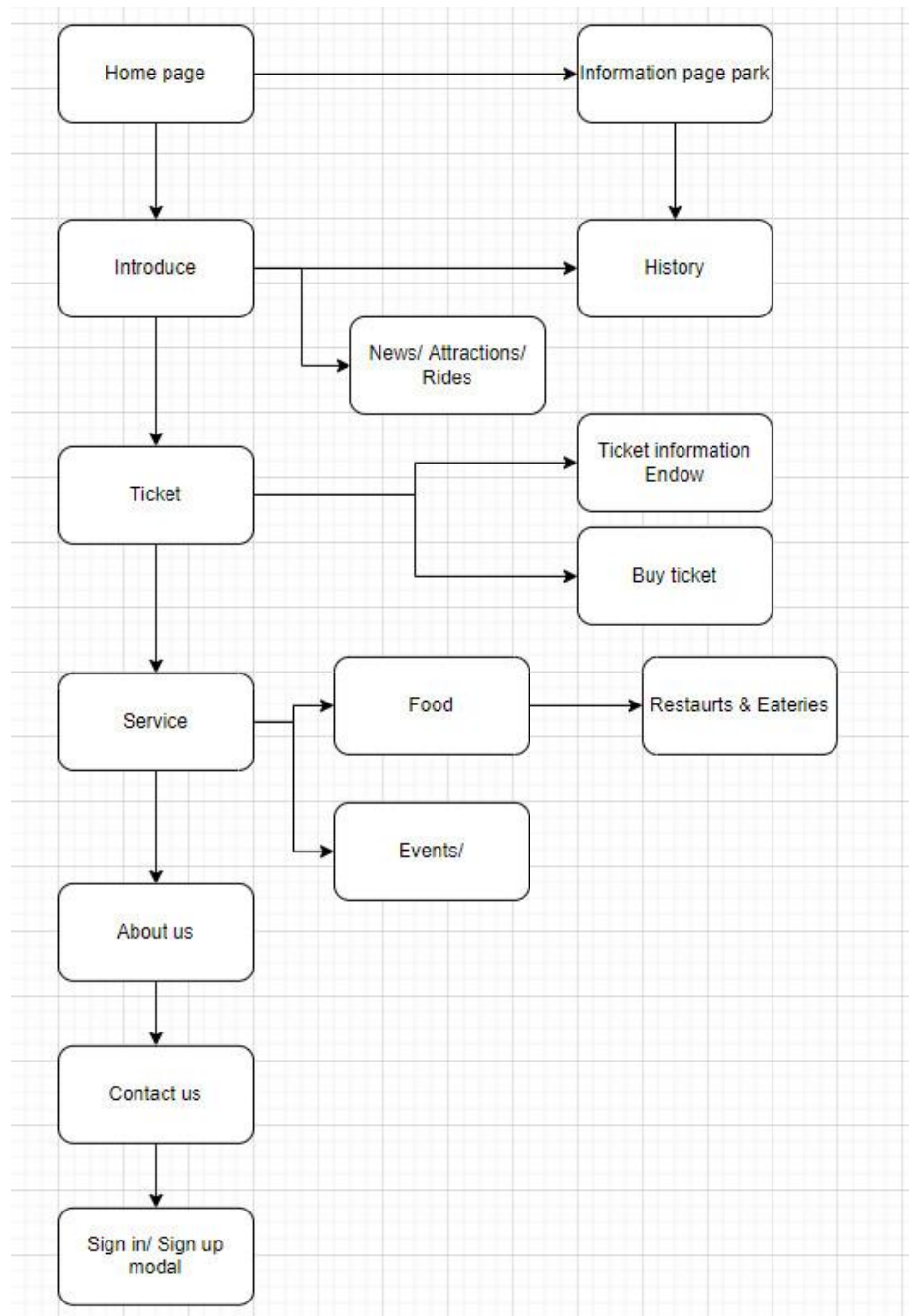


## DIAGRAM OF THE WEBSITE





## SITE MAP

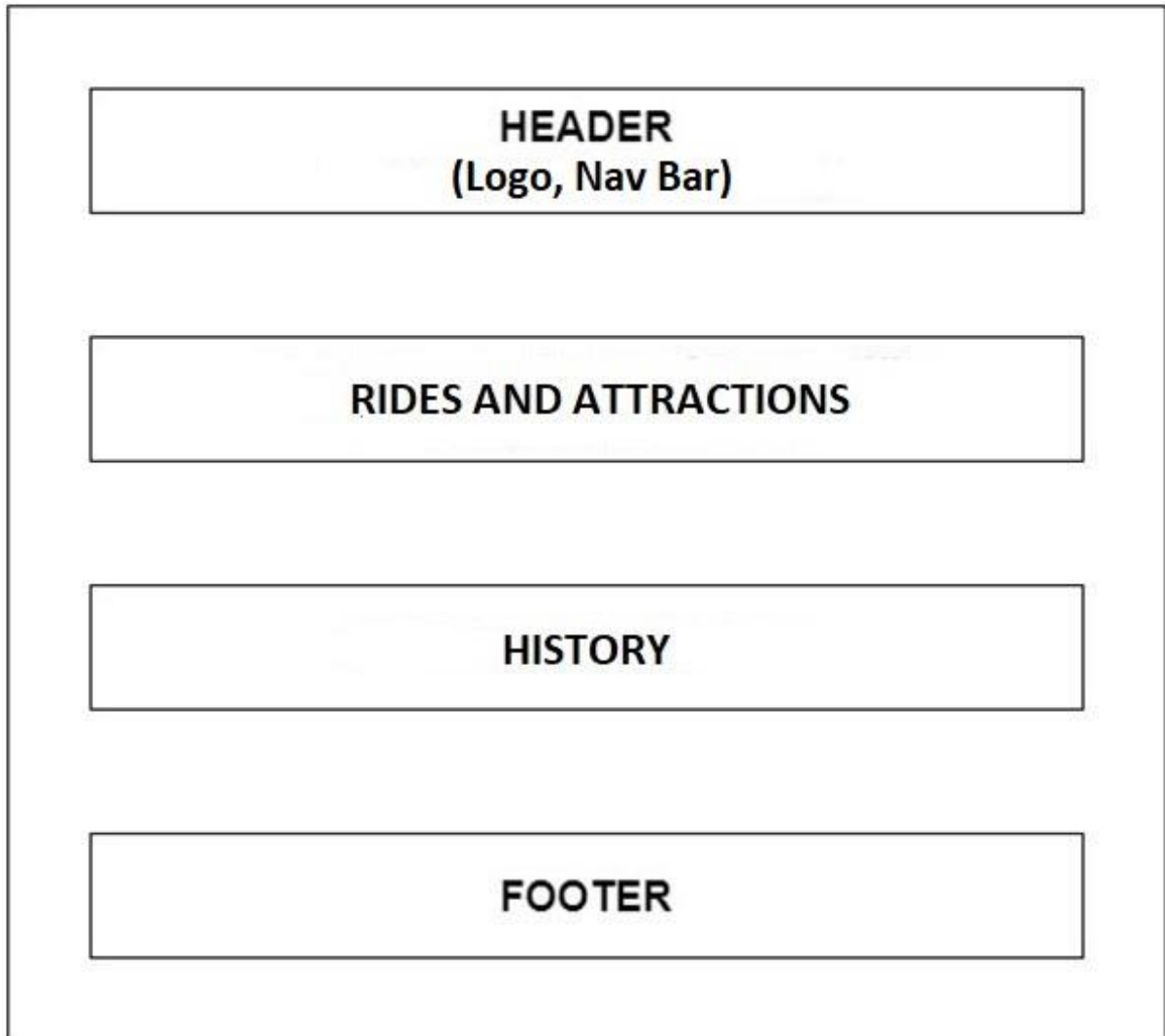


## MOCK OF THE WEB SITE

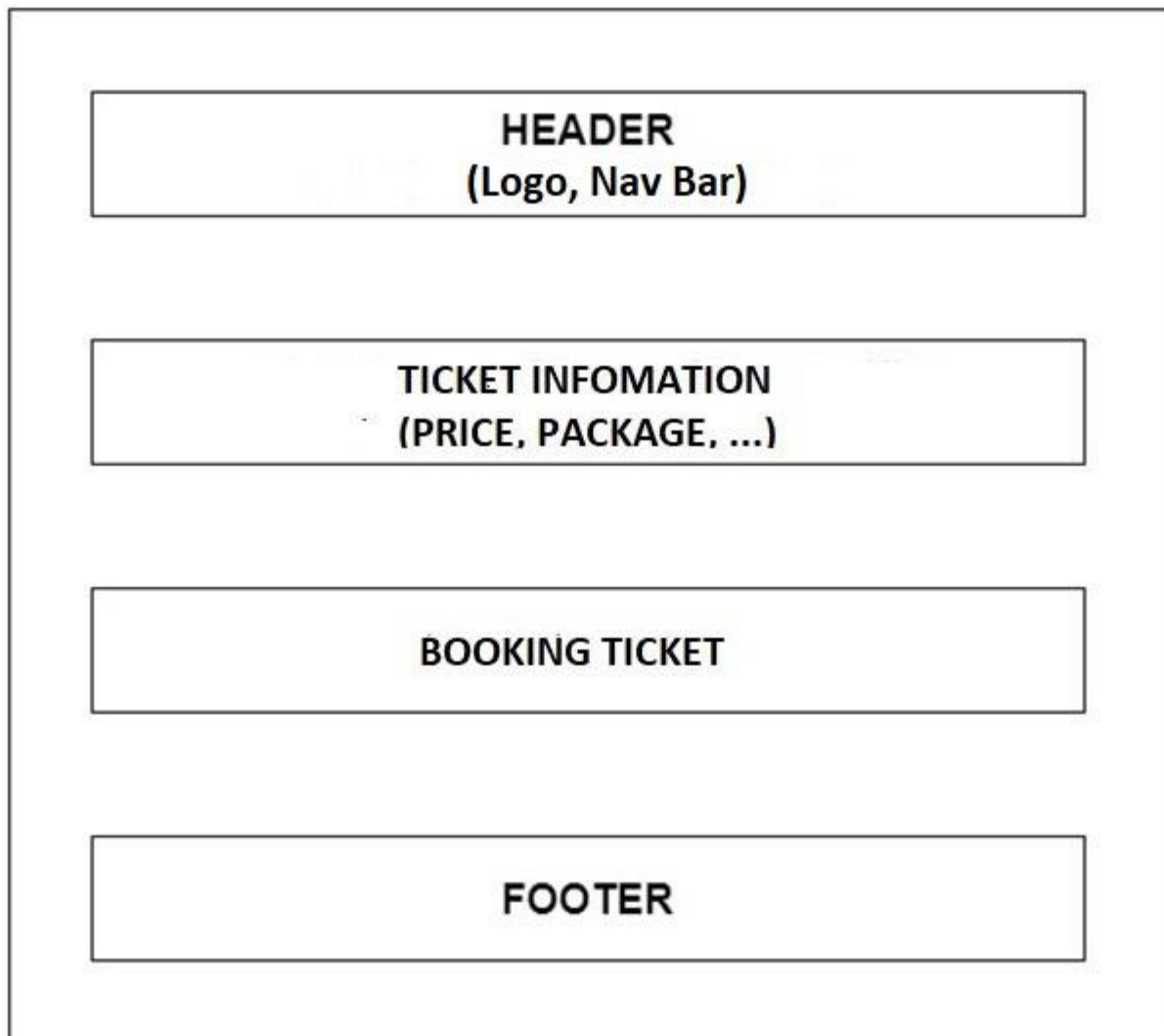
### 1. Homepage



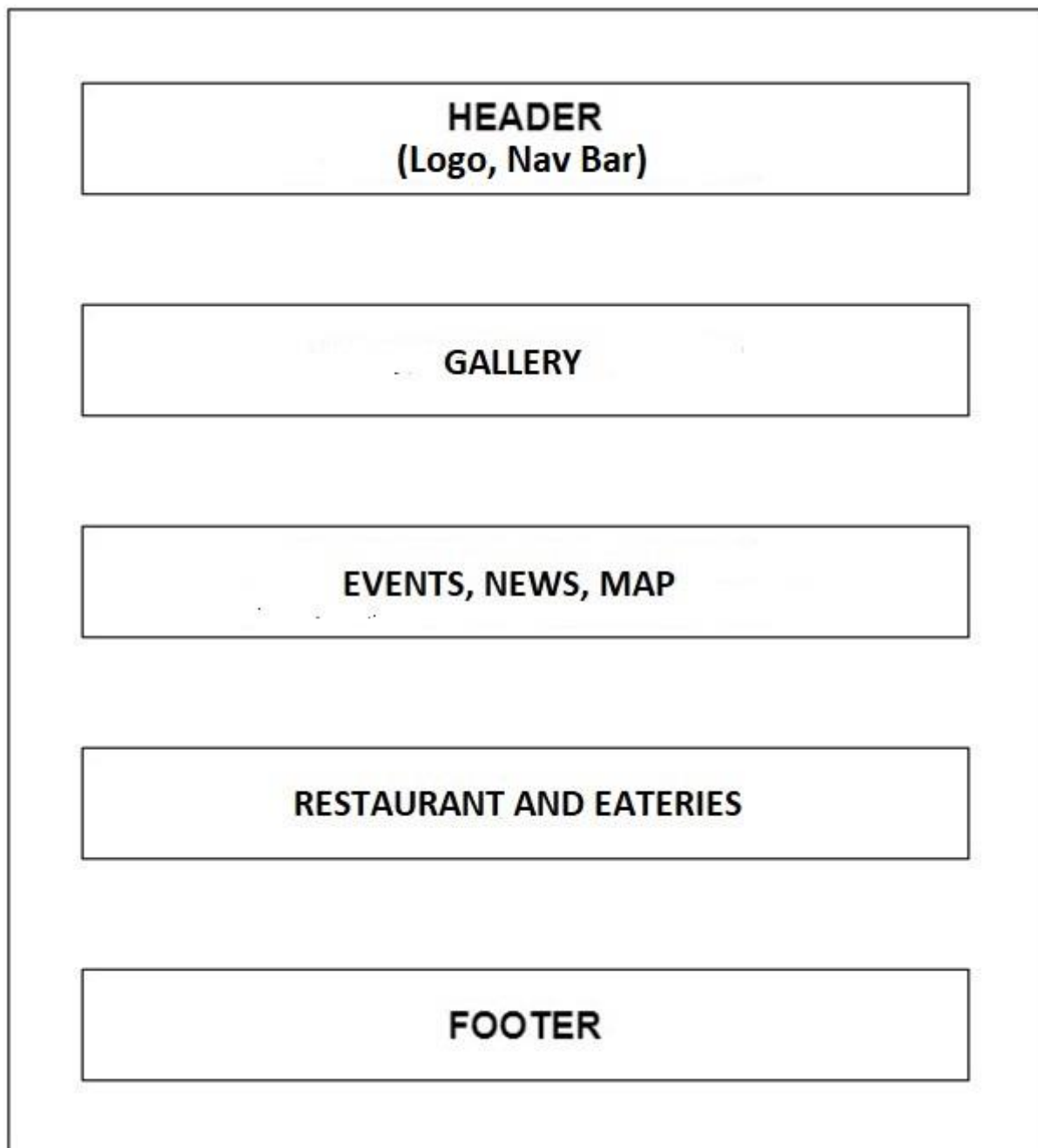
## 2. Introduce



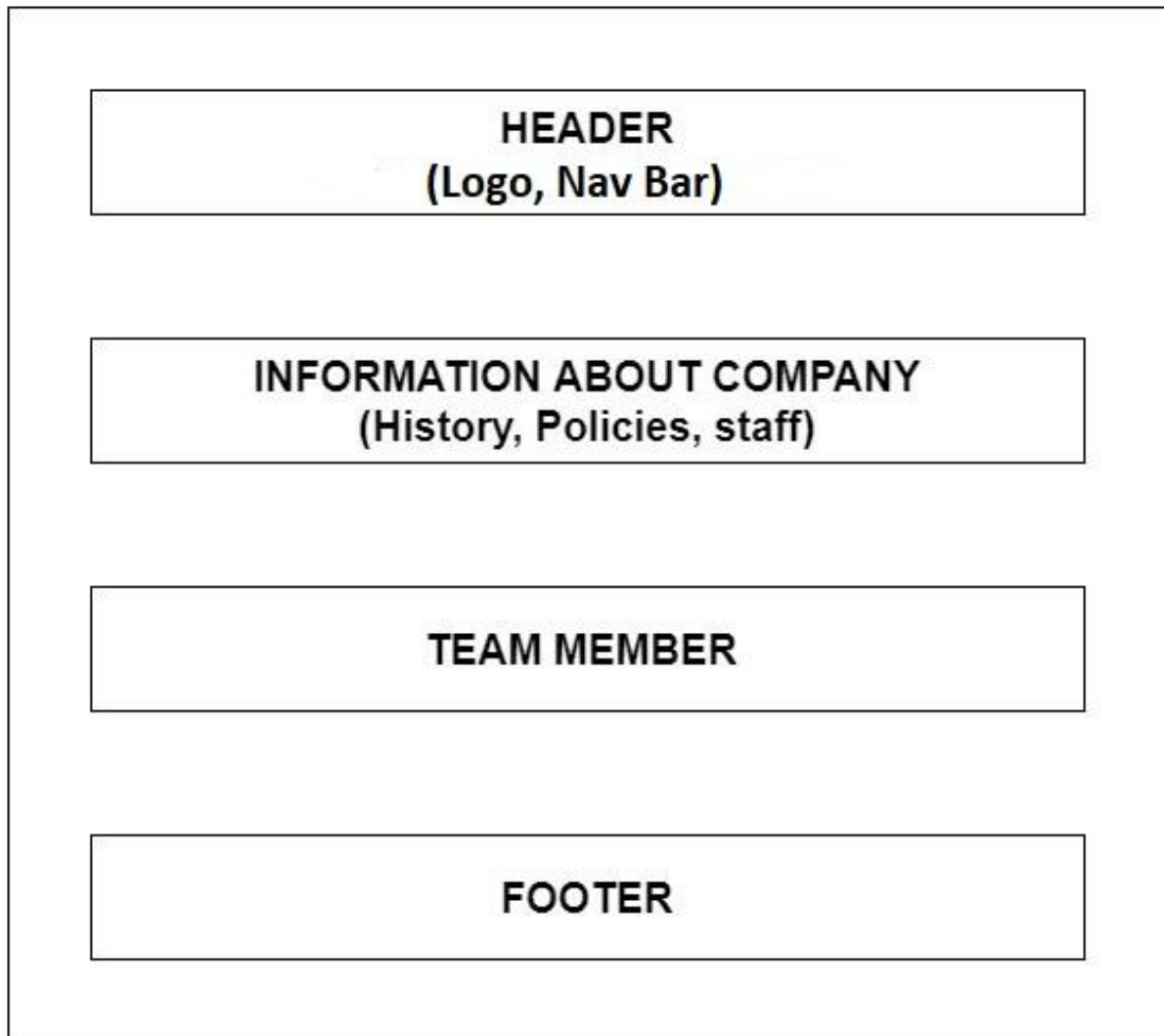
### 3. Ticket



#### 4. Service

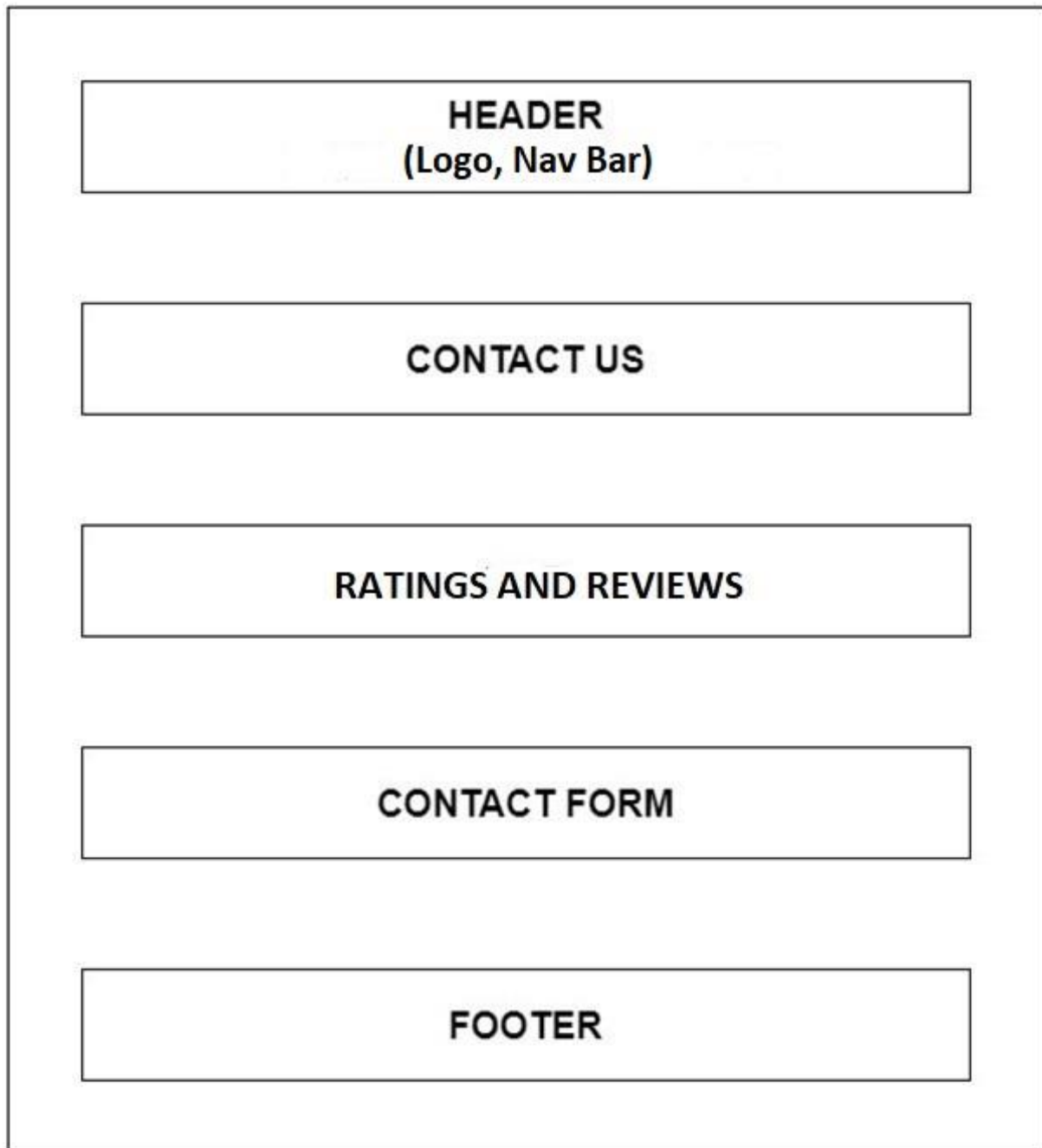


## 5. About Us





## 6. Contact Us



## **7. Sign In/ Sign Up**

**MODAL (POPUP FORM)**

**SIGN IN**

**SIGN UP**

## TASK SHEET REVIEW 2

Project Ref. No.:  eP/Advertisement Portal Management System/01		Project Title:	Activity Plan Prepared By:	Date of Preparation of Activity Plan:			
Sr. No.	Task			Actual Start Date	Actual Days	Team Mate Names	Status
1	Site Map	KeansBurg Park	Việt	20-Aug-22	2	Hợp	Completed
2	Mock of the website			20-Aug-22	2	Việt + Đức	Completed
3	Task sheet			20-Aug-22	2	Việt + Đức	Completed

Date:	
Signature of Instructor:          Ms. Le Mong Thuy	Signature of Team Leader:          Ngô Quốc Việt

# WEBSITE DESCRIPTION

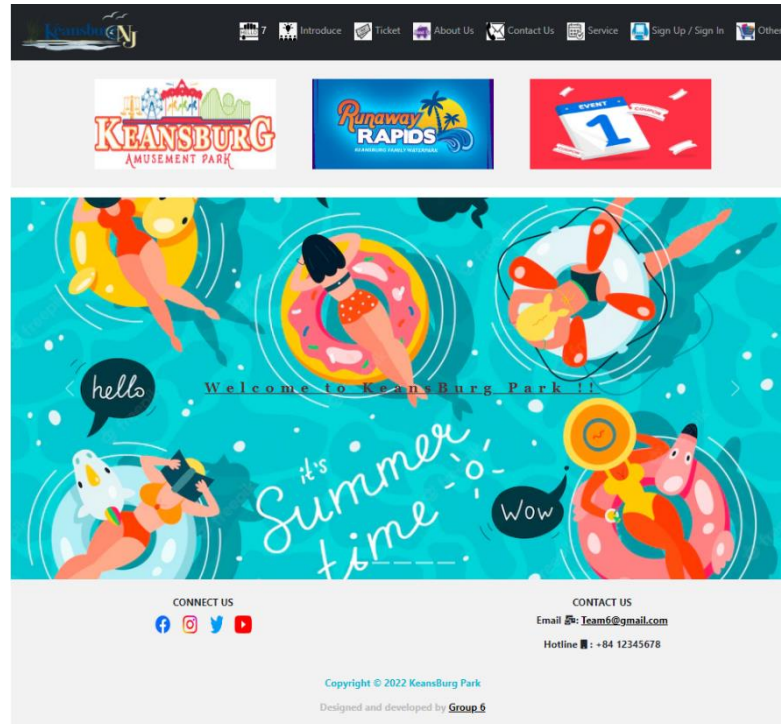
## 1. Homepage

### a) Description

Home page displays following information:

- Slide show programs.
- Short introduce.
- A welcome slide.
- Some information about the website.

### b) Screen shot



## 2. Introduce

### a) Description

This introduce page displays following information:

- History of KeanBurg Park.
- Rides and attraction.



Watch Dreams Come True at the Happiest Place.

## Rides&Attractions



### Hollowgraves Haunted Manor

Our animated ghouls and live creatures are sure creep under your skin.



### Go Karts

Go Kart will definitely be an unforgettable experience for those who love speed and adventure.



### Runaway Rapids

Runaway Rapids Waterpark with its large swimming pools and thrilling rides will make you impossible to miss.

## Beach



### Keansburg Beaches

Families have been enjoying the scenic beaches of Keansburg Amusement Park for over 100 years. Not only are our beaches FREE, but offer a beautiful summer breeze while overlooking the skyline of lower Manhattan.

- Beaches have NO lifeguards. Swim at your own risk.
- Beach fires and grilling are strictly prohibited. Police will be called and fines will assessed for violations.

- Garbage cans are provided. Please help us to keep YOUR beach clean

## History

1904

### Breaking Ground

Park founder William Gehlhaus and his associates purchase some waterfront property to build a summer resort.



1910

### Keansburg Steamboat Company

New Yorkers can now take a 50-cent roundtrip voyage from Battery Park to Keansburg's newest boardwalk & attractions.



2015

### The Summer of Fun!

You make your triumphant return to Keansburg Amusement Park & Runaway Rapids waterpark!



2017

### At New Jersey amusement park, vintage ride turns 80

One milestone birthday to celebrate as Keansburg Amusement Park opens in full



## 3. Ticket

### a) Description

The Ticket page displays following information:

- Information of ticket.
- Discount, package.
- Booking ticket.

### b) Screen shot





## Ticket Information

### Rides

Individual	<b>\$1.25*</b>
Sheet of 50 Tickets (\$42.20 + NJ sales tax)	<b>\$45*</b>
Book of 100 Ticket (\$74.09 + NJ sales tax)	<b>\$79*</b>
Book of 200 Tickets (\$139.74+ NJ sales tax)	<b>\$149*</b>

### Go Karts

Adult Track	<b>\$7.95</b>
Double Seater	<b>\$9.95</b>
Kiddie Track	<b>\$4.95</b>
Book of 4 Adult Rides	<b>\$29.95</b>
Book of 8 Adult Rides	<b>\$49.95</b>

### Waterpark

3 Hour Ticket Cash: <b>\$37</b> Credit: <b>\$38</b>
Splash Night Mon- Fri (4pm- close**) Cash <b>\$17</b> Credit: <b>\$18</b>
Splash Night Saturday, Sunday & Holidays (4pm- close*) <b>\$24</b> Credit: <b>\$25</b>

-If, in the event that Runaway Rapids closes and does NOT reopen due to rain/thunderstorms & you have NOT received your full admission time, Runaway Rapids will issue you a rain-check to come back this year (2022) for a future visit at NO cost to you

## Combo Packages

The Combination Pass is the perfect way to spend your day at Keansburg Amusement Park and Runaway Rapids. Enjoy 3 hours at Runaway Rapids plus unlimited rides! To enjoy your Combination Pass, please enter the waterpark before enjoying the amusement park.

3 Hours at Runaway Rapids plus Unlimited Rides at Keansburg Amusement Park for Cash: **\$68** Credit: **\$70\***

[Click Here for Daily Specials](#)



Valid 2022 Season 5/14/2022 - 9/30/22 (excludes Go Karts) 11am - 8pm

Grandparent's will receive a free wristband for either the Waterpark (3 hour admission) or the Amusement Park (Unlimited rides) by purchasing corresponding wristband for their grandchild (Waterpark toddler rate valid). Limit 1 grandparent per paid admission. Kids and parents will pay the prevailing Tuesday rate but their grandparents will enjoy the day on us! (Must be 55+ with valid ID) Unlimited (11am - 8pm) Kiddie & Family Rides Bracelet (Amusement Only)

**\$24/person**

Unlimited (11am-8pm) Kiddie, Family & Thrill Rides Bracelet (Amusement Only)

**\$32/person**

Prices includes NJ Amusement Park Sales Tax



Valid 2022 Season 5/6/2022 - 10/17/22 (excludes Go Karts)

Friday Night Spring Madness (Amusement Park) 5pm-10:30pm

**\$20/person**

Valid 2022 Season 6/24/2022 - 9/9/22 (excludes Go Karts)

Friday Night Summer Madness (Amusement Park) 5pm-10:30

**\$24/person**

Prices includes NJ Amusement Park Sales Tax



"There will be NO online ticket sales for 2022 season. All tickets for amusement park and waterpark must be purchased in-person at any of the park ticketbooths. Thank you!"



\$45.60

Add To Cart



\$37.49

Add To Cart



#### 4. About Us

##### a) Description


The About us page displays following information:

- Team member information.

##### b) Screen shot



## PROJECT: KEANSBURG PARK



Name: Lương Thanh Hợp  
Student Id: Student1381858  
Class: T2205.M0  
Area: FPT-Aptech HCM



Name: Ngô Quốc Việt  
Student Id: Student1381856  
Class: T2205.M0  
Area: FPT-Aptech HCM



Name: Phí Quang Đức  
Student Id: Student1385146  
Class: T2205.M0  
Area: FPT-Aptech HCM

## 5. Contact Us

### a) Description

This page displays contact information: location, telephone number, email, a quick contact form for customer, ratings and reviews of customer for us.

### b) Screen shot

## Contact Us

Contact For Any Question

**Address**  
590 CMT8, Ward 11, District 3, HCM City

**Hotline**  
+84 12345678

**Email Us**  
Team6@gmail.com




Send Message

## 6. Service

### a) Description

- This page displays information: Gallery, events, park map, restaurant and eateries.
- User can look for our services in this page.

### b) Screen shot



## Events, News



### Mermaid Mondays @ Runaway Rapids

Yes, mermaids do exist! This is your chance to swim with a live mermaid!

**Most Mondays from 6/27- 8/29**

Call our ticket booth for more information.

### Fireworks Show

Celebrate America's Birthday with FIREWORKS. Keansburg Amusement Park & Runaway Rapids will light up Friday July 1st with our BIGGEST show ever! Spend the day at Keansburg Amusement Park & Runaway Rapids and cap it off with one of the most beautiful fireworks display on the Jersey Shore! Free entry!

**1st July Night**



### Jeep Jam & Truck Show 2022

Space is Limited 250 Street spots Available Parking lot parking available for spectators as well. PayPal confirmation must be on registration form!

**Family fun Jeep & Truck Show REGISTRATION IS OPEN!!**

**June 18 2022 2pm to 6pm**

Call us for more information !!!

### Bark in the Waterpark 2022

**Sunday, September 11th 2022 4pm-6pm**

Guests can register to bring their dogs to play in the splash areas in the park. A portion of the proceeds will be donated to the Monmouth County SPCA. Link for tickets coming soon!



## Park Map







**Heidelberg – Now Open!!** Established in 1934, enjoy one of Keansburg Amusement Park's oldest eateries! Famed hot dogs are again available along with German beer!

**Flavor Burst** offers a variety of premium flavors from which to choose. The intrigue will capture your attention and the flavor that will bring you back for more.



### Gallery



## 7. Login/ Register

### a) Description


- User can login account to do something like booking ticket.
- User can register account if do not have it.

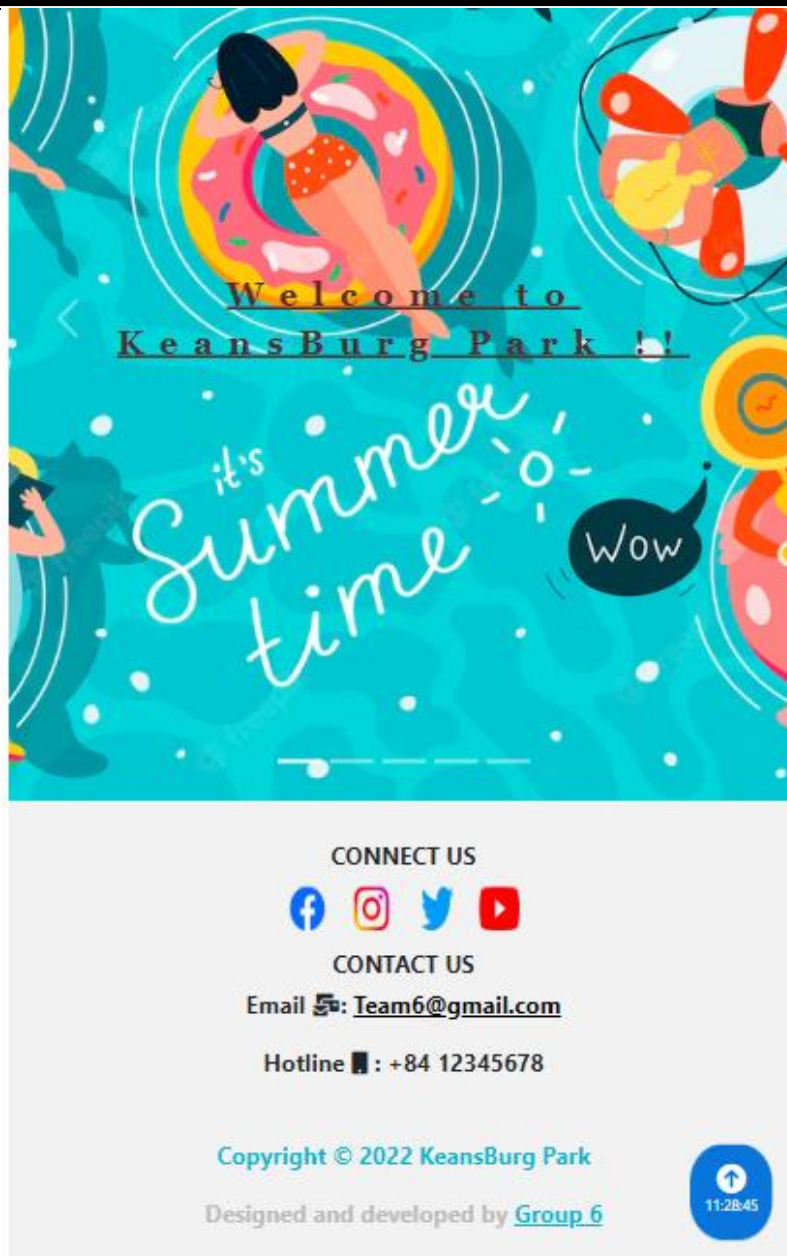
### b) Screen shot



## RESPONSIVE

The page has responsive feature for small screen device such as smart phone, tablet, etc.





## JAVASCRIPT DESCRIPTION

### 1. Slider Javascript

#### a) Description

This script used slick package (carousel) to display the products on the website.

#### b) Screen shot



```

1  <!-- Carousel -->
2  <div id="demo" class="carousel slide" data-bs-ride="carousel">
3
4      <!-- Indicators/dots -->
5      <div class="carousel-indicators">
6          <button type="button" data-bs-target="#demo" data-bs-slide-to="0"
              class="active"></button>
7          <button type="button" data-bs-target="#demo"
              data-bs-slide-to="1"></button>
8          <button type="button" data-bs-target="#demo"
              data-bs-slide-to="2"></button>
9          <button type="button" data-bs-target="#demo"
              data-bs-slide-to="3"></button>
10         <button type="button" data-bs-target="#demo"
              data-bs-slide-to="4"></button>
11     </div>
12     <!-- The slideshow/carousel -->
13     <div class="carousel-inner">
14         <div class="carousel-item home1 active">
15             <a href="#!introduce" class="banner-tittle tittle1">Welcome to
                KeansBurg Park !!</a>
16         </div>
17         <div class="carousel-item home2">
18             <a href="#!ticket" class="banner-tittle tittle2">Order Ticket
                And Join With Us !!</a>
19         </div>
20         <div class="carousel-item home3">
21             <a href="#!runaway" class="banner-tittle tittle3">Lots of
                Games Waiting for You to Discover !!</a>

```

```

22         </div>
23         <div class="carousel-item home4">
24             <a href="#!service" class="banner-tittle tittle4">Many
                exciting game shows, delicious food and restaurants</a>
25         </div>
26         <div class="carousel-item home5">
27             <a href="#!contactus" class="banner-tittle tittle5">Hope You
                Enjoy and Have A Great Holidays !!<br> Contact Us For More
                Infomation.</a>
28         </div>
29     </div>
30     <!-- Left and right controls/icons -->
31     <button class="carousel-control-prev" type="button"
        data-bs-target="#demo" data-bs-slide="prev">
32         <span class="carousel-control-prev-icon"></span>
33     </button>
34     <button class="carousel-control-next" type="button"
        data-bs-target="#demo" data-bs-slide="next">
35         <span class="carousel-control-next-icon"></span>
36     </button>
37 </div>

```

## 2. Order Ticket Javascript

### a) Description

This script is used to filter, order ticket.

### b) Screen shot

```

129 //order ticket
130 //dinh nghĩa biến ds o pham vi ung dung a
131 app.run(function ($rootScope, $http) {
132
133     $http.get("pizza.json").then(function (response) {
134         $rootScope.menu = response.data.menu;
135         console.log($rootScope.menu);
136     });
137
138     $rootScope.cart = [];
139     $rootScope.total = 0;
140
141 });
142
143
144 app.controller("productControl", function ($scope, $rootScope) {
145     $scope.addCart = function (id) {
146         var item = $rootScope.menu[id];
147
148         for (var i = 0; i < $rootScope.cart.length; ++i) {
149             if ($rootScope.cart[i].id == id) {
150                 $rootScope.cart[i].qty++;
151                 $rootScope.total += $rootScope.cart[i].price
152                 return;
153             }
154         }
155         var newEle = {
156             "id": id,
157             "name": item.name,
158             "price": item.price,

```

```

158         "price": item.price,
159         "qty": 1
160     }
161     $rootScope.total += item.price
162     $rootScope.cart.push(newEle);
163     console.log($rootScope.cart)
164 }
165 $scope.show = function (id) {
166     console.log("ma: " + id);
167
168     let data = $rootScope.menu;
169     let product = data.find(v => v.id == id);
170
171     $scope.name = product.name;
172     $scope.price = product.price;
173     $scope.description = product.description;
174     $scope.image = product.image;
175     console.log(product);
176 }
177 }
178 });
179
180 app.controller("cartControl", function ($scope, $rootScope) {
181
182     $scope.isShow = false;
183     $scope.removeAll = function () {
184         $rootScope.total = 0
185         $rootScope.cart = [];
186     }
187

```



```

188  ✓    $scope.checkout = function () {
189  ✓        if ($rootScope.cart.length > 0) {
190          $scope.isShow = true;
191        }
192  ✓    else {
193        $scope.isShow = false;
194    }
195  }
196
197  ✓    $scope.thank = function () {
198        alert("Thanks for your order !");
199        $scope.isShow = false;
200        $rootScope.total = 0
201        $rootScope.cart = [];
202    }
203  });
204

```

### 3. Single Page Application Javascript

#### a) Description

- This script is used to build SPA website .

#### b) Screen shot

```

22  <body ng-app="myAPP">
23      <!-- Top up button -->
24      <button onclick="topFunction()" id="top-up-btn" title="Top Up"
25          style="font-size: 20px;"></span>
26      <p id="timingbottom" style="color: white ;"></p>
27      </button>
28      <!-- header -->
29  > <header class="container"> ...
83  </header>
84  <div>
85      <section class="container">
86          <div ng-view></div>
87      </section>
88  </div>

```

```

1  var app = angular.module("myAPP", ["ngRoute"]);
2  app.config(function ($routeProvider) {
3      $routeProvider
4          .when("/", {
5              templateUrl: "homepage.html"
6          })
7          .when("/service", {
8              templateUrl: "service.html"
9          })
10         .when("/signupin", {
11             templateUrl: "signup-in.html"
12         })
13         .when("/contactus", {
14             templateUrl: "contactus.html"
15         })
16         .when("/aboutus", {
17             templateUrl: "aboutus.html"
18         })
19         .when("/introduce", {
20             templateUrl: "introduce.html"
21         })
22         .when("/go-karts", {
23             templateUrl: "go_karts.html"
24         })

```

```

25  ✓         .when("/hollograves", {
26             templateUrl: "hollograves.html"
27         })
28  ✓         .when("/runaway", {
29             templateUrl: "runaway_rapids.html"
30         })
31  ✓         .when("/discounts", {
32             templateUrl: "Discounts.html"
33         })
34  ✓         .when("/ticket", {
35             templateUrl: "ticket.html"
36         })
37  ✓         .when("/buyticket", {
38             templateUrl: "buyticket.html"
39         })
40  ✓         .when("/cart", {
41             templateUrl: "cart.html"
42         });
43
44  });

```

#### 4. Top up button and time on button Javascript

##### a) Description

This script is used to scroll to top the page.

This script is display current time.

##### b) Screen shot

```

205  ∨ //top-up-btn
206    // Get the button
207    let mybutton = document.getElementById("top-up-btn");
208
209    // When the user scrolls down 10px from the top of the document, show the button
210    window.onscroll = function () { scrollFunction() };
211
212  ∨ function scrollFunction() {
213  ∨      if (document.body.scrollTop > 10 || document.documentElement.scrollTop > 10) {
214          mybutton.style.display = "block";
215  ∨      } else {
216          mybutton.style.display = "none";
217      }
218  }
219
220    // When the user clicks on the button, scroll to the top of the document
221  ∨ function topFunction() {
222      document.body.scrollTop = 0;
223      document.documentElement.scrollTop = 0;
224  }
225

```

```

226    //time on scroll btn
227    setInterval(myTimer, 1000);
228
229    function myTimer() {
230        const d = new Date();
231        document.getElementById("timingbottom").innerHTML = d.toLocaleTimeString();
232    }
233

```

#### 5. Count Visitor Javascript

##### a) Description

This script is used to count the visitor on page.

##### b) Screen shot

```

40      <li class="nav-item">
41          <a class="nav-link"><span class="website-counter " style="color:
43              ■ #fff;"></span></a>
44      </li>

```

```

234 //count visitor
235 var counterContainer = document.querySelector(".website-counter");
236 var resetButton = document.querySelector("#reset");
237 var visitCount = localStorage.getItem("page_view");
238
239 if (visitCount) {
240     visitCount = Number(visitCount) + 1;
241     localStorage.setItem("page_view", visitCount);
242 } else {
243     visitCount = 1;
244     localStorage.setItem("page_view", 1);
245 }
246 counterContainer.innerHTML = visitCount;

```

## 6. List Json AngularJS

### a) Description

This script is used to show list of ticket by AJ.

### b) Sreen shot

```

70 <div class="container" ng-controller="productControl">
71     <div class="row">
72         <div ng-repeat="item in menu" class="col-sm-12 col-md-6 item"
73             ng-click=show(item.id) data-toggle="modal" data-target="#myModal" data-aos="fade-left" >
74
75              <br> <br>
76             <strong> {{item.price|currency}} </strong>
77             <br>
78             <input type="button" value="Add To Cart" ng-click="addCart($index)" class="btn
79                 btn-success"> <br><br>
80         </div>
81     </div>

```

```

82 <!-- Modal -->
83 <div class="modal fade" id="myModal" role="dialog">
84   <div class="modal-dialog">
85     <!-- Modal content-->
86     <div class="modal-content">
87       <div class="modal-header">
88       </div>
89       <div class="modal-body">
90         <div class="row">
91           <div class="col-md-6">
92             <div class="imgs-zoom-area"></div>
94           </div>
95           <div class="col-md-6">
96             <h3 class="text-black-1">Product Name: {{name}} </h3>
97
98             <h6 class="brand-name-2">Product Price : {{price}}</h6>
99
100            <div role="tabpanel" class="tab-pane active" id="description">
101              <p>{{description}}.</p>
102            </div>
103          </div>
104        </div>
105      </div>
106      <div class="modal-footer">
107        <button type="button" class="btn btn-default" data-dismiss="modal">Close</button>
108      </div>
109    </div>
110  </div>
111 </div>

```

```

1 {
2   "menu": [
3     {
4       "id": 0,
5       "name": "Keansburg Amusement Park 50 Ticket Sheet",
6       "description": "**Price includes NJ Sales Tax. $6.95 shipping & handling. Allow 10 day for
7       delivery.",
8       "price": 45.60,
9       "image": "50ticket1.png"
10    },
11    {
12      "id": 1,
13      "name": "Runaway Rapids - 3 Hour Admission",
14      "description": "Limit of 25 tickets per order. $6.95 shipping & handling. Allow 10 day for
15      delivery.",
16      "price": 37.49,
17      "image": "runaway.png"
18    },
19    {
20      "id": 2,
21      "name": "Keansburg Amusement Park 100 Ticket book",
22      "description": "**Price includes NJ Sales Tax. $6.95 shipping & handling. Allow 10 day for
23      delivery.",
24      "price": 79.56,
25      "image": "100ticketbook.png"
26    }
27  ]
28 }

```

```

24  {
25      "id": 3,
26      "name": "Keansburg Amusement Park 200 Ticket book",
27      "description": "*Price includes NJ Sales Tax. $6.95 shipping & handling. Allow 10 day for delivery.",
28      "price": 149.50,
29      "image": "200ticketbook.png"
30  }
31  ]
32  }

```

## 7. Create Account/Sign-in Javascript

### a) Description

This script used for member registration and login in the website.

### b) Screen shot

```

76  <div class="container-hop background-signup">
77  <div class="row">
78  <div class="col-xs-12 col-sm-12 col-md-6 col-lg-6 login-css" data-aos="fade-up">
79  <form id="login" class="login-form" onsubmit="return f1()">...
89  </form>
90  </div>
91  <div class="col-xs-12 col-sm-12 col-md-6 col-lg-6 register-css" data-aos="fade-up">
92  <form id="register" class="login-form" onsubmit="return f2()">...
112 </form>
113 </div>
114 </div>
115 </div>

```

```

66  //java login
67  function f1() {
68
69      let uid = document.getElementById("username1").value.trim();
70
71      if (uid.length == 0) {
72          alert("Username cannot be blank, please do again !");
73          document.getElementById("username1").focus();
74          return false;
75      }
76      alert("Logged in successfully!");
77  }

```

```

79  //java register
80  ✓ function f2() {
81
82      let uid = document.getElementById("username").value.trim();
83
84  ✓  if (uid.length == 0) {
85      alert("Username cannot be blank, Please re-enter !");
86      document.getElementById("username").focus();
87      return false;
88  }
89  let pass = document.getElementById("pass").value.trim();
90  let pass2 = document.getElementById("pass2").value.trim();
91  ✓  if (pass != pass2) {
92      alert("Password and Retype Password do not match!");
93      document.getElementById("pass").focus();
94      return false;
95  }
96  alert("Thanks for your register!");
97  }

```

## TASK SHEET REVIEW 3

Project Ref. No.:		Project Title:	Activity Plan Prepared By:	Date of Preparation of Activity Plan:			
eP/Advertisement Portal Management System/01				Actual Start Date	Actual Days	Team Mate Names	Status
Sr. No.	Task	KeansBurg Park	Việt	Actual Start Date	Actual Days	Team Mate Names	Status
1	Index Page			31-Aug-22	8	Việt	Completed
2	Home Page			9-Sep-22	2	Việt	Completed
3	Introduce			31-Aug-22	3	Đức	Completed
4	Ticket			5-Sep-22	5	Đức	Completed
5	About Us			31-Aug-22	2	Hợp	Completed
6	Contact Us			4-Sep-22	2	Hợp	Completed
7	Service			10-Sep-22	4	Việt	Completed

