

My Finance Dashboard

₹ 2M 78% 22% ₹ 325.5K

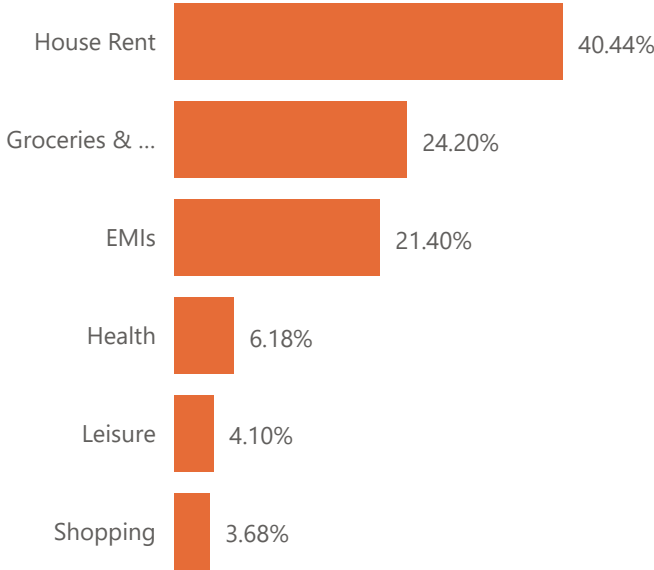
Income Expense % Savings % Total Savings

All Time

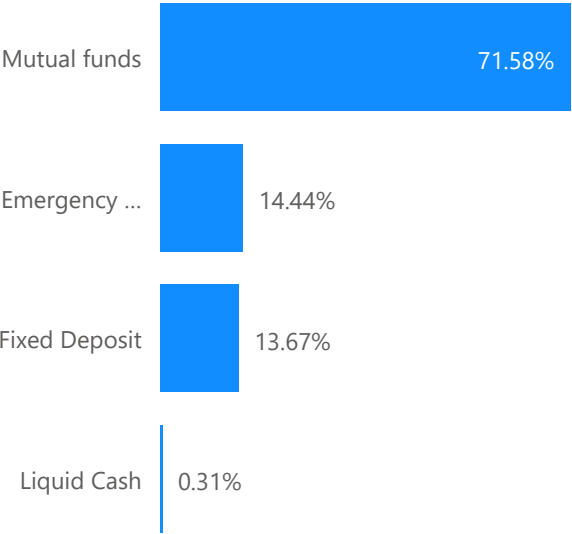
₹ 2M 78% 22% ₹ 325.5K

Income Expense % Savings % Total Savings

Where / How I Spend ?

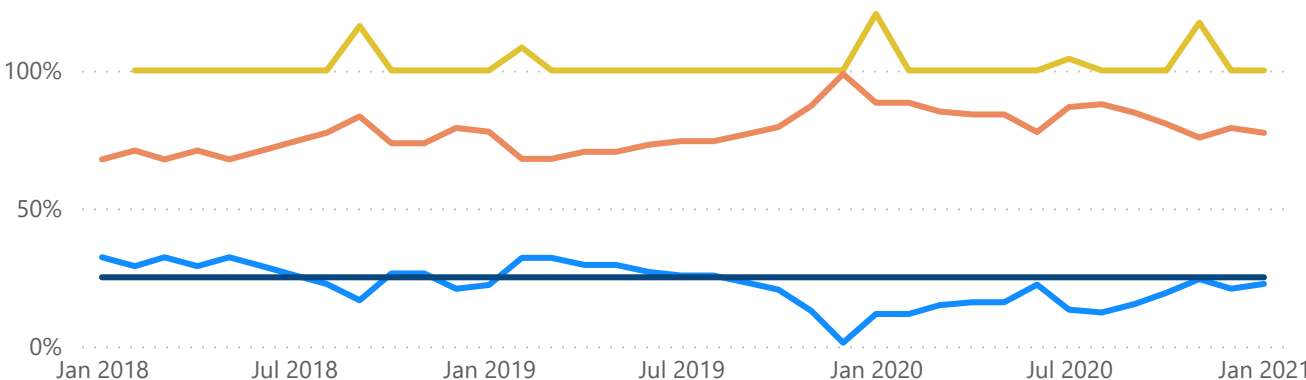


Where / How I Save?



How Do I Spend / Save according to my Earnings

● Income change MoM % ● Expense % ● Savings % ● Savings target

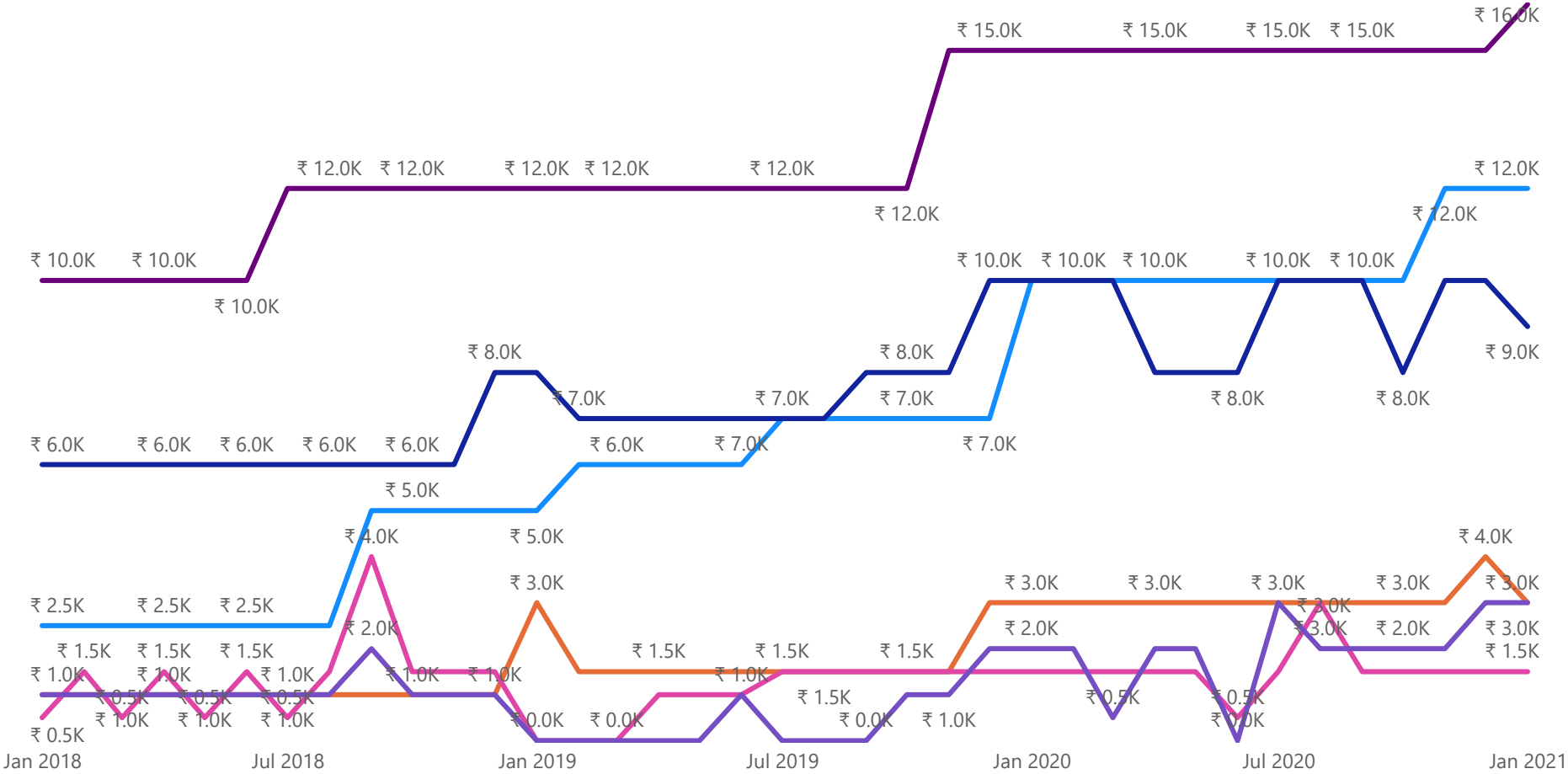


Detailed Statement

Type	2018	2019	2020	2021	Total
<input type="checkbox"/> Income	₹ 392,000	₹ 465,000	₹ 593,000	₹ 57,500	₹ 1,507,500
Salary	₹ 380,000	₹ 420,000	₹ 533,000	₹ 51,500	₹ 1,384,500
Source 2	₹ 12,000	₹ 45,000	₹ 60,000	₹ 6,000	₹ 123,000
<input type="checkbox"/> Savings	₹ 104,500	₹ 109,000	₹ 99,000	₹ 13,000	₹ 325,500
Emergency Fund	₹ 20,000	₹ 15,000	₹ 9,000	₹ 3,000	₹ 47,000
Fixed Deposit	₹ 18,000	₹ 13,000	₹ 11,000	₹ 2,500	₹ 44,500
Liquid Cash	₹ 4,500	₹ 4,000	7,000 -₹	500 -₹	₹ 1,000
Mutual funds	₹ 62,000	₹ 77,000	₹ 86,000	₹ 8,000	₹ 233,000
<input type="checkbox"/> Expense	₹ 287,500	₹ 356,000	₹ 494,000	₹ 44,500	₹ 1,182,000
EMIs	₹ 40,000	₹ 77,000	₹ 124,000	₹ 12,000	₹ 253,000
Groceries & Food	₹ 74,000	₹ 91,000	₹ 112,000	₹ 9,000	₹ 286,000
Health	₹ 12,000	₹ 21,000	₹ 37,000	₹ 3,000	₹ 73,000
House Rent	₹ 132,000	₹ 150,000	₹ 180,000	₹ 16,000	₹ 478,000
Leisure	₹ 16,500	₹ 12,000	₹ 18,500	₹ 1,500	₹ 48,500
Shopping	₹ 13,000	₹ 5,000	₹ 22,500	₹ 3,000	₹ 43,500
Total	₹ 784,000	₹ 930,000	₹ 1,186,000	₹ 115,000	₹ 3,015,000

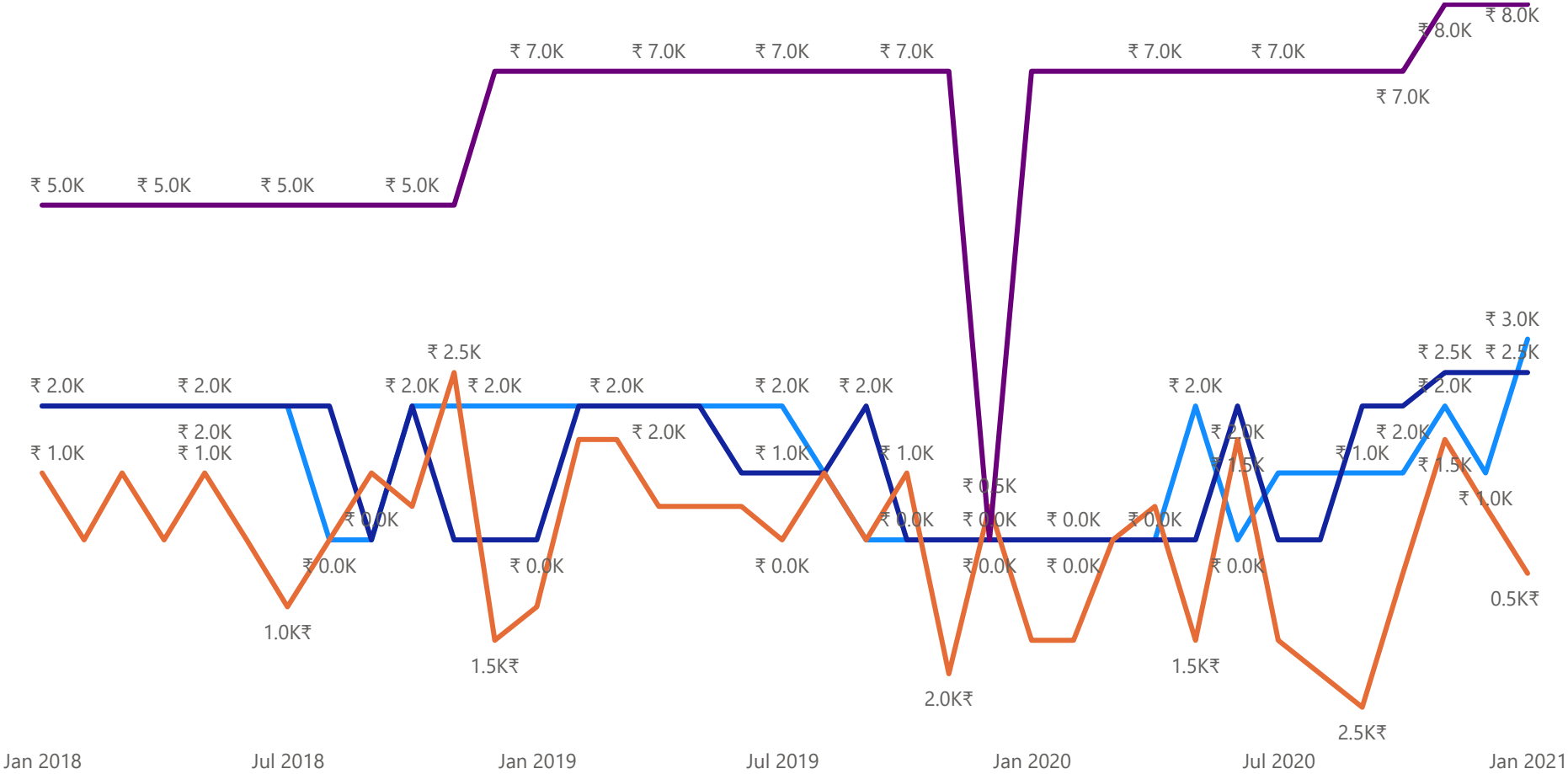
Total Expense by Date and Component

Component EMI's Groceries & Food Health House Rent Leisure Shopping

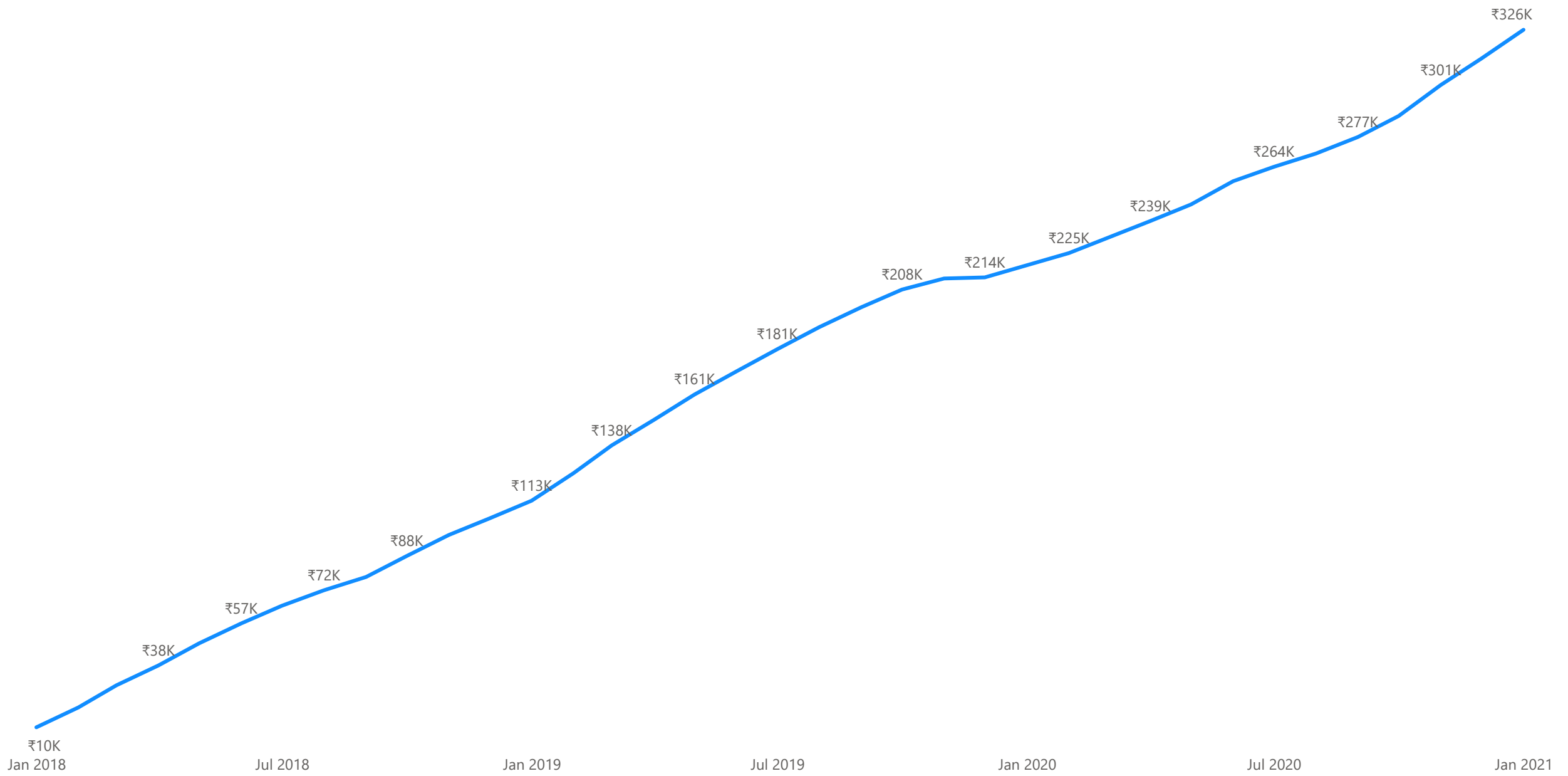


Total Savings by Date and Component

Component Emergency Fund Fixed Deposit Liquid Cash Mutual funds



Cumulative Savings



● Total Income ● Total Expense ● Savings %

