

# \$26.63M

Revenue

# \$106.4

Average of adr

# 331.78K

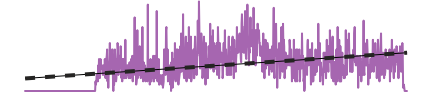
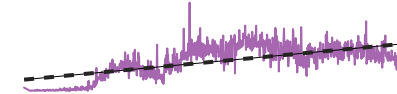
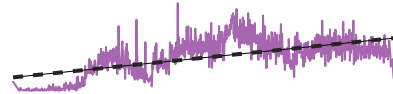
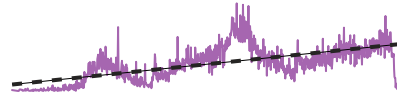
Total nights

# 25.95 %

Average of Discount

# 7532

Car spaces



Reservation status date

02/01/2018

14/09/2020

Country

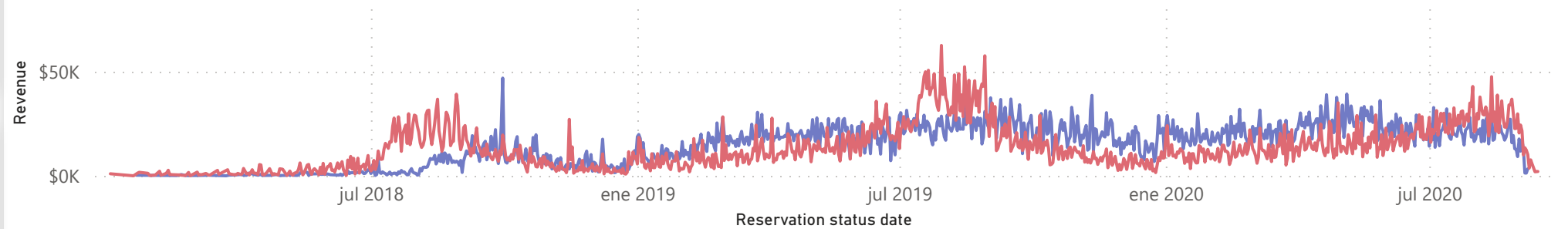
All

Hotel

All

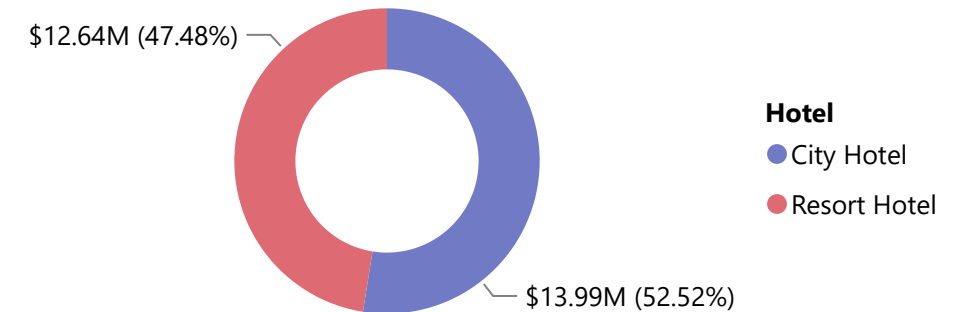
## Revenue by Reservation status date and Hotel

Hotel ● City Hotel ● Resort Hotel



Year	Revenue	Car spaces	Parcking percentage
<b>2018</b>	<b>\$3,723,784.2635</b>	<b>1283</b>	<b>2.49 %</b>
City Hotel	\$1,338,676.755	185	0.95 %
Resort Hotel	\$2,385,107.5085	1098	3.44 %
<b>2019</b>	<b>\$13,011,749.1795</b>	<b>4001</b>	<b>2.34 %</b>
City Hotel	\$7,186,466.3575	1186	1.29 %
Resort Hotel	\$5,825,282.822	2815	3.58 %
<b>2020</b>	<b>\$9,896,101.3045</b>	<b>2248</b>	<b>2.05 %</b>
City Hotel	\$5,462,240.5365	532	0.88 %
Resort Hotel	\$4,433,860.768	1716	3.51 %
<b>Total</b>	<b>\$26,631,634.7475</b>	<b>7532</b>	<b>2.27 %</b>

## Revenue by Hotel



Calculation of revenue, average daily rate, booking nights, discount and number of car spaces in two different hotels over two years.