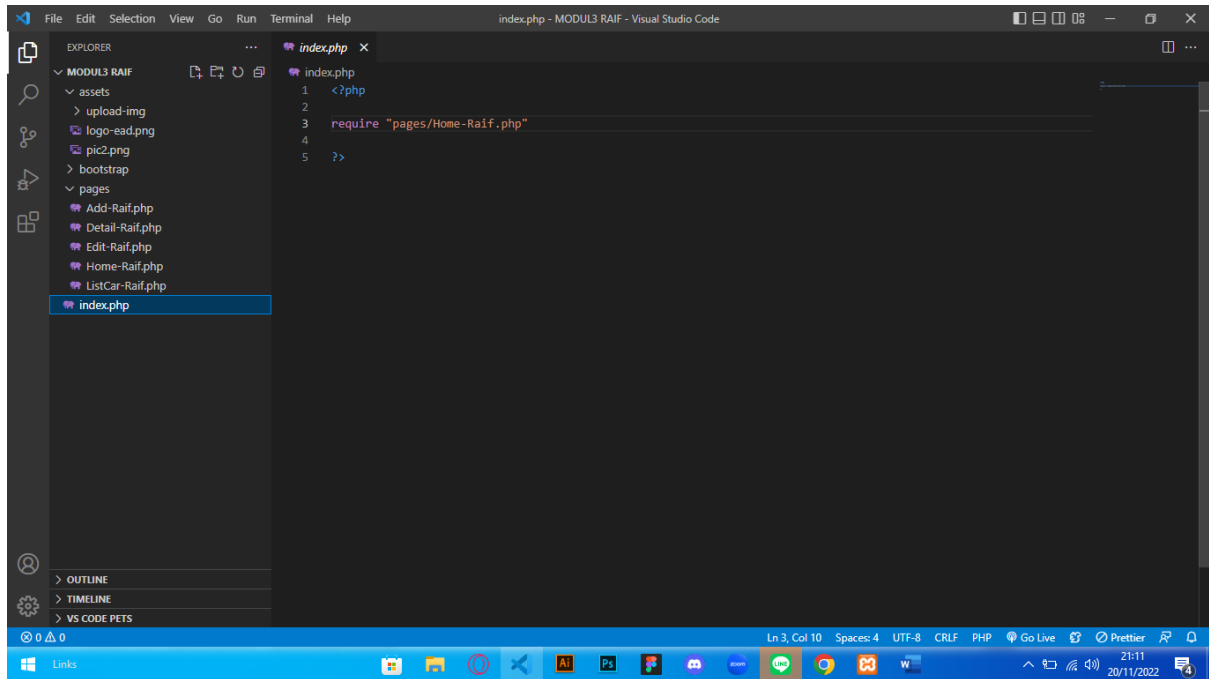


RAIF FAWWAZDZAKY

1202200054

SI4407

Index.php

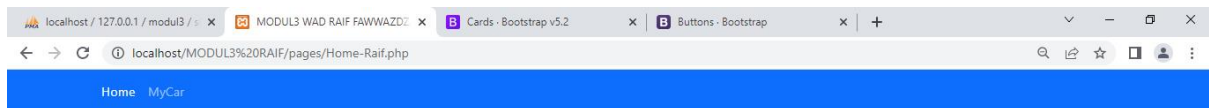


The screenshot shows the Visual Studio Code interface with the 'index.php' file open in the editor. The Explorer sidebar on the left shows the project structure for 'MODUL3 RAIF', including folders for 'assets' and 'pages', and a list of PHP files. The editor window displays the following code:

```
1 <?php
2
3 require "pages/Home-Raif.php"
4
5 ?>
```

The status bar at the bottom indicates the current line and column (Ln 3, Col 10) and the file encoding (UTF-8).

Home-Raif.php



**Selamat Datang Di Show
Room Raif**

best car for everybody!

MyCar



Raif Fawwazdzaky_1202200054



```
1 <?php
2 $connect = mysqli_connect("localhost","root","","modul3");
3 ?>
4
5 <!DOCTYPE html>
6 <html lang="en">
7 <head>
8     <meta charset="UTF-8">
9     <meta http-equiv="X-UA-Compatible" content="IE=edge">
10    <meta name="viewport" content="width=device-width, initial-scale=1.0">
11    <title>MODUL3 WAD RAIF FAMMAZDZAKY</title>
12
13    <link rel="stylesheet" href="../bootstrap/css/bootstrap.css">
14    <link rel="stylesheet" href="../bootstrap/css/bootstrap.min.css">
15    <link rel="stylesheet" href="../bootstrap/css/style.css">
16    <link rel="stylesheet" href="https://cdnjs.cloudflare.com/ajax/libs/font-awesome/6.2.0/css/all.min.css">
17 </head>
18 <body>
19 <!-- navbar -->
20 <nav class="navbar navbar-expand-lg navbar-dark bg-primary">
21     <div class="container">
22         <button class="navbar-toggler" type="button" data-bs-toggle="collapse" data-bs-target="#navbarNavAltMarkup">
23             <span class="navbar-toggler-icon"></span>
24         </button>
25         <div class="collapse navbar-collapse" id="navbarNavAltMarkup">
26             <div class="navbar-nav">
27                 <a class="nav-link active" aria-current="page" href="Home-Raif.php">Home</a>
28                 <a class="nav-link" href="Add-Raif.php">MyCar</a>
29             </div>
30         </div>
31     </nav>
32 </body>
33 </html>
```

```
32 </nav>
33 <!-- navbar akhir -->
34
35 <div class="container" style="margin-top:125px;">
36     <div class="row align-items-center">
37         <div class="col-5">
38             <h1>Selamat Datang Di Show Room Raif</h1>
39             <p>best car for everybody!</p>
40             <button type="button" class="btn btn-primary">MyCar</button>
41             <div class="row align-item-center mt-4">
42                 <div class="col-sm-3">
43                     
44                 </div>
45                 <div class="col-sm-8 mt-1" style="">
46                     <p style="font-size:13px;">Raif Fawwazdzaky_1202200054</p>
47                 </div>
48             </div>
49         </div>
50         <div class="col-6">
51             
52         </div>
53     </div>
54 </div>
55
56 </body>
57 </html>
```

Add-Raif.php

Tambah Mobil

Tambah Mobil Baru Anda ke List Show Room

Nama Mobil

Silahkan masukan nama mobilmu!

Nama Pemilik

Silahkan masukan namamu!

Merk

Silahkan masukan nama merkmu!

Tanggal Beli

dd/mm/yyyy

Deskripsi

Contoh: Mobil ini adalah yang terbaik dimasanya ...

Foto

Nama Pemilik

Silahkan masukan namamu!

Merk

Silahkan masukan nama merkmu!

Tanggal Beli

dd/mm/yyyy

Deskripsi

Contoh: Mobil ini adalah yang terbaik dimasanya ...

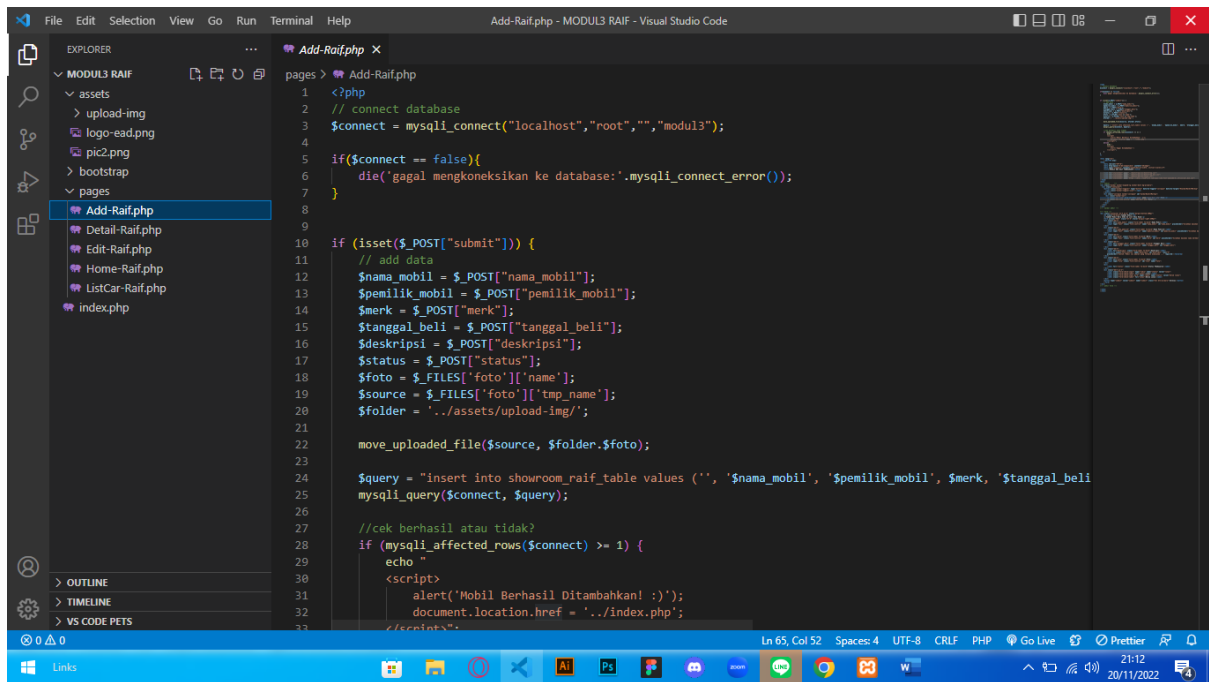
Foto

Choose File No file chosen

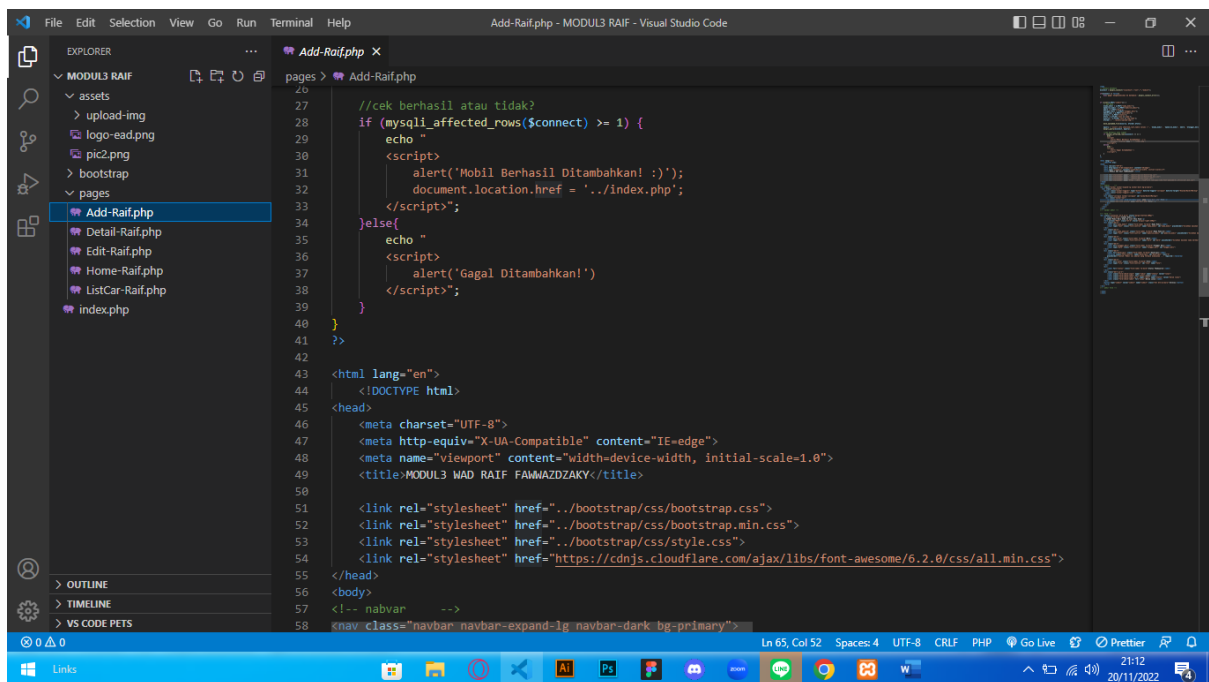
Status Pembayaran

☐ Lunas ☐ Belum Lunas

Selesai



```
1 <?php
2 // connect database
3 $connect = mysqli_connect("localhost","root","","modul3");
4
5 if($connect == false){
6     die("gagal mengkoneksikan ke database:'.mysqli_connect_error()");
7 }
8
9
10 if (isset($_POST["submit"])) {
11     // add data
12     $nama_mobil = $_POST["nama_mobil"];
13     $pemilik_mobil = $_POST["pemilik_mobil"];
14     $merk = $_POST["merk"];
15     $tanggal_beli = $_POST["tanggal_beli"];
16     $deskripsi = $_POST["deskripsi"];
17     $status = $_POST["status"];
18     $foto = $_FILES['foto']['name'];
19     $source = $_FILES['foto']['tmp_name'];
20     $folder = '../assets/upload-img/';
21
22     move_uploaded_file($source, $folder.$foto);
23
24     $query = "insert into showroom_raif_table values ('', '$nama_mobil', '$pemilik_mobil', $merk, '$tanggal_beli";
25     mysqli_query($connect, $query);
26
27     //cek berhasil atau tidak?
28     if (mysqli_affected_rows($connect) >= 1) {
29         echo "
30         <script>
31             alert('Mobil Berhasil Ditambahkan! :)');
32             document.location.href = '../index.php';
33         </script>";
34     }
```



```
34 }
35
36 }else{
37     echo "
38     <script>
39         alert('Gagal Ditambahkan!');
40     </script>";
41 }
42
43 <?>
44
45 <html lang="en">
46 <doctype html>
47 <head>
48     <meta charset="UTF-8">
49     <meta http-equiv="X-UA-Compatible" content="IE=edge">
50     <meta name="viewport" content="width=device-width, initial-scale=1.0">
51     <title>MODUL3 WAD RAIF FAMMAZDZAKY</title>
52
53     <link rel="stylesheet" href="../bootstrap/css/bootstrap.css">
54     <link rel="stylesheet" href="../bootstrap/css/bootstrap.min.css">
55     <link rel="stylesheet" href="../bootstrap/css/style.css">
56     <link rel="stylesheet" href="https://cdnjs.cloudflare.com/ajax/libs/font-awesome/6.2.0/css/all.min.css">
57 </head>
58 <body>
59 <!-- navbar -->
60 <nav class="navbar navbar-expand-lg navbar-dark bg-primary">
```

```
File Edit Selection View Go Run Terminal Help Add-Raif.php - MODUL3 RAIF - Visual Studio Code

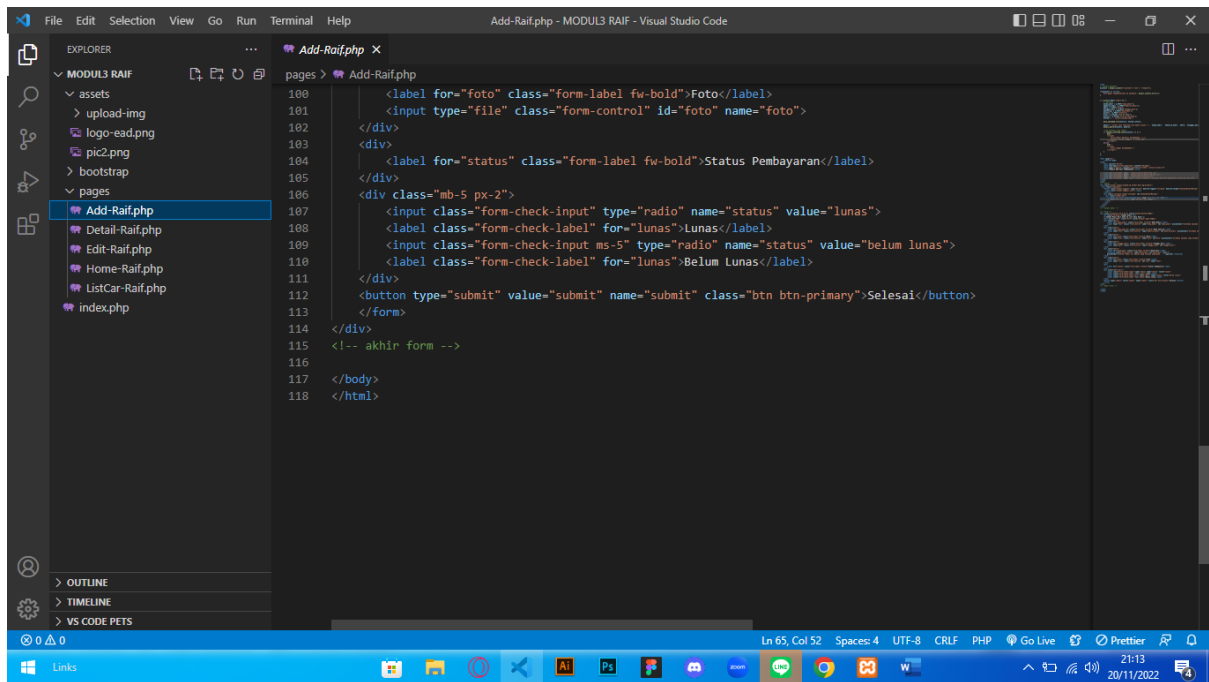
EXPLORER
MODUL3 RAIF
  assets
  upload-img
  logo-ead.png
  pic2.png
  bootstrap
  pages
    Add-Raif.php
    Detail-Raif.php
    Edit-Raif.php
    Home-Raif.php
    ListCar-Raif.php
    index.php

Add-Raif.php
58 <nav class="navbar navbar-expand-lg navbar-dark bg-primary">
59 <div class="container">
60 <button class="navbar-toggler" type="button" data-bs-toggle="collapse" data-bs-target="#navbarNavAltMarkup">
61 <span class="navbar-toggler-icon"></span>
62 </button>
63 <div class="collapse navbar-collapse" id="navbarNavAltMarkup">
64 <div class="navbar-nav">
65 <a class="nav-link" aria-current="page" href="Home-Raif.php">Home</a>
66 <a class="nav-link active" href="Add-Raif.php">MyCar</a>
67 </div>
68 </div>
69 </nav>
70 </div>
71 <!-- navbar akhir -->
72
73 <!-- form -->
74 <div class="container mt-5 px-3" style="margin-bottom:100px">
75 <h3 class="fw-bold">Tambah Mobil</h3>
76 <p>Tambah Mobil Baru Anda ke List Show Room</p>
77 <form action="POST" class="mt-5" style="margin-right:250px">
78 <div class="mb-3">
79 <label for="nama_mobil" class="form-label fw-bold">Nama Mobil</label>
80 <input type="text" class="form-control" name="nama_mobil" id="nama_mobil" placeholder="Silahkan masukan
81 </div>
82 <div class="mb-3">
83 <label for="nama_pemilik" class="form-label fw-bold">Nama Pemilik</label>
84 <input type="text" class="form-control" name="pemilik_mobil" id="pemilik_mobil" placeholder="Silahkan ma
85 </div>
86 <div class="mb-3">
87 <label for="merk" class="form-label fw-bold">Merk</label>
88 <input type="text" class="form-control" name="merk" id="merk" placeholder="Silahkan masukan nama merkmu!
89 </div>
```

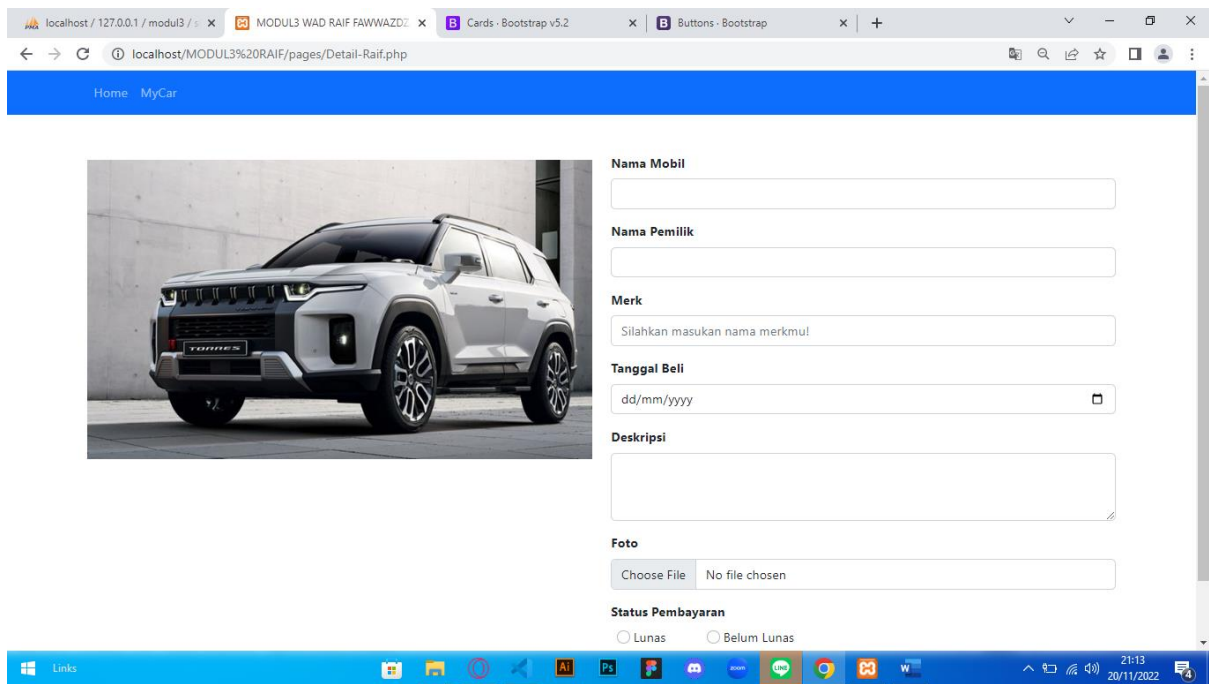
```
File Edit Selection View Go Run Terminal Help Add-Raif.php - MODUL3 RAIF - Visual Studio Code

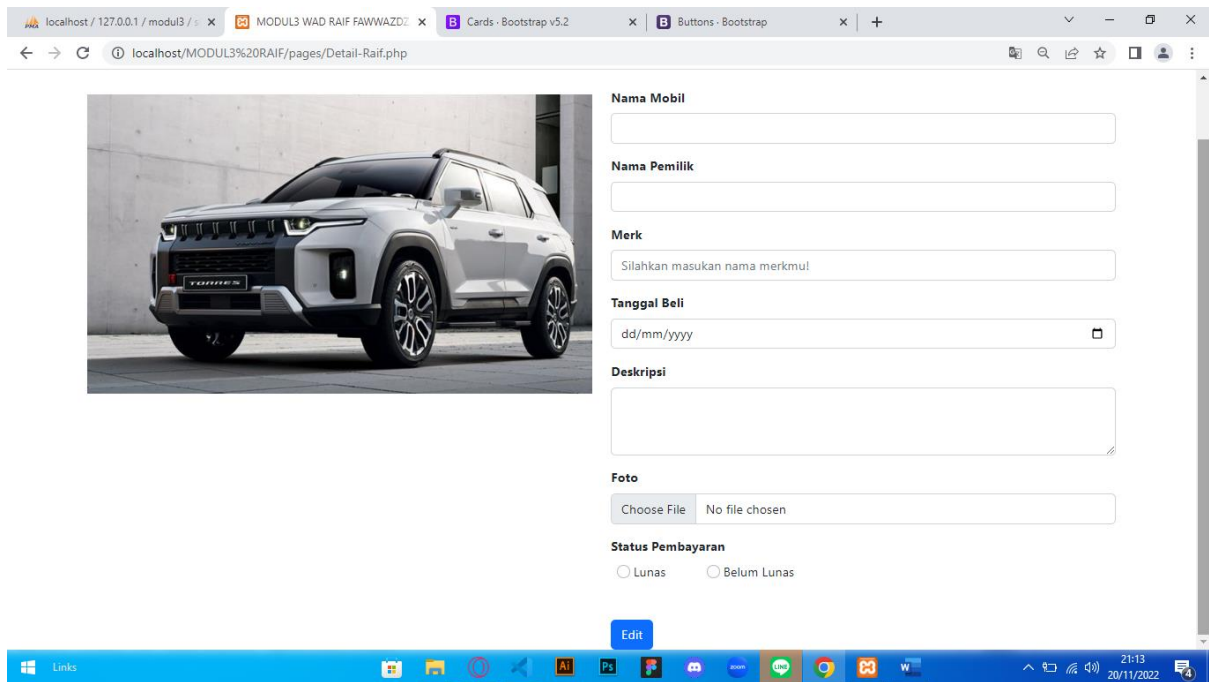
EXPLORER
MODUL3 RAIF
  assets
  upload-img
  logo-ead.png
  pic2.png
  bootstrap
  pages
    Add-Raif.php
    Detail-Raif.php
    Edit-Raif.php
    Home-Raif.php
    ListCar-Raif.php
    index.php

Add-Raif.php
81 </div>
82 <div class="mb-3">
83 <label for="nama_pemilik" class="form-label fw-bold">Nama Pemilik</label>
84 <input type="text" class="form-control" name="pemilik_mobil" id="pemilik_mobil" placeholder="Silahkan ma
85 </div>
86 <div class="mb-3">
87 <label for="merk" class="form-label fw-bold">Merk</label>
88 <input type="text" class="form-control" name="merk" id="merk" placeholder="Silahkan masukan nama merkmu!
89 </div>
90 <div class="mb-3">
91 <label for="tanggal_beli" class="form-label fw-bold">Tanggal Beli</label>
92 <input type="date" class="form-control" name="tanggal_beli" id="tanggal_beli">
93 </div>
94 <div class="mb-3">
95 <label for="deskripsi" class="form-label fw-bold">Deskripsi</label>
96 <textarea class="form-control" name="deskripsi" id="deskripsi" rows="3"
97 placeholder="Contoh: Mobil ini adalah yang terbaik dimasanya ..." required></textarea>
98 </div>
99 <div class="mb-3">
100 <label for="foto" class="form-label fw-bold">Foto</label>
101 <input type="file" class="form-control" id="foto" name="foto">
102 </div>
103 <div>
104 <label for="status" class="form-label fw-bold">Status Pembayaran</label>
105 </div>
106 <div class="mb-5 px-2">
107 <input class="form-check-input" type="radio" name="status" value="lunas">
108 <label class="form-check-label" for="lunas">Lunas</label>
109 <input class="form-check-input ms-5" type="radio" name="status" value="belum lunas">
110 <label class="form-check-label" for="lunas">Belum Lunas</label>
111 </div>
112 <button type="submit" value="submit" name="submit" class="btn btn-primary">Selesaik</button>
113 </form>
```



Detail-Raif.php





```
<!DOCTYPE html>
<html lang="en">
<head>
  <meta charset="UTF-8">
  <meta http-equiv="X-UA-Compatible" content="IE=edge">
  <meta name="viewport" content="width=device-width, initial-scale=1.0">
  <title>MODUL3 WAD RAIF FAWWAZDZAKY</title>

  <link rel="stylesheet" href="../bootstrap/css/bootstrap.css">
  <link rel="stylesheet" href="../bootstrap/css/bootstrap.min.css">
  <link rel="stylesheet" href="../bootstrap/css/style.css">
  <link rel="stylesheet" href="https://cdnjs.cloudflare.com/ajax/libs/font-awesome/6.2.0/css/all.min.css">
</head>
<body>
  <!-- navbar -->
  <nav class="navbar navbar-expand-lg navbar-dark bg-primary">
    <div class="container">
      <button class="navbar-toggler" type="button" data-bs-toggle="collapse" data-bs-target="#navbarNavAltMarkup" aria-controls="navbarNavAltMarkup" aria-expanded="false" aria-label="Toggle navigation">
        <span class="navbar-toggler-icon"></span>
      </button>
      <div class="collapse navbar-collapse" id="navbarNavAltMarkup">
        <div class="navbar-nav">
          <a class="nav-link" aria-current="page" href="Home-Raif.php">Home</a>
          <a class="nav-link" href="#">MyCar</a>
        </div>
      </div>
    </div>
  </nav>
```

```

</nav>
<!-- navbar akhir -->
<div class="container mt-5">
  <form>
    <div class="row">
      <!-- gambar -->
      <div class="col">
        <div class="d-flex align-items:center mt-2">
          
        </div>
      </div>
      <!-- akhir gambar -->
      <!-- detail -->
      <div class="col">
        <form class="mt-5" style="margin-right:250px">
          <div class="mb-3">
            <label for="nama_mobil" class="form-label fw-bold">Nama
Mobil</label>
            <input type="text" class="form-control" id="nama_mobil">
          </div>
          <div class="mb-3">
            <label for="nama_pemilik" class="form-label fw-bold">Nama
Pemilik</label>
            <input type="text" class="form-control" id="nama_pemilik">
          </div>
          <div class="mb-3">
            <label for="merk" class="form-label fw-bold">Merk</label>
            <input type="text" class="form-control" id="merk"
placeholder="Silahkan masukan nama merkmu!">
          </div>
          <div class="mb-3">
            <label for="tanggal_beli" class="form-label fw-bold">Tanggal
Beli</label>
            <input type="date" class="form-control" id="tanggal_beli">
          </div>
          <div class="mb-3">
            <label for="deskripsi" class="form-label fw-
bold">Deskripsi</label>
            <textarea class="form-control" name="deskripsi" id="deskripsi"
rows="3"></textarea>
          </div>
          <div class="mb-3">
            <label for="foto" class="form-label fw-bold">Foto</label>
            <input type="file" class="form-control" id="foto">
          </div>
          <div>
            <label for="status_pembayaran" class="form-label fw-
bold">Status Pembayaran</label>

```

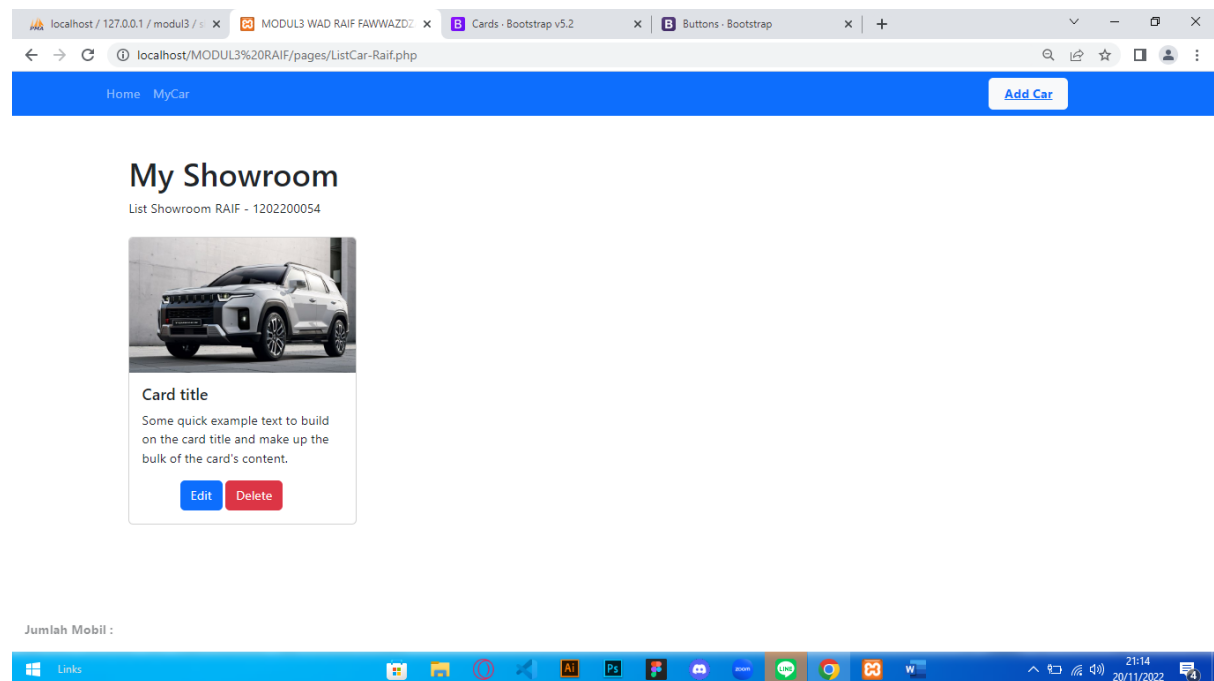


```

        </div>
        <div class="mb-5 px-2">
            <input class="form-check-input" type="radio"
name="flexRadioDefault" id="lunas">
            <label class="form-check-label" for="lunas">Lunas</label>
            <input class="form-check-input ms-5" type="radio"
name="flexRadioDefault" id="lunas">
            <label class="form-check-label" for="lunas">Belum
Lunas</label>
        </div>
        <button type="submit" class="btn btn-primary">Edit</button>
    </form>
    <!-- akhir detail -->
</div>
</div>
</div>
<!-- akhir form -->
<!-- akhir detail -->
<!-- akhir content -->

```

ListCar-Raif.php



```

<!DOCTYPE html>
<html lang="en">
<head>
    <meta charset="UTF-8">
    <meta http-equiv="X-UA-Compatible" content="IE=edge">
    <meta name="viewport" content="width=device-width, initial-scale=1.0">
    <title>MODUL3 WAD RAIF FAWWAZDZAKY</title>

    <link rel="stylesheet" href="../bootstrap/css/bootstrap.css">

```

```

<link rel="stylesheet" href="../../bootstrap/css/bootstrap.min.css">
<link rel="stylesheet" href="../../bootstrap/css/style.css">
<link rel="stylesheet" href="https://cdnjs.cloudflare.com/ajax/libs/font-awesome/6.2.0/css/all.min.css">
<body>
</head>
<!-- navbar -->
<nav class="navbar navbar-expand-lg navbar-dark bg-primary">
  <div class="container">
    <button class="navbar-toggler" type="button" data-bs-toggle="collapse" data-bs-target="#navbarNavAltMarkup" aria-controls="navbarNavAltMarkup" aria-expanded="false" aria-label="Toggle navigation">
      <span class="navbar-toggler-icon"></span>
    </button>
    <div class="collapse navbar-collapse" id="navbarNavAltMarkup">
      <div class="navbar-nav">
        <a class="nav-link" aria-current="page" href="Home-Raif.php">Home</a>
        <a class="nav-link" href="Add-Raif.php">MyCar</a>
        <button type="button" style="width: 100px; position: relative; left: 1000px;" class="btn btn-light fw-bold">
          <a href="Add-Raif.php">Add Car</a></button>
        </div>
      </div>
    </div>
  </nav>
<!-- navbar akhir -->

<div class="container mt-5 px-5">
  <h1>My Showroom</h1>
  <p>List Showroom RAIF - 1202200054</p>
  <div class="row">
    <div class="col">
      <div class="card mt-2" style="width: 18rem;">
        
        <div class="card-body">
          <h5 class="card-title">Card title</h5>
          <p class="card-text">Some quick example text to build on the card title and make up the bulk of the card's content.</p>
          <div class="container px-5">
            <a href="#" class="btn btn-primary">Edit</a>
            <a href="#" class="btn btn-danger">Delete</a>
          </div>
        </div>
      </div>
    </div>
  </div>
  <div class="container mt-5">
    <p class="fw-bold opacity-50 fixed-bottom px-3">Jumlah Mobil :</p>

```

```

</div>
</div>

</body>
</html>

```

Edit-Raif.php

localhost / 127.0.0.1 / modul3 / : x MODUL3 WAD RAIF FAWWAZDZ x Cards - Bootstrap v5.2 x Buttons - Bootstrap x +

localhost/MODUL3%20RAIF/pages/Add-Raif.php

Home MyCar

Tambah Mobil

Tambah Mobil Baru Anda ke List Show Room

Nama Mobil

Silahkan masukan nama mobilmu!

Nama Pemilik

Silahkan masukan namamu!

Merk

Silahkan masukan nama merkmu!

Tanggal Beli

dd/mm/yyyy

Deskripsi

Contoh: Mobil ini adalah yang terbaik dimasanya ...

Foto

Choose File No file chosen

Status Pembayaran

☐ Lunas ☐ Belum Lunas

Selesai

```

<?php
// connect database
$connect = mysqli_connect("localhost","root","","modul3");

```

```

if($connect == false){
    die('gagal mengkoneksikan ke database:'.mysqli_connect_error());
}

if (isset($_POST["submit"])) {
    // add data
    $nama_mobil = $_POST["nama_mobil"];
    $pemilik_mobil = $_POST["pemilik_mobil"];
    $merk = $_POST["merk"];
    $tanggal_beli = $_POST["tanggal_beli"];
    $deskripsi = $_POST["deskripsi"];
    $status = $_POST["status"];
    $foto = $_FILES['foto']['name'];
    $source = $_FILES['foto']['tmp_name'];
    $folder = '../assets/upload-img/';

    move_uploaded_file($source, $folder.$foto);

    $query = "insert into showroom_raif_table values ('', '$nama_mobil',
'$pemilik_mobil', $merk, '$tanggal_beli', '$deskripsi', '$foto', '$status')";
    mysqli_query($connect, $query);

    //cek berhasil atau tidak?
    if (mysqli_affected_rows($connect) >= 1) {
        echo "
        <script>
            alert('Mobil Berhasil Ditambahkan! :)');
            document.location.href = '../index.php';
        </script>";
    }else{
        echo "
        <script>
            alert('Gagal Ditambahkan!')
        </script>";
    }
}
?>

<html lang="en">
    <!DOCTYPE html>
<head>
    <meta charset="UTF-8">
    <meta http-equiv="X-UA-Compatible" content="IE=edge">
    <meta name="viewport" content="width=device-width, initial-scale=1.0">
    <title>MODUL3 WAD RAIF FAWWAZDZAKY</title>

    <link rel="stylesheet" href="../bootstrap/css/bootstrap.css">

```

```

<link rel="stylesheet" href="../../bootstrap/css/bootstrap.min.css">
<link rel="stylesheet" href="../../bootstrap/css/style.css">
<link rel="stylesheet" href="https://cdnjs.cloudflare.com/ajax/libs/font-awesome/6.2.0/css/all.min.css">
</head>
<body>
<!-- navbar -->
<nav class="navbar navbar-expand-lg navbar-dark bg-primary">
  <div class="container">
    <button class="navbar-toggler" type="button" data-bs-toggle="collapse"
data-bs-target="#navbarNavAltMarkup" aria-controls="navbarNavAltMarkup" aria-
expanded="false" aria-label="Toggle navigation">
      <span class="navbar-toggler-icon"></span>
    </button>
    <div class="collapse navbar-collapse" id="navbarNavAltMarkup">
      <div class="navbar-nav">
        <a class="nav-link" aria-current="page" href="Home-Raif.php">Home</a>
        <a class="nav-link active" href="Add-Raif.php">MyCar</a>
      </div>
    </div>
  </div>
</nav>
<!-- navbar akhir -->

<!-- form -->
<div class="container mt-5 px-3" style="margin-bottom:100px">
  <h3 class="fw-bold">Tambah Mobil</h3>
  <p>Tambah Mobil Baru Anda ke List Show Room</p>
  <form action="POST" class="mt-5" style="margin-right:250px">
    <div class="mb-3">
      <label for="nama_mobil" class="form-label fw-bold">Nama Mobil</label>
      <input type="text" class="form-control" name="nama_mobil"
id="nama_mobil" placeholder="Silahkan masukan nama mobilmu!">
    </div>
    <div class="mb-3">
      <label for="nama_pemilik" class="form-label fw-bold">Nama
Pemilik</label>
      <input type="text" class="form-control" name="pemilik_mobil"
id="pemilik_mobil" placeholder="Silahkan masukan namamu!">
    </div>
    <div class="mb-3">
      <label for="merk" class="form-label fw-bold">Merk</label>
      <input type="text" class="form-control" name="merk" id="merk"
placeholder="Silahkan masukan nama merkmu!">
    </div>
    <div class="mb-3">
      <label for="tanggal_beli" class="form-label fw-bold">Tanggal
Beli</label>

```

```

        <input type="date" class="form-control" name="tanggal_beli"
id="tanggal_beli">
    </div>
    <div class="mb-3">
        <label for="deskripsi" class="form-label fw-bold">Deskripsi</label>
        <textarea class="form-control" name="deskripsi" id="deskripsi"
rows="3"
        placeholder="Contoh: Mobil ini adalah yang terbaik dimasnya ..."
required></textarea>
    </div>
    <div class="mb-3">
        <label for="foto" class="form-label fw-bold">Foto</label>
        <input type="file" class="form-control" id="foto" name="foto">
    </div>
    <div>
        <label for="status" class="form-label fw-bold">Status
Pembayaran</label>
    </div>
    <div class="mb-5 px-2">
        <input class="form-check-input" type="radio" name="status"
value="lunas">
        <label class="form-check-label" for="lunas">Lunas</label>
        <input class="form-check-input ms-5" type="radio" name="status"
value="belum lunas">
        <label class="form-check-label" for="lunas">Belum Lunas</label>
    </div>
    <button type="submit" value="submit" name="submit" class="btn btn-
primary">Selesai</button>
    </form>
</div>
<!-- akhir form -->

</body>
</html>

```