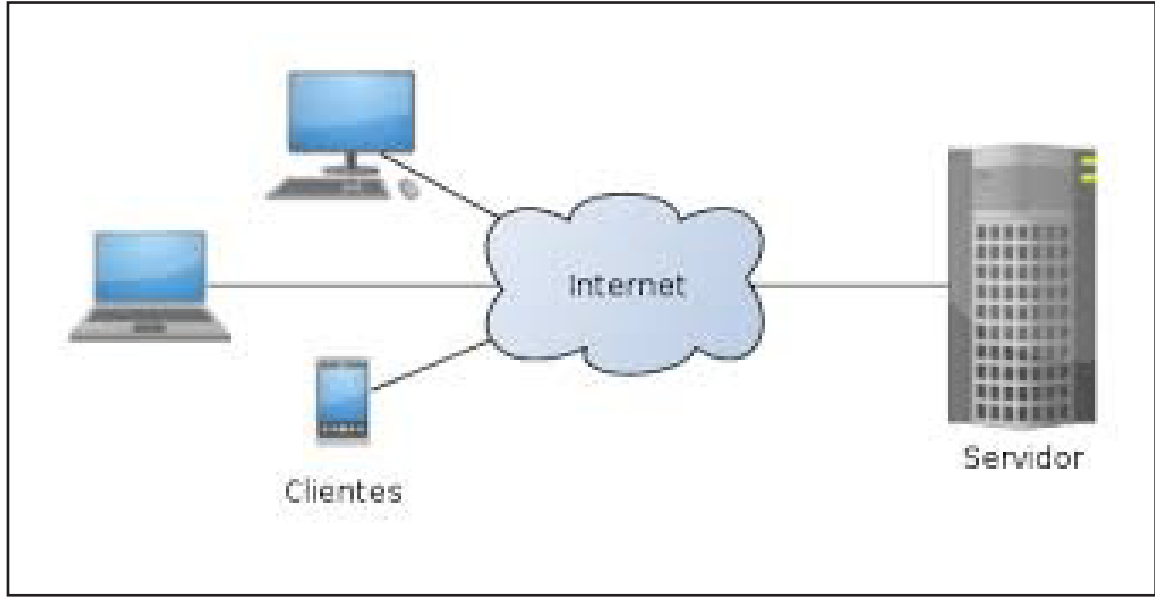
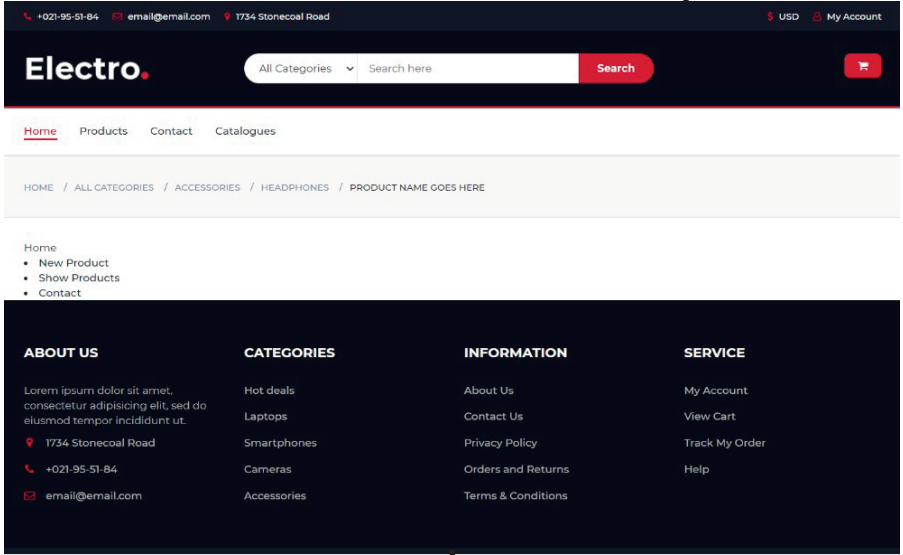


Servidor



1. Solicitud



2. Se direcciona la petición al controlador

Ruta

/index	/cart/buy
/contact	/checkout/client
/product/show/{sort}	/checkout/shipping
/product/showDetails/{id}	/checkout/order
/product/save	/checkout/order
/product/create	/catalogue/showCatalogues
/product/delete	/catalogue/{Catalogue_id}/c
/product/add-to-cart	/createProduct
/cart/remove	/catalogue/showDetails/{id}
/cart/carts	/catalogue/create

Controlador

Cart	Home
Catalogue	Order
Client	Product
Comment	Shipping
Controller	

4. Se invoca la vista correspondiente

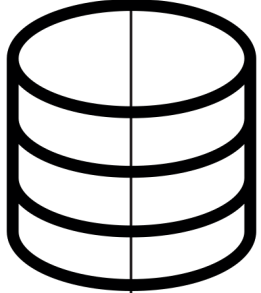
Vista

Cart
Catalogue
Category
Checkout
Contact
Index
Product
Welcome

5. Se arma y muestra la vista

Base de datos

Carts
Catalogues
Clients
Comments
File_jobs
Items
Migration
Order
Password_resets
Products
Shippings
Users



3. Se busca la data

Modelo

Cart
Catalogue
Client
Comment
Item
Order
Product
Shipping