



Credit Card Transaction Report

Q4 Q3 Q2 Q1

week_start_date

All

F M

Gold Silver Blue Platinum

Low Med High

Revenue

57M

Total Interest

8M

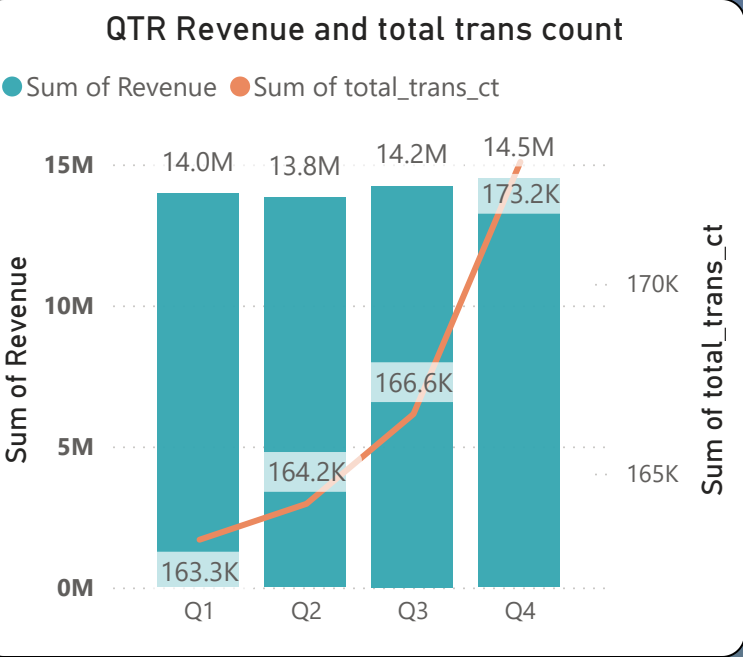
Amount

46M

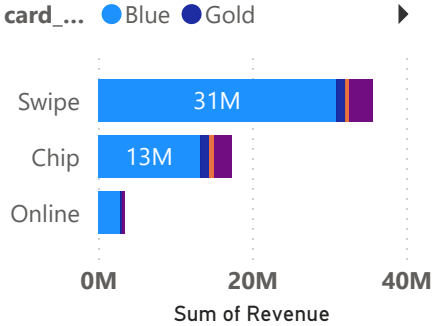
Count

667K

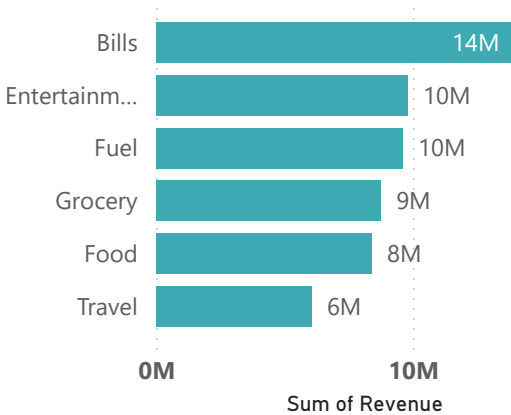
card_category	Sum of Revenue	Sum of total_trans_amt	Sum of interest_earned
Blue	47188612	37840749	6614173
Gold	2533682	2091362	384755
Platinum	1135608	953314	161629
Silver	5659109	4647596	821923
Total	56517011	45533021	7982480



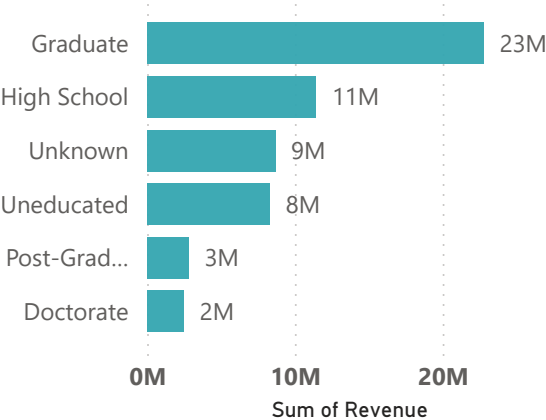
Revenue by Expenditure type



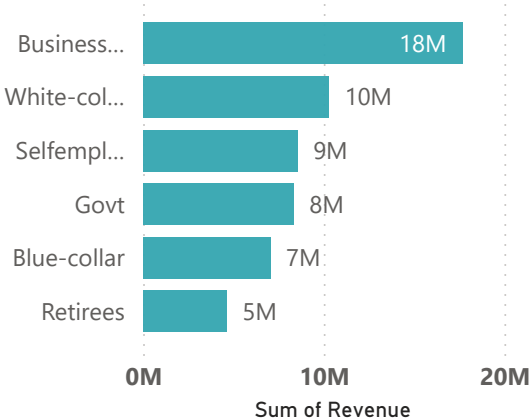
Revenue by Expenditure type



Revenue by Expenditure type



Revenue by Expenditure type



Revenue by Card category

